

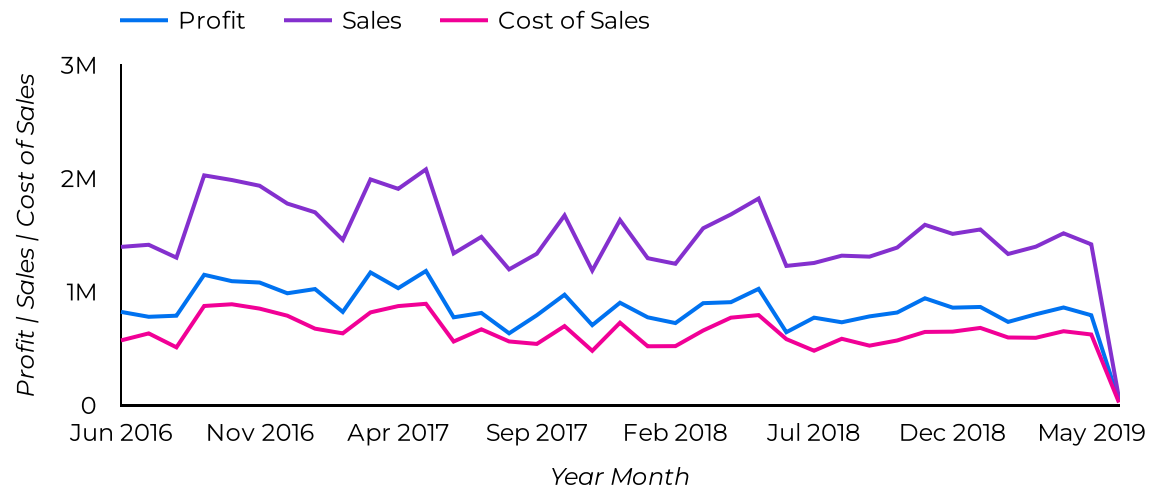
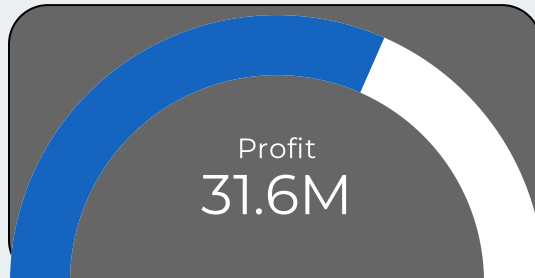
Product Category ▾

Select date range ▾

Sales Dashboard

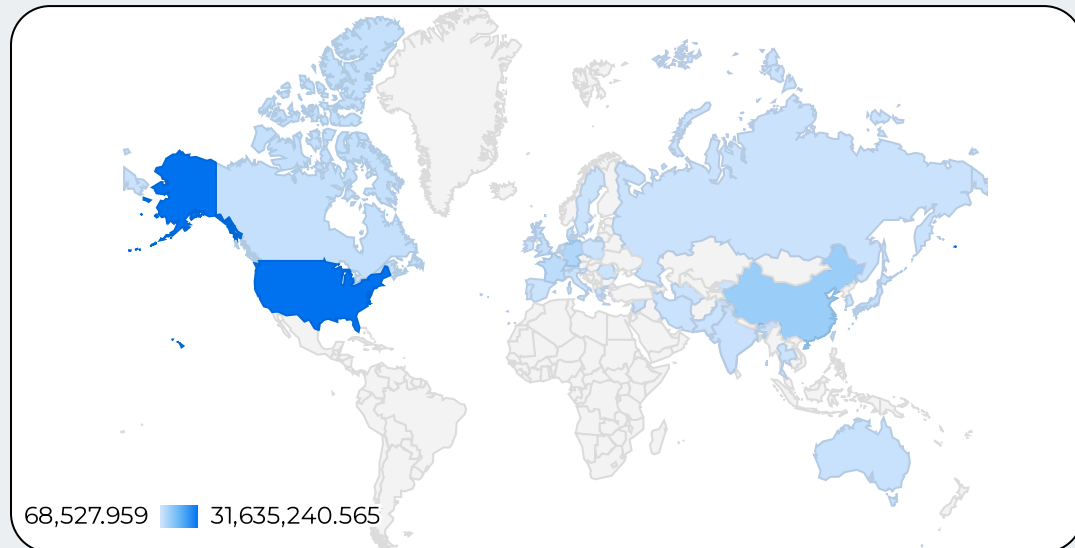
Country ▾

Channel ▾

Sales
55.4MProfit
31.6MCost of Sales
23.8MOrder Qty
251.1KOrder Qty
251.1K

	Product Category	Sales ▾	Profit
1.	Computers	<div></div>	<div></div>
2.	Cameras and camcorders	<div></div>	<div></div>
3.	TV and Video	<div></div>	<div></div>
4.	Cell phones	<div></div>	<div></div>
5.	Music, Movies and Audio Books	<div></div>	<div></div>
6.	Audio	<div></div>	<div></div>
Grand total		55,391,759.79	31,587,437.29

1 - 6 / 6 < >



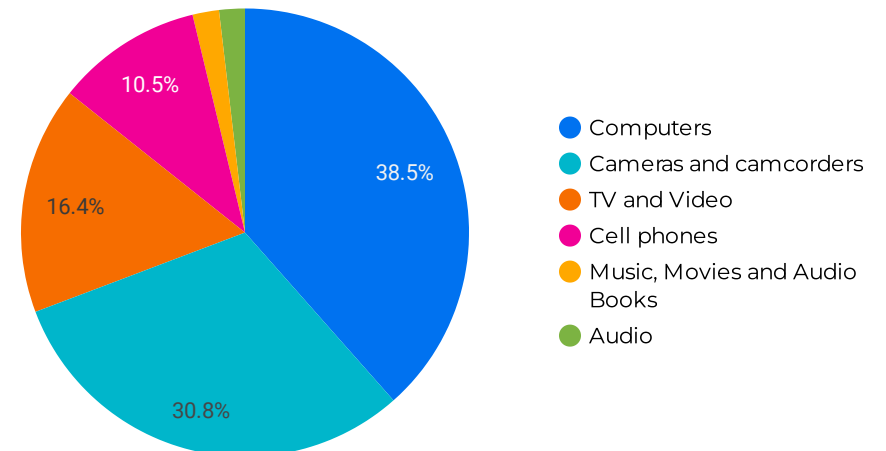
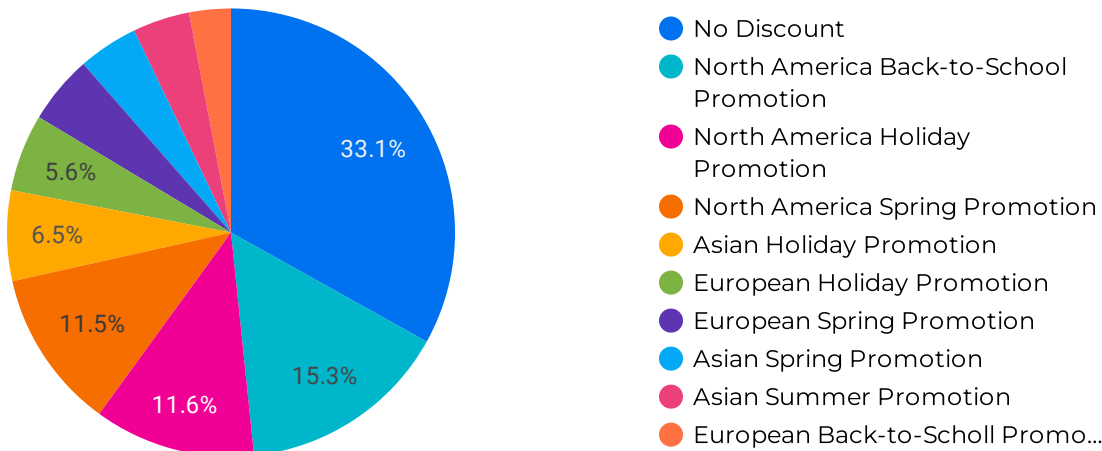
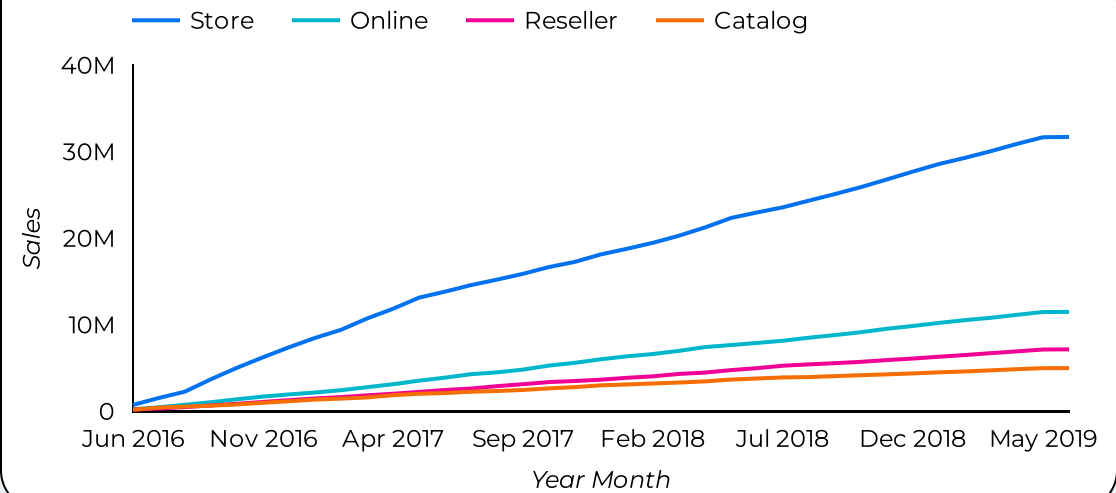
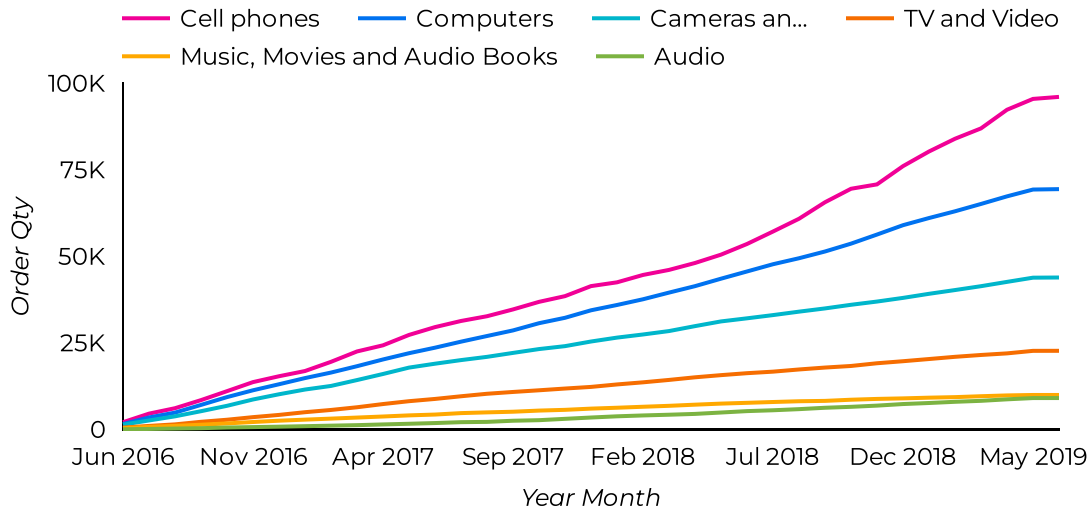
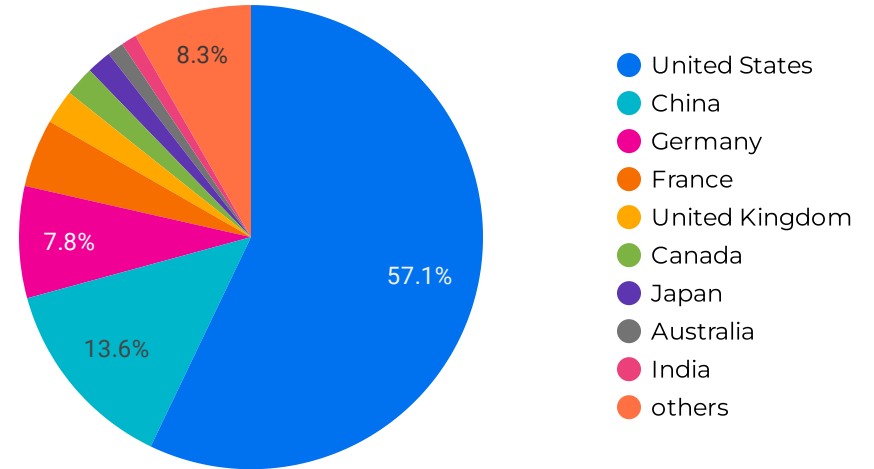
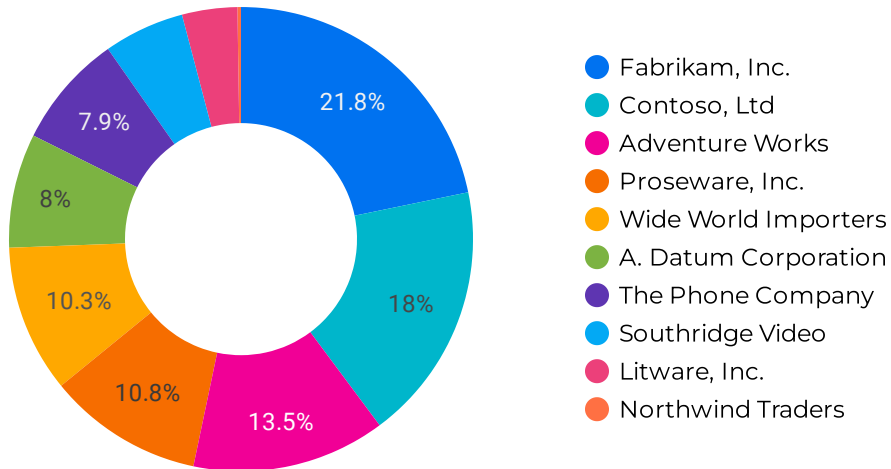
	Country	Sales ▾	Profit	Order Qty
1.	United Stat...	<div></div>	<div></div>	<div></div>
2.	China	<div></div>	<div></div>	<div></div>
3.	Germany	<div></div>	<div></div>	<div></div>
4.	France	<div></div>	<div></div>	<div></div>
5.	United Kin...	<div></div>	<div></div>	<div></div>
Grand total		55,391,759.79	31,587,437.29	251,126

1 - 5 / 34 < >

	Channel	Sales ▾	Profit	Order Qty
1.	Store	<div></div>	<div></div>	<div></div>
2.	Online	<div></div>	<div></div>	<div></div>
3.	Reseller	<div></div>	<div></div>	<div></div>
4.	Catalog	<div></div>	<div></div>	<div></div>
Grand total		55,391,759.79	31,587,437.29	251,126

1 - 4 / 4 < >

Sales Report



Product Category / Sales							
Order Date (...)	Computers	Cameras and camco...	TV and Video	Cell phones	Music, Movies and A...	Audio	Grand t...
Q2, 2019	1,161,915.71	861,728.56	566,924.36	291,678.84	31,353.59	87,558.02	3,001,159.08
Q1, 2019	1,870,293.35	1,182,577.15	654,639.3	435,597.34	49,347.5	94,859.52	4,287,314.15
Q4, 2018	2,046,673.09	1,033,681.17	743,124.53	482,445.78	72,637.28	119,536.88	4,498,098.73
Q3, 2018	1,618,275.88	965,897.42	690,135.27	464,496.17	49,579.95	100,879.78	3,889,264.46
Q2, 2018	1,885,687.5	1,410,551.21	811,296.86	440,548.92	78,782.37	112,620.24	4,739,487.11
Q1, 2018	1,501,581.81	1,129,311.14	958,366.06	320,291.17	92,945.15	107,578.28	4,110,073.6
Q4, 2017	1,920,215.95	1,331,883.53	591,212.77	440,797.49	97,942.27	118,577.59	4,500,629.6
Q3, 2017	1,523,860.75	1,165,588.44	770,115.91	413,263.97	94,700.82	56,686.09	4,024,215.99
Q2, 2017	1,749,225.48	1,923,128.36	926,108.37	557,234.3	102,566.29	74,171.47	5,332,434.26
Q1, 2017	1,687,787.33	1,836,947.47	825,504.02	636,708.56	107,476.75	61,949.72	5,156,373.85
Q4, 2016	1,988,691	2,156,389.73	760,487.82	629,012.57	123,197.82	47,717.29	5,705,496.22
Q3, 2016	1,857,645.33	1,529,273.44	624,362.8	572,426.99	124,609.18	40,742.09	4,749,059.82
Q2, 2016	495,117.98	521,974.08	185,561.41	156,653.7	32,341.4	6,504.36	1,398,152.92
Grand total	21,306,971.17	17,048,931.69	9,107,839.47	5,841,155.77	1,057,480.36	1,029,381.32	55,391,759.79

Promotion Name		Sales ▾	Profit	Order Qty
1.	No Discount	<div></div>	<div></div>	<div></div>
2.	North America Back-to-School Promot...	<div></div>	<div></div>	<div></div>
3.	North America Holiday Promotion	<div></div>	<div></div>	<div></div>
4.	North America Spring Promotion	<div></div>	<div></div>	<div></div>
5.	Asian Holiday Promotion	<div></div>	<div></div>	<div></div>
6.	European Holiday Promotion	<div></div>	<div></div>	<div></div>
7.	European Spring Promotion	<div></div>	<div></div>	<div></div>
8.	Asian Spring Promotion	<div></div>	<div></div>	<div></div>
9.	Asian Summer Promotion	<div></div>	<div></div>	<div></div>
10.	European Back-to-Scholl Promotion	<div></div>	<div></div>	<div></div>
Grand total		55,391,759.79	31,587,437.29	251,126
		1 - 10 / 10 < >		

Manufactu...		Sales ▾	Profit	Order Qty
1.	Fabrikam, I...	<div></div>	<div></div>	<div></div>
2.	Contoso, Ltd	<div></div>	<div></div>	<div></div>
3.	Adventure ...	<div></div>	<div></div>	<div></div>
4.	Proseware, I...	<div></div>	<div></div>	<div></div>
5.	Wide World ...	<div></div>	<div></div>	<div></div>
6.	A. Datum C...	<div></div>	<div></div>	<div></div>
7.	The Phone ...	<div></div>	<div></div>	<div></div>
8.	Southridge ...	<div></div>	<div></div>	<div></div>
9.	Litware, Inc.	<div></div>	<div></div>	<div></div>
10.	Northwind ...	<div></div>	<div></div>	<div></div>
Grand total		55,391,759.79	31,587,437.29	251,126
		1 - 10 / 10 < >		