

# ROAD ACCIDENT ANALYSIS

Road Surface

All

Weather Conditions

All

Total CY Casualties

195.7K

-11.9%

Total CY Accidents

144.4K

-11.7%

CY Fatal Casualties

2.9K

-33.3%

CY Serious Casualties

27.0K

-16.2%

CY Slight Casualties

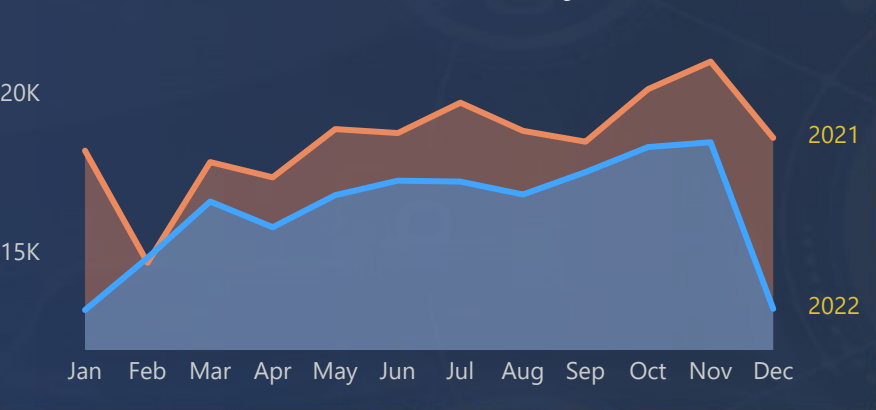
165.8K

-10.6%

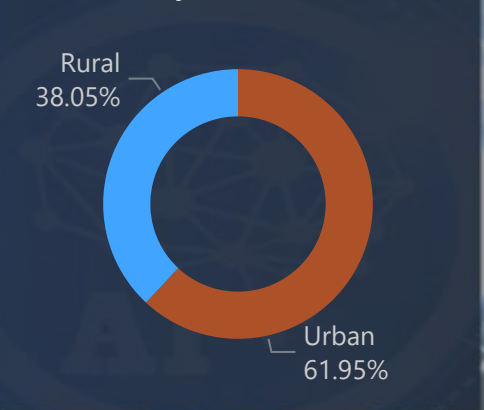
## Casualties by Vehicle Type



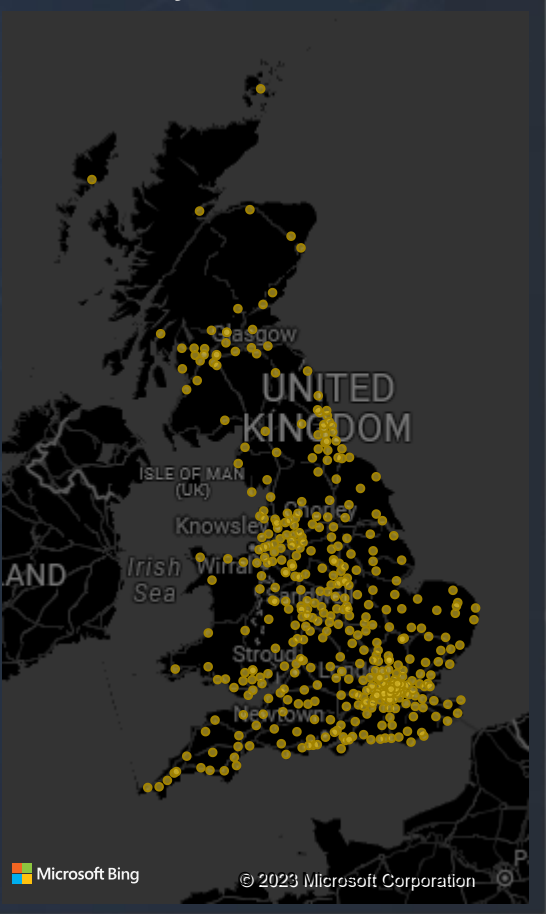
## CY Casualties vs PY Casualties Monthly Trend



## Casualties by Urban/Rural



## Casualties by Location



## Casualties by Road Type



## Casualties by Light Condition

