

HR ANALYTICS DASHBOARD

Human Resources

Research &
Development

Sales

Attrition By Gender

Male

Female

150

87

Emp. Count

1470

Attrition

237

Attrition Rate

16.12%

Avg. Age

37

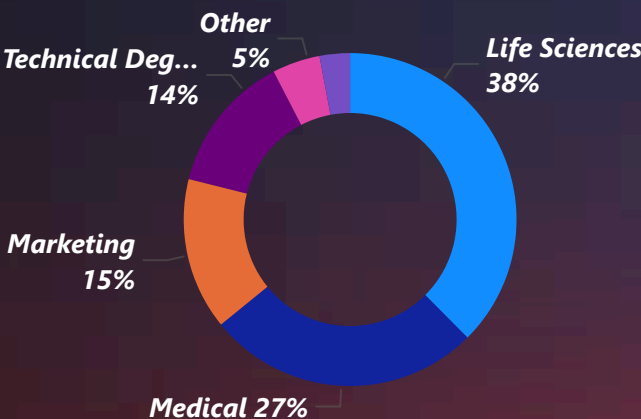
Avg. Salary

6.5K

Avg. Years

7.0

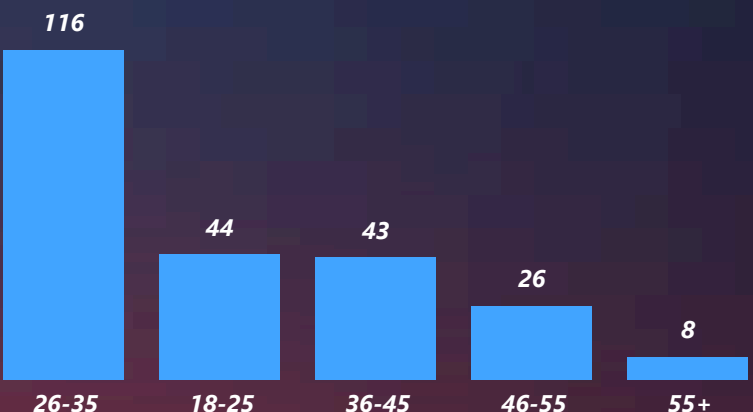
Attrition by Education



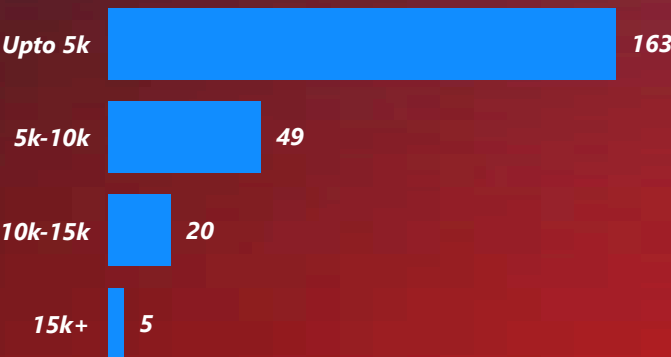
Job Satisfaction Rate

JobRole	1	2	3	4	Total
Healthcare Representative	2	2	1	4	9
Human Resources	5	2	3	2	12
Laboratory Technician	20	8	21	13	62
Manager	1	2	1	1	5
Manufacturing Director	2	2	4	2	10
Research Director	0	1	1	0	2
Research Scientist	13	10	15	9	47
Sales Executive	16	9	18	14	57
Sales Representative	7	10	9	7	33
Total	66	46	73	52	237

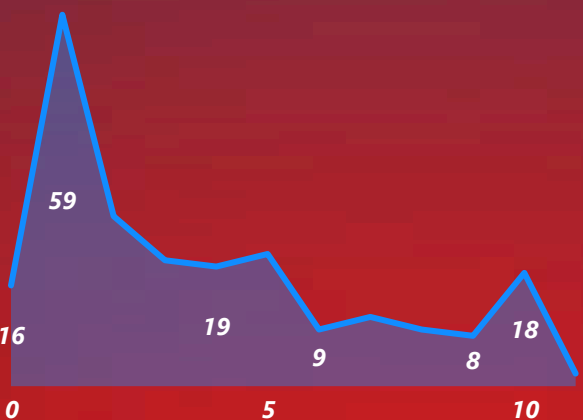
Attrition by Age



Attrition by Salary Slab



Attrition by Years At Company



Attrition by Job Roles

