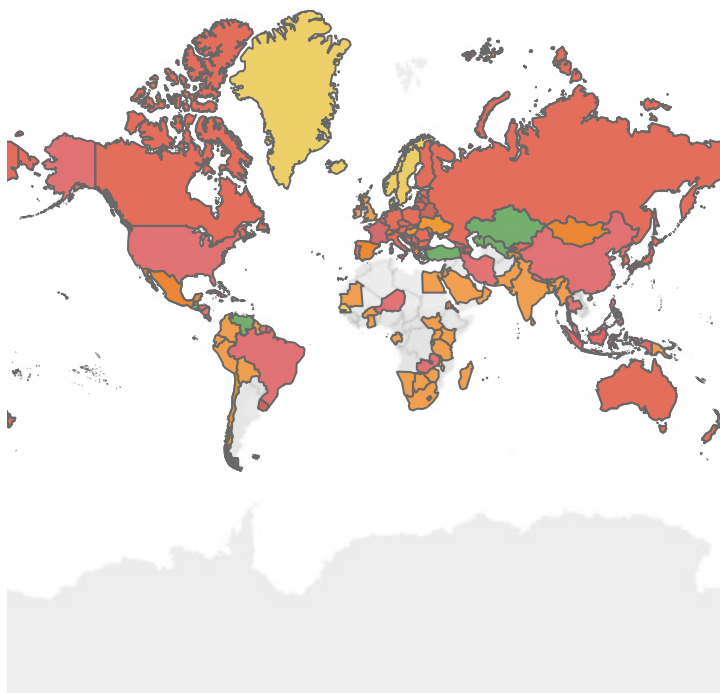


# Record types of countries

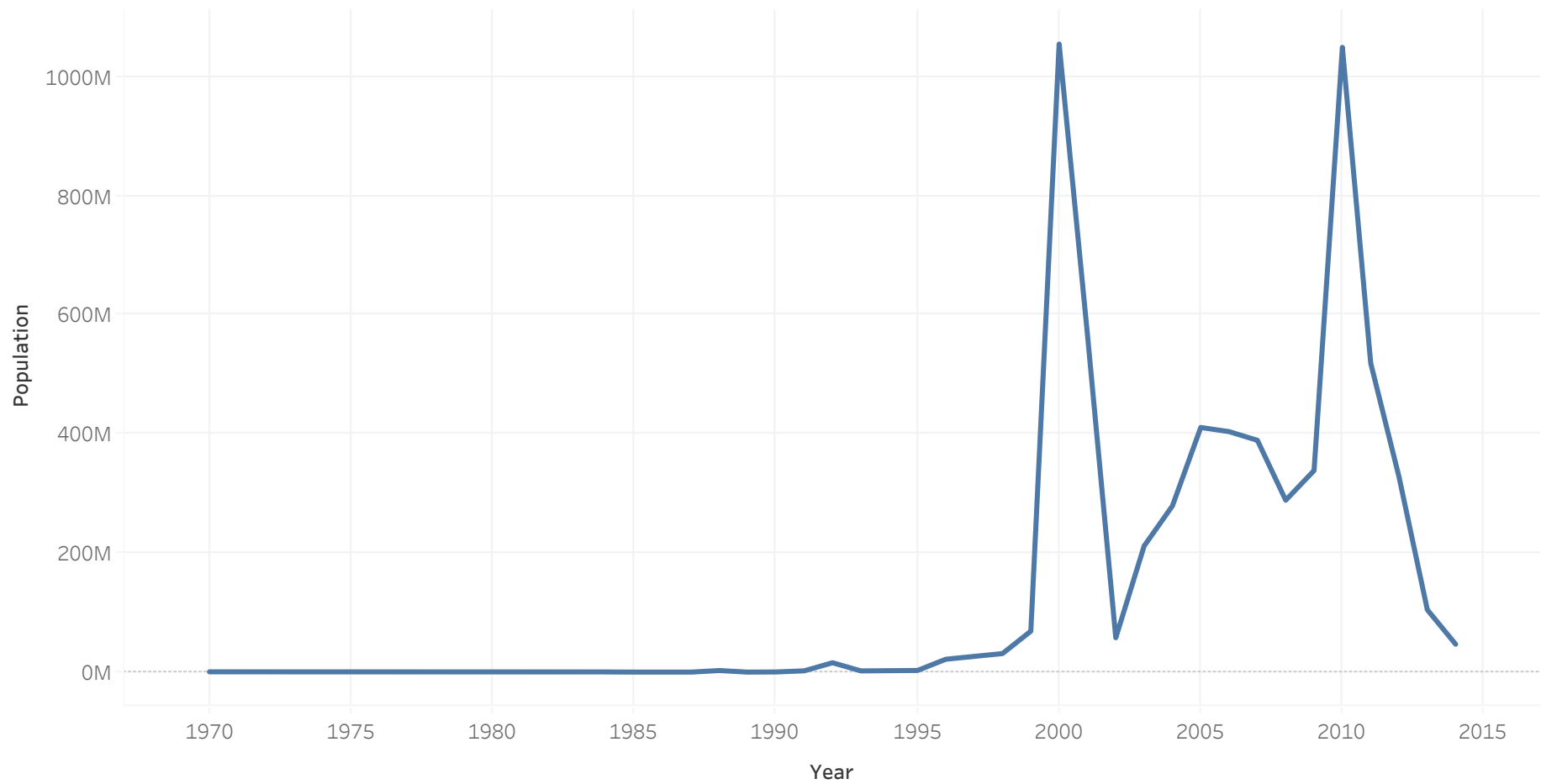


- Record Type**
- Null
  - Census - de facto - complete tabulation
  - Census - de jure - complete tabulation
  - Census - de jure - sample tabulation
  - Estimate - de facto
  - Estimate - de jure
  - Record type not defined/applicable
  - Sample survey - de facto
  - Sample survey - de jure

© 2023 Mapbox © OpenStreetMap

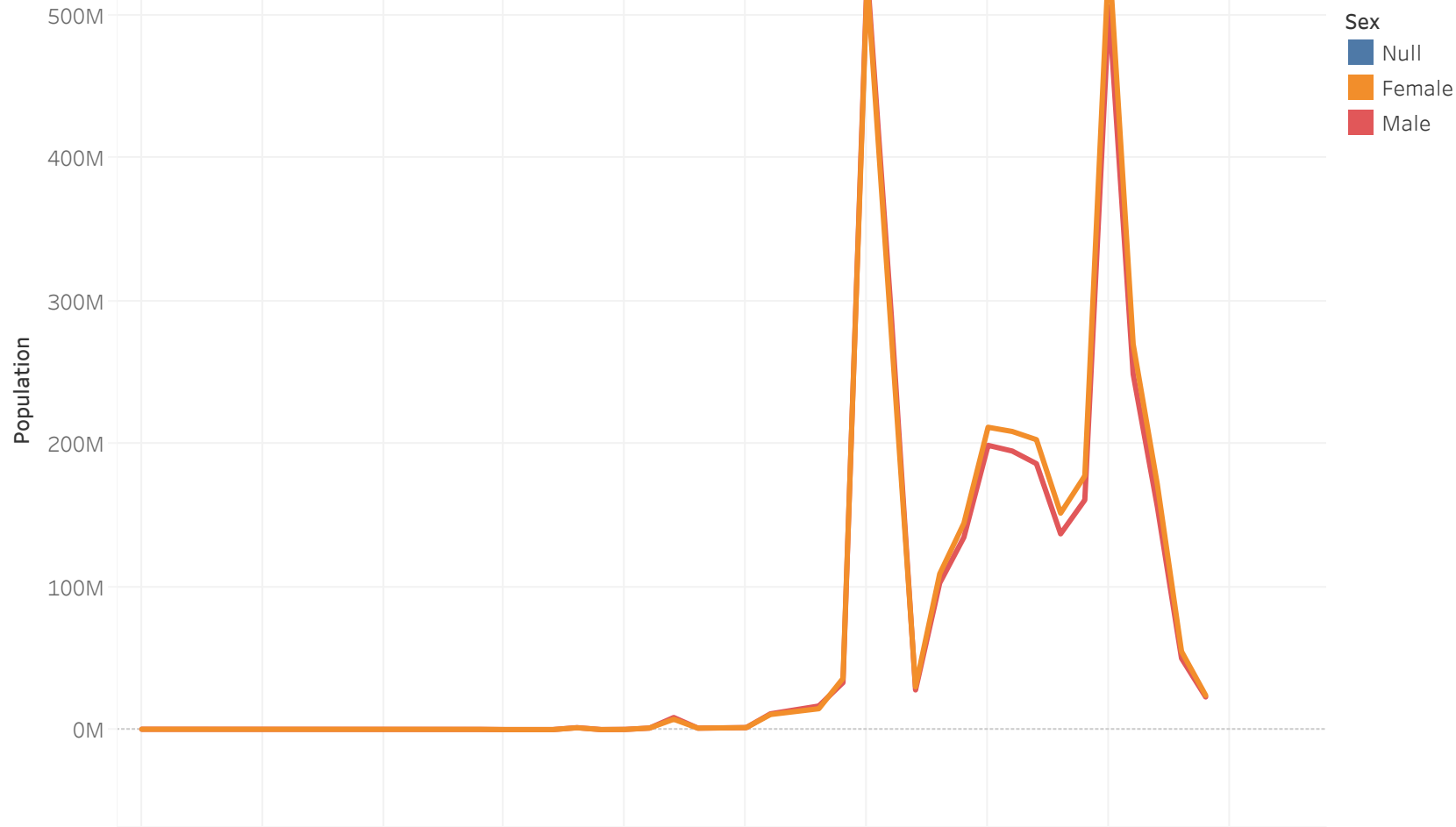
Map based on Longitude (generated) and Latitude (generated). Color shows details about Record Type. Details are shown for Country or Area.

population trends over the years



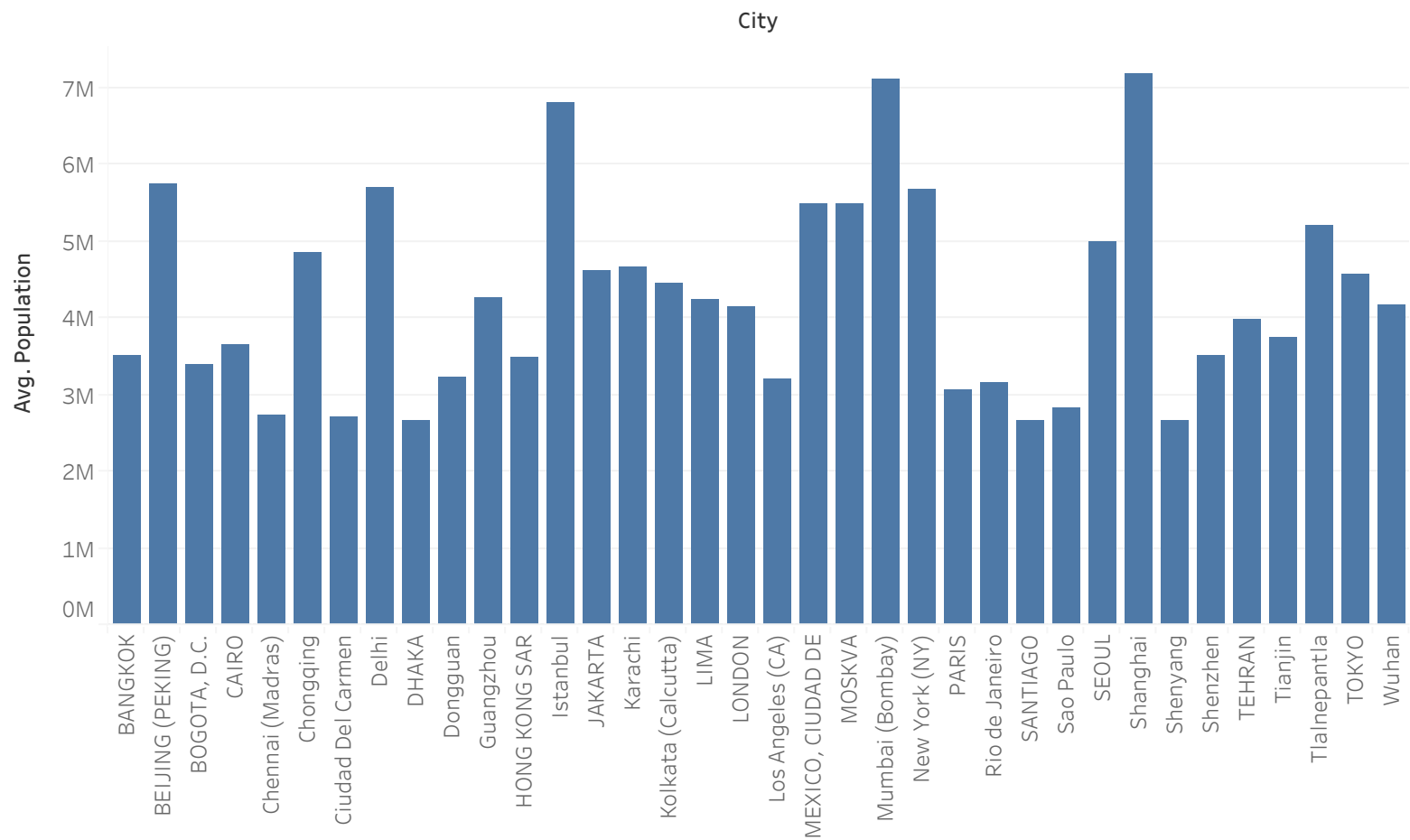
The trend of sum of Population for Year.

population trends over the years by sex



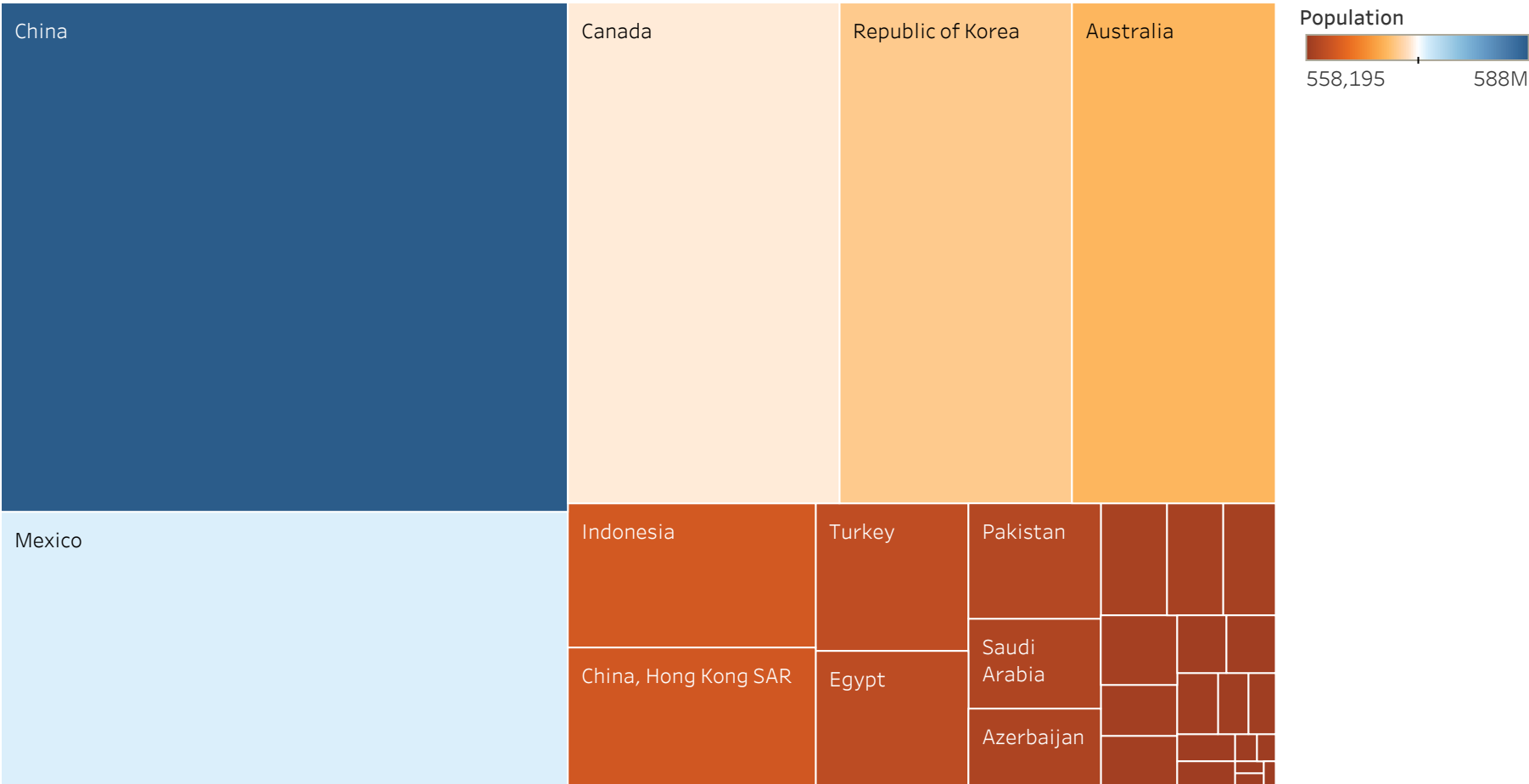
The trend of sum of Population for Year. Color shows details about Sex.

cities with highest average populations



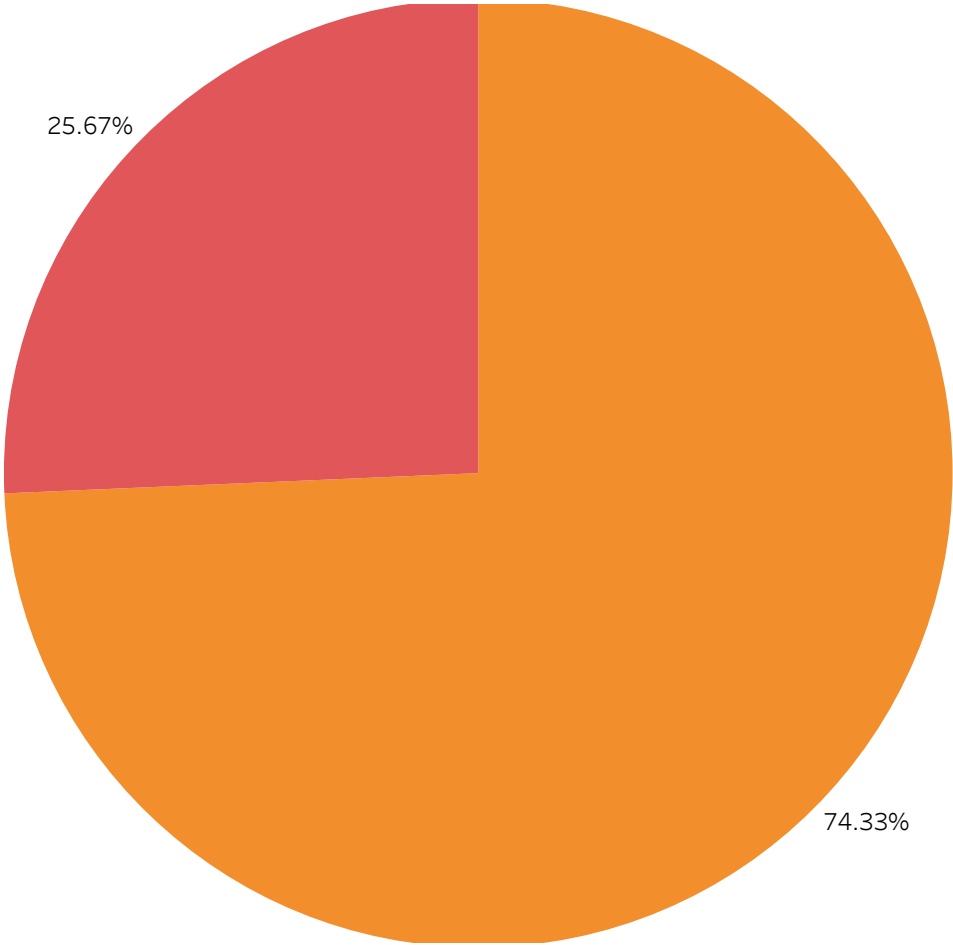
Average of Population for each City. The view is filtered on City, which has multiple members selected.

countries by highest avg population from 2000-2014



Country or Area. Color shows sum of Population. Size shows sum of Population. The marks are labeled by Country or Area. The view is filtered on Country or Area, which has multiple members selected.

population by city type



Population  
6,199,282,491

- City type
- Null
  - City proper
  - Urban agglomeration

City type (color) and sum of Population (size).

## population of cities by year

City	Country or Area									
	Brazil	China	Egypt	India	Indonesia	Japan	Pakistan	Republic of ..	United King..	United Stat..
6th of October ..			154,093							
Abaeteluba	163,802									
Abbotabad							106,101			
Aberdeen									212,125	
Aberdeenshire									226,871	
Abiko						654,213				
Abilene (TX)										232,993
Abo Keber			103,175							
Abohar				124,339						
Açailândia	156,474									
Achalpur				107,316						
Acheng		638,894								
Adilabad				238,932						
Adityapur				119,233						
Adoni				319,763						
Agartala				189,998						
Ageo						1,093,308				
Agra				2,606,473						
Aguas Lindas d..	318,276									
Ahmedabad				8,045,098						
Ahmednagar				655,164						
Aizawl				228,280						
Aizuwakamatsu						599,503				
Ajmer				976,095						
Akashi						1,459,302				
Akeshu		561,822								
Akhmim			101,509							
Akishima						548,294				

Sum of Population broken down by Country or Area vs. City. The data is filtered on Year, which ranges from 1996 to 2014. The view is filtered on Country or Area, which keeps 10 members.

## population of cities by year

City	Country or Area									
	Brazil	China	Egypt	India	Indonesia	Japan	Pakistan	Republic of ..	United King..	United Stat..
Akita						1,610,514				
Akola				400,520						
Akron (OH)										986,399
Al Orizah			100,482							
Alagoinhas	246,366									
Alandur				146,287						
Alappuzha				459,704						
Albuquerque (..										1,592,650
Aldershot									243,344	
Aletai		178,510								
Alexandria			7,369,658							
Alexandria (VA)										268,249
Aligarh				669,087						
Alipurduar				114,035						
Allahabad				2,017,622						
Allentown (PA)										801,072
Almirante Tam..	197,784									
Alvorada	371,248									
Alwar				526,796						
Amagasaki						2,307,914				
Amarillo (TX)										543,634
Ambala				307,595						
Ambala Sadar				106,568						
Ambarnath				203,804						
Ambattur				310,967						
Ambon					535,472					
Americana	419,308									
Amravati				549,510						

Sum of Population broken down by Country or Area vs. City. The data is filtered on Year, which ranges from 1996 to 2014. The view is filtered on Country or Area, which keeps 10 members.



## population of cities by year

City	Country or Area									
	Brazil	China	Egypt	India	Indonesia	Japan	Pakistan	Republic of ..	United King..	United Stat..
Amritsar				1,970,779						
Amroha				165,129						
Anaheim (CA)										664,279
Anand				349,171						
Ananindeua	941,638									
Anantapur				461,951						
Anápolis	653,919									
Anchorage (AK)										552,109
Anda		473,091								
Andong								182,098		
Angra dos Reis	228,563									
Anguo		378,830								
Angus									108,400	
Anjo						838,150				
Ankang		843,426								
Anklesvar				112,643						
Anlu		611,990								
Ann Arbor (MI)										511,862
Anning		295,173								
Anqing		582,751								
Anqiu		1,096,782								
Anshan		1,556,285								
Anshun		767,307								
Antioch (CA)										102,372
Anyang		768,992								
Aomori						1,500,179				
Aparecida de G..	612,489									
Apucarana	222,991									

Sum of Population broken down by Country or Area vs. City. The data is filtered on Year, which ranges from 1996 to 2014. The view is filtered on Country or Area, which keeps 10 members.

## population of cities by year

City	Country or Area									
	Brazil	China	Egypt	India	Indonesia	Japan	Pakistan	Republic of ..	United King..	United Stat..
Aracaju	1,142,298									
Araçatuba	356,154									
Araguaina	285,850									
Araguario	203,335									
Arapiraca	362,962									
Arapongas	203,702									
Araraquara	345,809									
Araras	224,888									
Araruama	183,358									
Araucária	219,688									
Arcot				126,671						
Arlington (TX)										698,407
Arlington (VA)										397,080
Arrah				203,380						
Arvada (CO)										208,586
Asahikawa						1,785,680				
Asaka						625,296				
Asan								180,763		
Asansol				1,542,808						
Ashikaga						799,422				
Ashoknagar Ka..				111,607						
Assyût			732,969							
Aswan			485,554							
Athens (GA)										323,423
Atibaia	230,458									
Atlanta (GA)										4,336,317
Atsugi						1,107,300				
Atushi		200,345								

Sum of Population broken down by Country or Area vs. City. The data is filtered on Year, which ranges from 1996 to 2014. The view is filtered on Country or Area, which keeps 10 members.

## population of cities by year

City	Country or Area									
	Brazil	China	Egypt	India	Indonesia	Japan	Pakistan	Republic of ..	United King..	United Stat..
Augusta (GA)										731,249
Aurangabad				1,765,794						
Aurora (CO)										601,471
Aurora (IL)										340,889
Austin (TX)										2,348,872
Avadi				229,403						
Bacabal	155,720									
Bagé	195,530									
Bahadurgarh				251,771						
Baharampur				330,465						
Bahawalnagar							111,313			
Bahawalpur							408,395			
Bahraich				168,323						
Baicheng		484,979								
Baidyabati				108,229						
Baise		340,483								
Baishan		335,400								
Baiyin		460,982								
Bakersfield (CA)										990,665
Baleshwar				262,512						
Balikpapan					998,131					
Ballia				101,465						
Bally				260,906						
Balneário Cam..	216,178									
Baltimore (MD)										3,348,469
Balurghat				279,058						
Banda				274,275						
Banda Aceh					223,446					

Sum of Population broken down by Country or Area vs. City. The data is filtered on Year, which ranges from 1996 to 2014. The view is filtered on Country or Area, which keeps 10 members.

## population of cities by year

City	Country or Area									
	Brazil	China	Egypt	India	Indonesia	Japan	Pakistan	Republic of ..	United King..	United Stat..
Bandar Lampu..					1,671,858					
Bandjarmasin					1,201,894					
Bandung					4,683,443					
Bangalore				10,002,772						
Bangaon				102,163						
Banha			293,593							
Bankura				128,781						
Bansberia				104,412						
Baoding		902,496								
Baoji		600,377								
Baoshan		846,865								
Baotou		1,671,181								
Baranagar				250,768						
Barasat				231,521						
Barbacena	222,775									
Barddhaman				285,602						
Bareilly				1,466,748						
Baripada				100,651						
Barra Mansa	347,355									
Barrackpur				144,391						
Barreiras	247,482									
Barretos	216,992									
Barshi				104,785						
Barueri	353,475									
Basildon/North..									101,492	
Basirhat				113,159						
Basti				107,601						
Batala				273,549						

Sum of Population broken down by Country or Area vs. City. The data is filtered on Year, which ranges from 1996 to 2014. The view is filtered on Country or Area, which keeps 10 members.

## population of cities by year

City	Country or Area									
	Brazil	China	Egypt	India	Indonesia	Japan	Pakistan	Republic of ..	United King..	United Stat..
Batam					1,531,512					
Bathinda				217,256						
Baton Rouge (L..										936,330
Bauru	675,280									
Bazhong		1,185,862								
Bazhou		557,901								
Beaumont (TX)										371,466
Beawar				249,740						
Bedford/Kemp..									101,928	
Begusarai				107,623						
Bei'an		442,474								
Beihai		558,635								
BEIJING (PEKI..		11,509,595								
Beiliu		1,049,035								
Beining		527,217								
Beipiao		573,836								
Belém	1,524,949									
Belfast									276,459	
Belford Roxo	938,664									
Belgaum				906,133						
Bellary				316,766						
Bellevue (WA)										231,932
Belo Horizonte	3,808,394									
Bengbu		809,399								
Bengkulu					561,312					
Beni-Suef			364,782							
Bento Gonçalves	195,935									
Benxi		980,069								

Sum of Population broken down by Country or Area vs. City. The data is filtered on Year, which ranges from 1996 to 2014. The view is filtered on Country or Area, which keeps 10 members.

## population of cities by year

City	Country or Area									
	Brazil	China	Egypt	India	Indonesia	Japan	Pakistan	Republic of ..	United King..	United Stat..
Beppu						632,475				
Berkeley (CA)										215,323
Betim	750,662									
Bettiah				116,670						
Bhadravati				160,662						
Bhadreswar				106,071						
Bhagalpur				690,900						
Bhalswa Jahan..				152,339						
Bharatpur				409,822						
Bharuch				324,504						
Bhatpara				442,385						
Bhavani				104,646						
Bhavnagar				1,028,793						
Bheemavaram				279,473						
Bhilai Nagar				556,366						
Bhilwara				280,128						
Bhind				153,752						
Bhiwandi				1,220,168						
Bhiwani				169,531						
Bhopal				2,895,770						
Bhubaneswar				1,306,252						
Bhuj				136,429						
Bhusawal				359,936						
Bid				138,196						
Bidar				347,134						
Bidhan Nagar				164,221						
Bihar				232,071						
Bijapur				482,066						

Sum of Population broken down by Country or Area vs. City. The data is filtered on Year, which ranges from 1996 to 2014. The view is filtered on Country or Area, which keeps 10 members.

## population of cities by year

City	Country or Area									
	Brazil	China	Egypt	India	Indonesia	Japan	Pakistan	Republic of ..	United King..	United Stat..
Bijie		1,128,230								
Bikaner				529,690						
Bilaspur				610,987						
Bilbes			137,182							
Billings (MT)										104,170
Binjai					468,453					
Binzhou		600,883								
Birigui	210,974									
Birkenhead									319,675	
Birmingham (A..										1,118,672
Birnagar				115,127						
Bitung					319,651					
Blackburn/Dar..									136,655	
Blackpool									261,088	
Blitar					258,744					
Blumenou	543,476									
Boa Vista	555,598									
Bogor					1,841,801					
Boise City (ID)										664,083
Bokaro Steel Ci..				891,585						
Bole		224,869								
Bommanahalli				201,652						
Boryeong								109,535		
Boston (MA)										5,239,219
Botad				100,194						
Botou		550,888								
Botucatu	238,350									
Bournemouth									383,713	

Sum of Population broken down by Country or Area vs. City. The data is filtered on Year, which ranges from 1996 to 2014. The view is filtered on Country or Area, which keeps 10 members.

## population of cities by year

City	Country or Area									
	Brazil	China	Egypt	India	Indonesia	Japan	Pakistan	Republic of ..	United King..	United Stat..
Bozhou		1,351,939								
Bragança	138,360									
Bragança Pauli..	284,510									
Brahmapur				307,792						
Brandon (FL)										103,483
BRASILIA	4,962,544									
Bridgeport (CT)										1,172,648
Brighton/Wort..									461,181	
Bristol									551,066	
Brownsville (TX)										480,521
Brusque	204,050									
Bucheon (Puch..								761,389		
Budaun				148,029						
Buffalo (NY)										1,530,661
Bulandshahr				176,425						
Burbank (CA)										203,656
Burewala							152,097			
Burhanpur				193,725						
Burnley/Nelson									149,796	
Busan (Pusan)								34,947,857		
Byatarayanapu..				181,744						
Cabo de Santo ..	263,762									
Cabo Frio	280,755									
Cachoeirinha	236,556									
Cachoeiro de It..	336,536									
CAIRO		14,572,609								
Camacari	393,198									
Camaragibe	288,932									

Sum of Population broken down by Country or Area vs. City. The data is filtered on Year, which ranges from 1996 to 2014. The view is filtered on Country or Area, which keeps 10 members.



## population of cities by year

City	Country or Area									
	Brazil	China	Egypt	India	Indonesia	Japan	Pakistan	Republic of ..	United King..	United Stat..
Cambridge									131,465	
Cambridge (MA)										206,517
Cametá	92,862									
Campina Grande	722,223									
Campinas	2,014,198									
Campo Grande	1,550,444									
Campo Largo	170,172									
Campos dos Go..	775,333									
Cangzhou		443,561								
Canoas	647,654									
Cape Coral (FL)										586,348
Caraguatatuba	152,026									
Carapicuíba	599,939									
Cardiff									327,706	
Cariacica	453,157									
Carlsbad (CA)										105,328
Carrollton (TX)										228,673
Caruaru	557,571									
Cary (NC)										135,234
Cascavel	536,884									
Castanhal	303,296									
Catanduva	223,828									
Caucaia	440,116									
Caxias	237,068									
Caxias do Sul	835,229									
Cedar Rapids (I..										402,418
Centennial (CO)										100,377
Cenxi		731,623								

Sum of Population broken down by Country or Area vs. City. The data is filtered on Year, which ranges from 1996 to 2014. The view is filtered on Country or Area, which keeps 10 members.

## population of cities by year

City	Country or Area									
	Brazil	China	Egypt	India	Indonesia	Japan	Pakistan	Republic of ..	United King..	United Stat..
Chakdaha				101,320						
Champdani				103,246						
Chandan Nagar				162,187						
Chandausi				103,749						
Chandigarh				808,515						
Chandler (AZ)										412,704
Chandrapur				289,450						
Changchun		3,225,557								
Changde		1,346,739								
Changge		646,306								
Changji		387,169								
Changle		689,815								
Changning		795,223								
Changsha		2,122,873								
Changshu		1,239,637								
Changwon								517,410		
Changyi		683,182								
Changzhi		648,981								
Changzhou		1,081,845								
Chaohu		778,864								
Chaoyang (Gua..		2,470,812								
Chaoyang (Liao..		475,038								
Chaozhou		363,582								
Chapecó	334,153									
Chapra				179,190						
Charleston (SC)										120,083
Charlotte (NC)										2,031,179
Chattanooga (T..										666,737

Sum of Population broken down by Country or Area vs. City. The data is filtered on Year, which ranges from 1996 to 2014. The view is filtered on Country or Area, which keeps 10 members.

## population of cities by year

City	Country or Area									
	Brazil	China	Egypt	India	Indonesia	Japan	Pakistan	Republic of ..	United King..	United Stat..
Cheltenham/Ch..									110,320	
Chengde		437,251								
Chengdu		4,333,541								
Chenghai		860,003								
Chennai (Madr..				10,903,887						
Chenzhou		655,014								
Cheonan								417,835		
Cheongju								586,700		
Cherthala				141,558						
Chesapeake (V..										421,393
Chesterfield/St..								100,879		
Chhatarpur				109,078						
Chhindwara				275,799						
Chiba						4,601,699				
Chibi		510,926								
Chicago (IL)										13,899,518
Chifeng		1,153,723								
Chigasaki						1,137,289				
Chikmagalur				101,251						
Chikusei						221,108				
Chikushino						100,172				
Chiniot							172,522			
Chirala				166,294						
Chirkunda				106,227						
Chishtian							102,287			
Chishui		251,780								
Chitradurga				247,872						
Chittoor				152,654						

Sum of Population broken down by Country or Area vs. City. The data is filtered on Year, which ranges from 1996 to 2014. The view is filtered on Country or Area, which keeps 10 members.

## population of cities by year

City	Country or Area									
	Brazil	China	Egypt	India	Indonesia	Japan	Pakistan	Republic of ..	United King..	United Stat..
Chizhou		555,489								
Chofu						1,068,919				
Chongqing		9,691,901								
Chongzhou		650,698								
Chula Vista (CA)										417,472
Chuncheon								252,547		
Chungju								217,927		
Churu				101,874						
Chuxiong		503,682								
Chuzhou		493,735								
Cincinnati (OH)										2,131,490
Cirebon (Tjireb..					609,160					
Cixi		1,214,537								
Clarksville (TN)										358,159
Clearwater (FL)										216,472
Cleveland (OH)										2,661,865
Codo	161,968									
Coimbatore				2,392,021						
Colatina	194,423									
Colchester									104,390	
Colombo	406,406									
Colorado Sprin..										1,243,439
Columbia (MO)										108,500
Columbia (SC)										666,087
Columbus (GA)										618,500
Columbus (OH)										2,631,696
Concord (CA)										796,471
Conghua		517,552								

Sum of Population broken down by Country or Area vs. City. The data is filtered on Year, which ranges from 1996 to 2014. The view is filtered on Country or Area, which keeps 10 members.

## population of cities by year

City	Country or Area									
	Brazil	China	Egypt	India	Indonesia	Japan	Pakistan	Republic of ..	United King..	United Stat..
Conselheiro Laf..	221,854									
Contagem	980,444									
Coonoor				101,490						
Coral Springs (..										238,645
Corona (CA)										277,340
Coronel Fabrici..	150,020									
Corpus Christi (..										876,594
Corumbá	185,149									
Costa Mesa (CA)										218,684
Cotia	371,657									
Coventry/Bedw..									336,452	
Crato	194,385									
Crawley									180,177	
Criciúma	322,661									
Cubatao	237,440									
Cuddalore				158,634						
Cuddapah				389,011						
Cuiabá	761,673									
Curitiba	3,503,814									
Cuttack				1,121,836						
Da'an		430,512								
Dadu							102,550			
Daegu (Taegu)								24,587,888		
Daejeon (Taejo..								14,914,189		
Dafeng		756,766								
Daito						640,342				
Dali		521,169								
Dalian		3,245,191								

Sum of Population broken down by Country or Area vs. City. The data is filtered on Year, which ranges from 1996 to 2014. The view is filtered on Country or Area, which keeps 10 members.

## population of cities by year

City	Country or Area									
	Brazil	China	Egypt	India	Indonesia	Japan	Pakistan	Republic of ..	United King..	United Stat..
Dallas (TX)										6,532,055
Dallo Pura				132,621						
Daly City (CA)										204,744
Damanhûr			453,466							
Damietta			206,664							
Damoh				240,152						
Dandong		780,414								
Dangyang		495,946								
Danjiangkou		501,126								
Danyang		877,232								
Danzhou		835,465								
Daqing		1,380,051								
Darbhangā				267,348						
Darjiling				216,027						
Dasarahalli				264,940						
Dashiqiao		714,670								
Daska							102,883			
Datong		1,526,744								
Davangere				364,523						
Daye		873,859								
Dayton (OH)										1,011,150
Dazhou		384,525								
Dearne Valley									207,726	
Dehradun				956,937						
Dehri				119,057						
Dehui		878,349								
Delhi				22,756,642						
Delhi Cantonm..				124,917						

Sum of Population broken down by Country or Area vs. City. The data is filtered on Year, which ranges from 1996 to 2014. The view is filtered on Country or Area, which keeps 10 members.

## population of cities by year

City	Country or Area									
	Brazil	China	Egypt	India	Indonesia	Japan	Pakistan	Republic of ..	United King..	United Stat..
Dengfeng		609,085								
Dengta		502,149								
Dengzhou		1,290,656								
Denpasar					1,363,199					
Denton (TX)										113,383
Denver (CO)										3,139,681
Deoghar				112,525						
Deoli				119,468						
Deoria				104,227						
Dera Ghazi Khan							190,542			
Derby									236,738	
Des Moines (IA)										772,620
Desok			106,827							
Detroit (MI)										5,568,424
Dewas				231,672						
Dexing		297,784								
Deyang		628,876								
Dezhou		552,445								
Dhanbad				1,264,585						
Dharmavaram				103,357						
Dhule				341,755						
Diadema	772,178									
Dibrugarh				259,554						
Dinapur Nizam..				131,176						
Dindigul				196,955						
Dingzhou		1,107,903								
Divinópolis	409,736									
Dohad				112,026						

Sum of Population broken down by Country or Area vs. City. The data is filtered on Year, which ranges from 1996 to 2014. The view is filtered on Country or Area, which keeps 10 members.

## population of cities by year

City	Country or Area									
	Brazil	China	Egypt	India	Indonesia	Japan	Pakistan	Republic of ..	United King..	United Stat..
Doncaster									127,851	
Dongfang		358,318								
Donggang		640,340								
Dongguan		6,445,777								
Dongsheng		252,566								
Dongtai		1,164,653								
Dongxing		108,131								
Dongyang		753,094								
Dongying		788,844								
Dourados	354,652									
Downey (CA)										219,095
Dujiangyan		621,980								
Dumdum				101,296						
Dumfries & Gall..									147,765	
Dundee									145,663	
Dunhua		480,834								
Dunhuang		187,578								
Duque de Caxias	1,193,442									
Durg				232,517						
Durg-Bhilai Na..				927,864						
Durgapur				493,405						
Durham (NC)										703,161
Duyun		463,426								
East Ayrshire									120,235	
East Dunbarto..									108,243	
East Los Angel..										126,496
Eastbourne									106,562	
Ebetsu						620,861				

Sum of Population broken down by Country or Area vs. City. The data is filtered on Year, which ranges from 1996 to 2014. The view is filtered on Country or Area, which keeps 10 members.



## population of cities by year

City	Country or Area									
	Brazil	China	Egypt	India	Indonesia	Japan	Pakistan	Republic of ..	United King..	United Stat..
Ebina						612,499				
Edinburgh									448,624	
El Monte (CA)										229,440
El Paso (TX)										1,887,584
El-Aresh			137,944							
El-Hwamdia			109,314							
El-Khosos			291,242							
El-Mahalla El-K..			837,882							
El-Mataria			100,566							
Elgin (IL)										108,188
Elizabeth (NJ)										245,537
Elk Grove (CA)										153,015
Eluru				405,866						
Embu	480,460									
Emeishan		423,070								
English Bazar				385,871						
Enping		464,898								
Enshi		755,725								
Enterprise (NV)										108,481
Erie (PA)										400,307
Erode				540,447						
Escondido (CA)										277,470
Etah				107,110						
Etawah				210,453						
Eugene (OR)										518,127
Eunápolis	186,826									
Evansville (IN)										451,000
Everett (WA)										103,019

Sum of Population broken down by Country or Area vs. City. The data is filtered on Year, which ranges from 1996 to 2014. The view is filtered on Country or Area, which keeps 10 members.

## population of cities by year

City	Country or Area									
	Brazil	China	Egypt	India	Indonesia	Japan	Pakistan	Republic of ..	United King..	United Stat..
Exeter									106,772	
Ezhou		1,023,285								
Fairfield (CA)										105,321
Faisalabad (Ly..							2,008,861			
Faiyûm			576,770							
Faizabad				352,867						
Falkirk									145,191	
Fangchenggang		422,514								
Fargo (ND)										105,549
Faridabad				1,055,938						
Farrukhabad-c..				471,330						
Fatehpur				152,078						
Fayetteville (N..										494,164
Feicheng		948,602								
Feira de Santana	1,006,151									
Fengcheng (Jia..		1,216,412								
Fengcheng (Lia..		560,384								
Fenghua		471,558								
Fengnan		550,872								
Fengzhen		264,204								
Fenyang		387,046								
Ferraz de Vasc..	272,481									
Fife									349,429	
Firozabad				711,968						
Flint (MI)										592,473
Florianópolis	654,666									
Fontana (CA)										324,998
Formosa	180,194									

Sum of Population broken down by Country or Area vs. City. The data is filtered on Year, which ranges from 1996 to 2014. The view is filtered on Country or Area, which keeps 10 members.

## population of cities by year

City	Country or Area									
	Brazil	China	Egypt	India	Indonesia	Japan	Pakistan	Republic of ..	United King..	United Stat..
Fort Collins (CO)										469,271
Fort Lauderdal..										317,918
Fort Wayne (IN)										747,177
Fort Worth (TX)										1,275,900
Fortaleza	3,314,935									
Foshan		768,656								
Foz do Iguaçu	507,924									
Franca	626,092									
Francisco Mora..	308,414									
Franco da Rocha	242,488									
Fremont (CA)										417,502
Fresno (CA)										1,477,240
Frisco (TX)										116,989
Fu'an		554,057								
Fuchu						1,205,176				
Fuding		521,070								
Fuji						1,199,226				
Fujieda						658,753				
Fujimi						524,808				
Fujimino						207,655				
Fujin		420,579								
Fujinomiya						618,384				
Fujisawa						1,967,348				
Fukang		152,965								
Fukaya						559,026				
Fukui						1,275,861				
Fukuoka						6,975,074				
Fukushima						1,456,166				

Sum of Population broken down by Country or Area vs. City. The data is filtered on Year, which ranges from 1996 to 2014. The view is filtered on Country or Area, which keeps 10 members.

## population of cities by year

City	Country or Area									
	Brazil	China	Egypt	India	Indonesia	Japan	Pakistan	Republic of ..	United King..	United Stat..
Fukuyama						2,070,635				
Fullerton (CA)										261,164
Funabashi						2,860,874				
Fuqing		1,174,540								
Fuquan		292,720								
Fushun		1,434,447								
Fuxin		627,855								
Fuyang (Anhui)		628,633								
Fuyang (Zhejia..		1,719,057								
Fuzhou (Fujian)		2,124,435								
Fuzhou (Jiangxi)		1,007,391								
Gadag-Betgeri				154,982						
Gainesville (FL)										124,354
Gaizhou		883,811								
Gajuwaka				259,180						
Gandhidham				151,693						
Gandhinagar				195,985						
Ganganagar				433,571						
Gangapur City				105,396						
Gangawati				101,392						
Gangneung (Ka..								228,232		
Ganzhou		494,600								
Gaoan		788,329								
Gaobeidian		538,582								
Gaocheng		758,269								
Gaomi		842,403								
Gaoming		301,041								
Gaoping		471,671								

Sum of Population broken down by Country or Area vs. City. The data is filtered on Year, which ranges from 1996 to 2014. The view is filtered on Country or Area, which keeps 10 members.

## population of cities by year

City	Country or Area									
	Brazil	China	Egypt	India	Indonesia	Japan	Pakistan	Republic of ..	United King..	United Stat..
Gaoyao		625,125								
Gaoyou		797,752								
Gaozhou		1,219,132								
Garanhuns	227,818									
Garden Grove (..										336,079
Garland (TX)										442,644
Gary (IN)										102,746
Gaya				780,377						
Geermu		135,897								
Gejiu		453,311								
Genhe		157,337								
Geoje								168,022		
Gerga			102,597							
Ghatlodiya				106,684						
Ghaziabad				968,256						
Ghazipur				103,298						
Gifu						2,025,211				
Gilbert (AZ)										318,150
Gimcheon								147,855		
Gimhae (Kimha..								331,979		
Gimje								102,589		
Giridih				105,634						
Giza			4,794,398							
Glasgow									577,869	
Glendale (AZ)										445,533
Glendale (CA)										386,692
Gloucester									136,203	
Godhra				253,051						

Sum of Population broken down by Country or Area vs. City. The data is filtered on Year, which ranges from 1996 to 2014. The view is filtered on Country or Area, which keeps 10 members.

## population of cities by year

City	Country or Area									
	Brazil	China	Egypt	India	Indonesia	Japan	Pakistan	Republic of ..	United King..	United Stat..
Goiânia	2,593,478									
Gojra							117,872			
Gonda				120,301						
Gondiya				120,902						
Gongju								130,376		
Gongyi		777,202								
Gongzhuling		1,041,735								
Gorakhpur				622,701						
Gorontalo					317,588					
Governador Val..	498,425									
Goyang								763,971		
Grand Prairie (..										302,823
Grand Rapids (..										924,920
Gravataí	471,590									
Green Bay (WI)										393,686
Greensboro (NC)										761,441
Gresham (OR)										105,594
Grimsby/Cleet..									138,842	
Guangan		1,093,103								
Guanghan		577,298								
Guangshui		885,936								
Guangyuan		905,057								
Guangzhou		8,524,826								
Guarapari	201,056									
Guarapuava	295,157									
Guaratinguetá	213,524									
Guarujá	429,449									
Guarulhos	2,006,950									

Sum of Population broken down by Country or Area vs. City. The data is filtered on Year, which ranges from 1996 to 2014. The view is filtered on Country or Area, which keeps 10 members.

## population of cities by year

City	Country or Area									
	Brazil	China	Egypt	India	Indonesia	Japan	Pakistan	Republic of ..	United King..	United Stat..
Gudivada				113,054						
Gudiyatham				100,115						
Guigang		1,413,128								
Guilin		804,571								
Guiping		1,359,035								
Guixi		535,517								
Guiyang		2,985,105								
Gujiao		205,702								
Gujranwala							1,132,509			
Gujrat							251,792			
Gulbarga				852,834						
Gumi (Kumi)								341,550		
Guna				137,175						
Gunpo (Kunpo)								263,760		
Gunsan (Kunsa..								272,715		
Guntakul				117,103						
Guntur				514,461						
Gurgaon				401,775						
Guruvayur				138,681						
Guwahati				1,628,704						
Gwalior				1,692,574						
Gwangju (Kwa..								14,496,085		
Gwangmyeong ..								334,089		
Gwangyang								132,639		
Gyeongju (Kyo..								275,842		
Gyeongsan								228,206		
Habikino						595,157				
Habra				366,811						

Sum of Population broken down by Country or Area vs. City. The data is filtered on Year, which ranges from 1996 to 2014. The view is filtered on Country or Area, which keeps 10 members.

## population of cities by year

City	Country or Area									
	Brazil	China	Egypt	India	Indonesia	Japan	Pakistan	Republic of ..	United King..	United Stat..
Hachinohe						1,206,952				
Hachioji						2,775,597				
Hadano						843,328				
Haerbin		3,481,504								
Hafizabad							133,678			
Haicheng		1,181,130								
Haikou		830,192								
Hailaer		262,184								
Hailin		435,677								
Hailun		720,008								
Haimen		942,952								
Haining		666,080								
Haiyang		654,594								
Hajipur				119,412						
Hakodate						1,428,657				
Hakusan						219,909				
Haldia				170,673						
Haldwani-cum-..				287,911						
Halisahar				124,510						
Hamamatsu						3,379,177				
Hami		388,714								
Hampton (VA)										283,873
Hanamaki						101,438				
Hancheng		387,041								
Hanchuan		1,057,396								
Handa						572,405				
Handan		1,329,734								
Hangzhou		2,451,319								

Sum of Population broken down by Country or Area vs. City. The data is filtered on Year, which ranges from 1996 to 2014. The view is filtered on Country or Area, which keeps 10 members.



## population of cities by year

City	Country or Area									
	Brazil	China	Egypt	India	Indonesia	Japan	Pakistan	Republic of ..	United King..	United Stat..
Hanumangarh				129,556						
Hanzhong		503,871								
Haora (Howrah)				1,007,532						
Hapur				211,983						
Hardoi				112,486						
Hardwar				396,107						
Hartford (CT)										1,097,888
Hassan				249,836						
Hastings/Bexhill									126,386	
Hathras				249,599						
Hatsukaichi						114,038				
Hayward (CA)										284,216
Hazaribag				262,742						
Hebi		495,336								
Hechi		318,348								
Hechuan		1,420,520								
Hefei		1,659,075								
Hegang		694,640								
Heihe		192,764								
Hejian		757,581								
Hejin		368,572								
Helong		215,266								
Henderson (NV)										433,110
Hengshui		422,761								
Hengyang		879,051								
Heshan (Guang..		405,779								
Heshan (Guang..		131,249								
Hetian		186,127								

Sum of Population broken down by Country or Area vs. City. The data is filtered on Year, which ranges from 1996 to 2014. The view is filtered on Country or Area, which keeps 10 members.

## population of cities by year

City	Country or Area									
	Brazil	China	Egypt	India	Indonesia	Japan	Pakistan	Republic of ..	United King..	United Stat..
Heyuan		227,773								
Heze		1,280,031								
Hezhou		850,023								
Hialeah (FL)										451,088
Higashihiroshi..						756,425				
Higashikurume						573,304				
Higashimuraya..						730,567				
Higashiomi						115,479				
Higashiosaka						2,564,960				
High Point City ..										104,371
High Wycombe									118,229	
Highland									208,914	
Hikone						547,717				
Himeji						2,458,545				
Hindupur				125,074						
Hino						870,151				
Hirakata						2,025,313				
Hiratsuka						1,286,916				
Hirosaki						882,588				
Hiroshima						5,735,546				
Hisar				519,875						
Hitachi						964,940				
Hitachinaka						768,081				
Hofu						588,210				
Hollywood (FL)										280,125
Honghu		877,775								
Hongjiang		485,061								
Hortolandia	385,384									

Sum of Population broken down by Country or Area vs. City. The data is filtered on Year, which ranges from 1996 to 2014. The view is filtered on Country or Area, which keeps 10 members.

## population of cities by year

City	Country or Area									
	Brazil	China	Egypt	India	Indonesia	Japan	Pakistan	Republic of ..	United King..	United Stat..
Hoshiarpur				149,668						
Hospet				164,240						
Houma		225,123								
Houston (TX)										7,875,591
Hoya						102,720				
Huadian		444,415								
Huaian		1,200,679								
Huaibei		741,195								
Huaihua		346,522								
Huainan		1,357,228								
Huaiyin		555,052								
Huanggang		373,568								
Huanghua		483,273								
Huangshan		406,200								
Huangshi (Hub..		653,722								
Huayin		242,488								
Huaying		352,257								
Huazhou		1,007,796								
Hubli-Dharwad				786,195						
Hugli-Chinsurah				170,206						
Huhehaote		1,406,955								
Huixian		776,326								
Huiyang		862,822								
Huizhou		591,686								
Hulin		311,509								
Huludao		900,936								
Hunchun		211,091								
Huntington Be..										379,586

Sum of Population broken down by Country or Area vs. City. The data is filtered on Year, which ranges from 1996 to 2014. The view is filtered on Country or Area, which keeps 10 members.

## population of cities by year

City	Country or Area									
	Brazil	China	Egypt	India	Indonesia	Japan	Pakistan	Republic of ..	United King..	United Stat..
Huntsville (AL)										551,574
Huozhou		274,955								
Huzhou		1,145,414								
Hyderabad				9,379,519			1,166,894			
Ibaraki						1,332,784				
Ibirité	242,356									
Ichalakaranji				543,470						
Icheon								2,824,908		
Ichihara						1,398,635				
Ichikawa						2,317,420				
Ichinomiya						1,581,116				
Ichinoseki						244,396				
Iga						100,623				
Igarassu	185,884									
Iida						535,454				
Iizuka						131,492				
Ikeda						509,297				
Ikoma						570,625				
Iksan (Iri)								323,687		
Ilhéus	303,718									
Imabari						692,583				
Imbaba			523,265							
Imperatriz	469,094									
Imphal				471,726						
Inazawa						576,336				
Incheon								21,018,876		
Indaiatuba	399,184									
Independence (..										230,118

Sum of Population broken down by Country or Area vs. City. The data is filtered on Year, which ranges from 1996 to 2014. The view is filtered on Country or Area, which keeps 10 members.

## population of cities by year

City	Country or Area									
	Brazil	China	Egypt	India	Indonesia	Japan	Pakistan	Republic of ..	United King..	United Stat..
Indianapolis (IN)										2,831,290
Indore				2,991,886						
Inglewood (CA)										222,253
Ipatinga	385,655									
Ipswich									141,658	
Iruma						747,021				
Irvine (CA)										355,447
Irving (TX)										407,905
Isahaya						284,786				
Ise						230,416				
Isehara						402,347				
Isesaki						789,297				
Ishinomaki						683,803				
ISLAMABAD							529,180			
Ismailia			548,318							
Itabiraí	202,616									
Itaboraí	322,854									
Itabuna	399,498									
Itaguaí	208,404									
Itajaí	346,904									
Itami						966,066				
Itapecerica da ..	302,698									
Itapetininga	254,490									
Itapevi	401,538									
Itapipoca	123,240									
Itaquaquecetú..	643,540									
Itarsi				107,831						
Itatiba	171,332									

Sum of Population broken down by Country or Area vs. City. The data is filtered on Year, which ranges from 1996 to 2014. The view is filtered on Country or Area, which keeps 10 members.

## population of cities by year

City	Country or Area									
	Brazil	China	Egypt	India	Indonesia	Japan	Pakistan	Republic of ..	United King..	United Stat..
Itu	288,538									
Iwaki						1,770,898				
Iwakuni						561,834				
Iwata						339,524				
Iwatsuki						328,938				
Izumi (Osaka)						889,752				
Izumisano						100,801				
Izumo						290,103				
Jabalpur				2,030,484						
Jaboatao dos G..	965,966									
Jacareí	395,442									
Jackson (MS)										650,407
Jacksonville (FL)										2,439,696
Jacobabad							138,780			
Jagadhri				101,290						
Jagdapur				103,123						
Jaipur				2,322,575						
JAKARTA					18,428,390					
Jalandhar				1,420,120						
Jalgaon				368,618						
Jalna				235,795						
Jalpaiguri				100,348						
Jambi					941,059					
Jammu				982,122						
Jamnagar				1,000,474						
Jamshedpur				1,677,809						
Jamuria				129,484						
Jandira	216,688									

Sum of Population broken down by Country or Area vs. City. The data is filtered on Year, which ranges from 1996 to 2014. The view is filtered on Country or Area, which keeps 10 members.

## population of cities by year

City	Country or Area									
	Brazil	China	Egypt	India	Indonesia	Japan	Pakistan	Republic of ..	United King..	United Stat..
Jaraguá do Sul	265,600									
Jaranwala							106,785			
Jaú	245,838									
Jaunpur				160,055						
Jayapura					420,925					
Jecheon (Chech..								143,710		
Jeju (Cheju)								279,996		
Jeongeup								129,152		
Jeonju (Chonch..								616,468		
Jequié	275,945									
Jersey City (NJ)										487,652
Jetpur Navaga..				104,312						
Jhang							293,366			
Jhansi				843,922						
Jhelum							147,392			
Jhunjhunun				100,485						
Ji-Paraná	208,114									
Ji'an (Jiangxi)		473,113								
Jiamusi		859,944								
Jian (Jilin)		239,849								
Jiande		473,062								
Jiangdu		1,053,023								
Jiangjin		1,322,890								
Jiangmen		536,317								
Jiangshan		473,222								
Jiangyan		861,321								
Jiangyin		1,315,472								
Jiangyou		849,761								

Sum of Population broken down by Country or Area vs. City. The data is filtered on Year, which ranges from 1996 to 2014. The view is filtered on Country or Area, which keeps 10 members.

## population of cities by year

City	Country or Area									
	Brazil	China	Egypt	India	Indonesia	Japan	Pakistan	Republic of ..	United King..	United Stat..
Jianou		478,651								
Jianyang (Fujia..		317,848								
Jianyang (Sich..		1,412,523								
Jiaohe		474,109								
Jiaonan		827,771								
Jiaozhou		783,478								
Jiaozuo		747,299								
Jiaxing		881,923								
Jiayuguan		159,541								
Jieshou		640,878								
Jiexiu		372,993								
Jieyang		633,570								
Jilin		1,953,134								
Jimo		1,111,202								
Jinan		2,999,934								
Jinchang		204,902								
Jincheng		304,221								
Jind				135,855						
Jingdezhen		444,720								
Jinggangshan		145,769								
Jinghong		443,672								
Jingjiang		639,665								
Jingmen		583,373								
Jingzhou		1,177,150								
Jinhae (Chinhae)								127,578		
Jinhua		424,859								
Jining (Inner M..		272,448								
Jining (Shando..		1,050,522								

Sum of Population broken down by Country or Area vs. City. The data is filtered on Year, which ranges from 1996 to 2014. The view is filtered on Country or Area, which keeps 10 members.



## population of cities by year

City	Country or Area									
	Brazil	China	Egypt	India	Indonesia	Japan	Pakistan	Republic of ..	United King..	United Stat..
Jinjiang		1,479,259								
Jinju (Chinju)								339,791		
Jinshi		243,242								
Jintan		533,350								
Jinzhong		534,357								
Jinzhou (Hebei)		520,942								
Jinzhou (Liaoni..		861,991								
Jishou		294,297								
Jiujiang		551,329								
Jiuquan		346,258								
Jiutai		799,729								
Jixi		910,782								
Jiyuan		626,478								
Jizhou		373,825								
Joao Pessoa	1,441,908									
Jodhpur				1,711,869						
Joetsu						817,296				
Joinville	984,653									
Joliet (IL)										253,654
Jorhat				137,814						
Juazeiro	312,111									
Juàzeiro do No..	479,016									
Juiz de Fora	1,000,179									
Junagadh				420,623						
Jundiaí	708,408									
Jurong		594,316								
Kadoma						664,956				
Kafr-El-Dwar			215,086							

Sum of Population broken down by Country or Area vs. City. The data is filtered on Year, which ranges from 1996 to 2014. The view is filtered on Country or Area, which keeps 10 members.

## population of cities by year

City	Country or Area									
	Brazil	China	Egypt	India	Indonesia	Japan	Pakistan	Republic of ..	United King..	United Stat..
Kagoshima						2,871,767				
Kaifeng		796,171								
Kaili		433,236								
Kaiping		668,692								
Kaithal				117,285						
Kaiyuan (Liaoni..		529,736								
Kaiyuan (Yunn..		292,039								
Kakamigahara						689,177				
Kakegawa						234,220				
Kakinada				673,190						
Kakogawa						1,333,417				
Kalol				212,021						
Kaluop			107,303							
Kalyan				1,193,512						
Kamagaya						519,789				
Kamakura						850,879				
Kamarhati				314,507						
Kamoke							152,288			
Kamptee				136,491						
Kanazawa						2,287,023				
Kancheepuram				341,873						
Kanchrapara				126,191						
Kanhangad				194,870						
Kannur				498,207						
Kanoya						105,070				
Kanpur				5,266,892						
Kansas City (KS)										292,652
Kansas City (M..										2,263,076

Sum of Population broken down by Country or Area vs. City. The data is filtered on Year, which ranges from 1996 to 2014. The view is filtered on Country or Area, which keeps 10 members.

## population of cities by year

City	Country or Area									
	Brazil	China	Egypt	India	Indonesia	Japan	Pakistan	Republic of ..	United King..	United Stat..
Kanuma						102,348				
Kapra				159,002						
Karachi							9,339,023			
Karaikkudi				125,717						
Karatsu						255,490				
Karawal Nagar				148,624						
Karimnagar				423,955						
Kariya						696,046				
Karnal				428,876						
Karur				153,365						
Kashi (Xinjiang)		340,640								
Kashihara						626,667				
Kashiwa						1,779,396				
Kasuga						537,355				
Kasugai						1,478,320				
Kasukabe						1,087,082				
Kasur							245,321			
Katihar				366,072						
Kawachinagano						589,345				
Kawagoe						1,676,363				
Kawaguchi						2,395,938				
Kawanishi						781,647				
Kawasaki						6,600,397				
Kazo						115,002				
Kediri					517,147					
Kelamayi		270,232								
Kena			356,573							
Khairpur							105,637			

Sum of Population broken down by Country or Area vs. City. The data is filtered on Year, which ranges from 1996 to 2014. The view is filtered on Country or Area, which keeps 10 members.

## population of cities by year

City	Country or Area									
	Brazil	China	Egypt	India	Indonesia	Japan	Pakistan	Republic of ..	United King..	United Stat..
Khammam				358,164						
Khandwa				172,242						
Khanewal							133,986			
Khanna				103,099						
Khanpur							120,382			
Kharagpur				461,626						
Khardaha				116,470						
Khargone				103,448						
Killeen (TX)										127,921
Kingston-upon-..									301,416	
Kirari Suleman ..				154,633						
Kirishima						127,487				
Kiryu						589,886				
Kisarazu						619,855				
Kishangarh				116,222						
Kishiwada						1,004,625				
Kitakyushu						4,986,192				
Kitami						570,966				
Knoxville (TN)										772,594
Kobe						7,597,075				
Koch Bihar				103,008						
Kochi				1,951,547		1,672,979				
Kodaira						916,039				
Kofu						978,495				
Koga						288,260				
Koganei						572,859				
Kohat							126,627			
Kokubunji						580,782				

Sum of Population broken down by Country or Area vs. City. The data is filtered on Year, which ranges from 1996 to 2014. The view is filtered on Country or Area, which keeps 10 members.

## population of cities by year

City	Country or Area									
	Brazil	China	Egypt	India	Indonesia	Japan	Pakistan	Republic of ..	United King..	United Stat..
Kolar				113,907						
Kolhapur				998,708						
Kolkata (Calcut..				17,778,573						
Kollam				741,651						
Komaki						730,880				
Komatsu						543,606				
Konosu						239,233				
Korba				315,690						
Koriyama						1,689,379				
Koshigaya						1,581,167				
Kota				1,397,466						
Kothagudem				105,266						
Kottayam				172,878						
Kozhikode				1,316,803						
Krishnanagar				287,819						
Krishnarajapura				186,210						
Kuerle		381,943								
Kuitun		285,299								
Kukatpalle				292,289						
Kuki						154,310				
Kulti				289,903						
Kumagaya						863,372				
Kumamoto						3,405,886				
Kumbakonam				300,721						
Kunming		3,035,406								
Kunshan		750,074								
Kurashiki						2,244,843				
Kure						1,109,168				

Sum of Population broken down by Country or Area vs. City. The data is filtered on Year, which ranges from 1996 to 2014. The view is filtered on Country or Area, which keeps 10 members.

## population of cities by year

City	Country or Area									
	Brazil	China	Egypt	India	Indonesia	Japan	Pakistan	Republic of ..	United King..	United Stat..
Kurnool				612,095						
Kurume						1,323,028				
Kusatsu						603,497				
Kushiro						931,508				
Kuwana						607,334				
Kyoto						7,348,916				
Lafayette (LA)										408,959
Lages	307,613									
Lahore							5,143,495			
Laiwu		1,233,525								
Laixi		728,796								
Laiyang		897,681								
Laizhou		889,361								
Lakewood (CO)										287,106
Lakhimpur				121,486						
Lal Bahadur Na..				268,689						
Lalitpur				111,892						
Lancaster (CA)										538,883
Langfang		715,388								
Langzhong		787,809								
Lansing (MI)										533,457
Lanxi		607,196								
Lanzhou		2,087,759								
Laohekou		509,468								
Laredo (TX)										412,667
Larkana							270,283			
Las Vegas (NV)										2,376,547
Lasa		223,001								

Sum of Population broken down by Country or Area vs. City. The data is filtered on Year, which ranges from 1996 to 2014. The view is filtered on Country or Area, which keeps 10 members.

## population of cities by year

City	Country or Area									
	Brazil	China	Egypt	India	Indonesia	Japan	Pakistan	Republic of ..	United King..	United Stat..
Latur				299,985						
Lauro de Freitas	326,898									
Lechang		423,444								
Leicester									441,213	
Leiyang		1,180,235								
Leizhou		1,268,298								
Leling		615,833								
Lengshuijiang		339,701								
Leping		729,639								
Leqing		1,162,765								
Leshan		1,120,158								
Lexington-Faye..										556,315
Lianjiang		1,205,764								
Lianyuan		996,893								
Lianyungang		687,242								
Lianzhou		409,360								
Liaocheng		950,319								
Liaoyang		728,492								
Liaoyuan		462,233								
Lichuan		786,984								
Liling		934,396								
Limeira	535,608									
Linan		514,238								
Lincoln									104,221	
Lincoln (NE)										710,542
Linfen		724,403								
Lingbao		722,890								
Linghai		647,310								

Sum of Population broken down by Country or Area vs. City. The data is filtered on Year, which ranges from 1996 to 2014. The view is filtered on Country or Area, which keeps 10 members.

## population of cities by year

City	Country or Area									
	Brazil	China	Egypt	India	Indonesia	Japan	Pakistan	Republic of ..	United King..	United Stat..
Lingwu		249,890								
Lingyuan		620,121								
Linhai		948,618								
Linhares	231,219									
Linhe		510,965								
Linjiang		184,901								
Linqing		694,247								
Linxia		202,498								
Linxiang		448,452								
Linyi		1,938,510								
Linzhou		982,254								
Lishi		235,678								
Lishui		348,241								
Little Rock (AR)										736,988
Liupanshui		995,055								
Liuyang		1,307,572								
Liuzhou		1,220,392								
Liverpool									816,216	
Livonia (MI)										100,545
Liyang		740,871								
LONDON									8,278,251	
Londrina	979,342									
Long Beach (CA)										923,779
Longhai		816,318								
Longjing		261,551								
Longkou		671,335								
Longquan		250,398								
Longyan		543,731								

Sum of Population broken down by Country or Area vs. City. The data is filtered on Year, which ranges from 1996 to 2014. The view is filtered on Country or Area, which keeps 10 members.



## population of cities by year

City	Country or Area									
	Brazil	China	Egypt	India	Indonesia	Japan	Pakistan	Republic of ..	United King..	United Stat..
Loni				120,945						
Los Angeles (CA)										19,276,928
Loudi		398,577								
Louisville (KY)										1,717,150
Lowell (MA)										211,686
Lu'an		1,559,037								
Lubbock (TX)										631,362
Lucheng		213,944								
Lucknow				4,431,436						
Ludhiana				1,398,467						
Lufeng		1,164,767								
Luoding		866,190								
Luohe		304,105								
Luoyang		1,491,680								
Luquan		397,449								
Luton/Dunstable									236,318	
Luxer			355,990							
Luxi (Yunnan)		337,406								
Luzhou		1,252,884								
Luziânia	261,559									
Ma'anshan		567,576								
Macae	397,511									
Macapá	750,378									
Maceió	1,864,154									
Macheng		1,129,047								
Machida						2,013,413				
Machilipatnam				179,353						
Madanapalle				107,449						

Sum of Population broken down by Country or Area vs. City. The data is filtered on Year, which ranges from 1996 to 2014. The view is filtered on Country or Area, which keeps 10 members.

## population of cities by year

City	Country or Area									
	Brazil	China	Egypt	India	Indonesia	Japan	Pakistan	Republic of ..	United King..	United Stat..
Madhyamgram				155,451						
Madison (WI)										770,796
Madiun					342,354					
Madurai				2,131,964						
Maebashi						1,511,390				
Magé	269,869									
Magelang					242,601					
Mahadevapura				135,794						
Mahbubnagar				270,648						
Mahesana				141,453						
Maheshtala				385,266						
Mainpuri				104,851						
Makasar (Ujun..					2,506,921					
Malang					1,593,417					
Malappuram				170,409						
Malawe			139,929							
Malegaon				409,403						
Malerkotla				107,009						
Malkajgiri				193,863						
Manado					780,620					
Manaus	3,585,762									
Mancherial				118,195						
Manchester									2,244,931	
Manchester (N..										360,120
Mandsaur				234,060						
Mandya				131,179						
Mangalore				938,952						
Mango				166,125						

Sum of Population broken down by Country or Area vs. City. The data is filtered on Year, which ranges from 1996 to 2014. The view is filtered on Country or Area, which keeps 10 members.

## population of cities by year

City	Country or Area									
	Brazil	China	Egypt	India	Indonesia	Japan	Pakistan	Republic of ..	United King..	United Stat..
Mangora							173,868			
Mansfield									158,114	
Mansûra			808,757							
Manzhouli		181,112								
Maoming		644,301								
Maraba	372,540									
Maracanau	371,488									
Maranguape	145,777									
Mardan							245,926			
Maricá	165,476									
Marília	404,364									
Maringá	692,963									
Marituba	214,246									
Marugame						220,558				
Masan								434,371		
Mataram					745,739					
Mathura				626,085						
Matrouh			109,852							
Matsubara						644,615				
Matsudo						2,368,327				
Matsue						848,450				
Matsumoto						1,097,635				
Matsusaka						713,097				
Matsuyama						2,461,671				
Mauá	834,128									
Maunath Bhanj..				212,657						
McAllen (TX)										759,435
McKinney City (..										131,117

Sum of Population broken down by Country or Area vs. City. The data is filtered on Year, which ranges from 1996 to 2014. The view is filtered on Country or Area, which keeps 10 members.

## population of cities by year

City	Country or Area									
	Brazil	China	Egypt	India	Indonesia	Japan	Pakistan	Republic of ..	United King..	United Stat..
Medan					4,127,407					
Medinipur				149,769						
Meerut			2,230,488							
Meihekou		617,674								
Meishan		799,309								
Meizhou		354,302								
Memphis (TN)										2,269,080
Menia			437,483							
Mesa (AZ)										835,416
Mesquita	336,752									
Mesquite (TX)										264,347
Met Ghamr			116,593							
Metairie (LA)										138,481
Miami (FL)										5,680,963
Miami Gardens..										107,167
Mianyang		1,162,962								
Mianzhu		515,830								
Midland City (T..										111,147
Mihara						204,705				
Milton Keynes									184,506	
Miluo		658,867								
Milwaukee (WI)										2,500,720
Mingguang		569,585								
Minneapolis (M..										3,153,789
Minoh						634,053				
Miquan		180,952								
Mira-Bhayandar				520,388						
Miramar (FL)										122,041

Sum of Population broken down by Country or Area vs. City. The data is filtered on Year, which ranges from 1996 to 2014. The view is filtered on Country or Area, which keeps 10 members.

## population of cities by year

City	Country or Area									
	Brazil	China	Egypt	India	Indonesia	Japan	Pakistan	Republic of ..	United King..	United Stat..
Mirpur Khas							189,671			
Miryang								115,962		
Mirzapur-cum-..				205,053						
Misato						649,849				
Mishan		438,277								
Mishima						558,240				
Mitaka						888,562				
Mito						1,276,060				
Miyakonojo						699,523				
Miyazaki						1,634,661				
Mobile (AL)										711,631
Modesto (CA)										700,966
Modinagar				253,147						
Moga				260,852						
Moji das Cruzes	520,572									
Moji-Guaçu	257,747									
Mojokerto					232,056					
Mokpo								250,480		
Montes Claros	682,808									
Montgomery (..										407,332
Moradabad				641,583						
Morena				150,959						
Moreno Valley ..										335,746
Moriguchi						743,171				
Morioka						1,450,495				
Mormugoa				104,758						
Morvi				323,774						
Mossoró	474,482									

Sum of Population broken down by Country or Area vs. City. The data is filtered on Year, which ranges from 1996 to 2014. The view is filtered on Country or Area, which keeps 10 members.

## population of cities by year

City	Country or Area									
	Brazil	China	Egypt	India	Indonesia	Japan	Pakistan	Republic of ..	United King..	United Stat..
Motihari				209,111						
Mudanjiang		1,014,206								
Mughalsarai				116,308						
Muling		310,096								
Multan							1,197,384			
Mumbai (Bomb..			28,412,836							
Munger				188,050						
Murfreesboro (..										108,755
Muriaé	180,039									
Muridke							111,951			
Muroran						305,487				
Murrieta (CA)										103,466
Murwara (Katni)				187,029						
Musashino						684,500				
Muzaffargarh							123,404			
Muzaffarnagar				648,397						
Muzaffarpur				305,525						
Mysore				1,554,607						
Nabadwip				240,357						
Nadiad				389,706						
Nagahama						124,131				
Nagano						1,843,406				
Nagaoka						1,101,473				
Nagaon				230,932						
Nagareyama						771,019				
Nagasaki						2,145,532				
Nagercoil				208,179						
Nagoya						11,043,175				

Sum of Population broken down by Country or Area vs. City. The data is filtered on Year, which ranges from 1996 to 2014. The view is filtered on Country or Area, which keeps 10 members.

## population of cities by year

City	Country or Area									
	Brazil	China	Egypt	India	Indonesia	Japan	Pakistan	Republic of ..	United King..	United Stat..
Nagpur				4,181,566						
Naha						1,546,739				
Naihati				215,303						
Nala Sopara				184,538						
Nalgonda				221,666						
Nanan		1,385,276								
Nanchang		1,844,253								
Nanchong		1,771,920								
Nanchuan		631,853								
Nanded				430,733						
Nandyal				309,796						
Nangloi Jat				150,948						
Nangong		467,356								
Nanhai		2,133,741								
Nanjing		3,624,234								
Nankang		694,987								
Nanning		1,766,701								
Nanping		488,818								
Nantong		771,386								
Nanxiong		372,844								
Nanyang		1,584,715								
Naperville (IL)										270,211
Nara						1,831,699				
Narashino						793,939				
Narita						229,650				
Nashik				2,229,562						
Nashville-Davi..										1,921,048
Nasushiobara						232,844				

Sum of Population broken down by Country or Area vs. City. The data is filtered on Year, which ranges from 1996 to 2014. The view is filtered on Country or Area, which keeps 10 members.

## population of cities by year

City	Country or Area									
	Brazil	China	Egypt	India	Indonesia	Japan	Pakistan	Republic of ..	United King..	United Stat..
Natal	1,607,478									
Navghar-Manik..				116,723						
Navi Mumbai (..				704,002						
Navsari				366,428						
Nawabshah							189,244			
Neemuch				220,515						
Nehe		672,295								
Neijiang		1,391,931								
Nellore				783,203						
NEW DELHI				302,363						
New Haven (CT)										784,719
New Orleans (L..										1,837,786
New York (NY)										33,983,272
Newark (NJ)										550,686
Newport									139,298	
Newport News ..										360,869
Neyagawa						1,222,436				
Neyveli				265,587						
Niigata						3,158,513				
Niihama						620,512				
Niiza						764,015				
Nilópolis	259,586									
Ningan		437,328								
Ningbo		1,567,499								
Ningde		400,293								
Ningguo		381,842								
Nishinomiya						1,944,257				
Nishio						872,493				

Sum of Population broken down by Country or Area vs. City. The data is filtered on Year, which ranges from 1996 to 2014. The view is filtered on Country or Area, which keeps 10 members.



## population of cities by year

City	Country or Area									
	Brazil	China	Egypt	India	Indonesia	Japan	Pakistan	Republic of ..	United King..	United Stat..
Nishitokyo						759,190				
Niterói	975,124									
Nizamabad				288,722						
Nobeoka						623,156				
Noda						728,040				
Noida				305,058						
Nonsan								137,452		
Norfolk (VA)										477,206
Norman (OK)										110,925
North Ayrshire									135,817	
North Barrackp..				123,668						
North Dumdum				220,042						
North Lanarksh..									321,067	
North Las Vega..										332,449
Northampton									197,199	
Norwalk (CA)										208,847
Norwich									194,839	
Nossa Senhora ..	311,646									
Nottingham									666,358	
Nova Friburgo	272,588									
Nova Iguaçu	1,575,126									
Nôvo Hamburgo	469,596									
Numazu						1,031,472				
Nuneaton									132,236	
Oakland (CA)										790,208
Obihiro						857,231				
Oceanside (CA)										328,115
Odawara						995,567				

Sum of Population broken down by Country or Area vs. City. The data is filtered on Year, which ranges from 1996 to 2014. The view is filtered on Country or Area, which keeps 10 members.

## population of cities by year

City	Country or Area									
	Brazil	China	Egypt	India	Indonesia	Japan	Pakistan	Republic of ..	United King..	United Stat..
Ogaki						763,415				
Oita						2,257,809				
Okara							201,815			
Okayama						3,282,765				
Okazaki						1,759,487				
Okinawa						625,379				
Oklahoma City ..										1,833,134
Olathe (KS)										125,872
Olinda	740,664									
Omaha (NE)										1,425,588
Ome						707,336				
Omiya						456,271				
Omuta						661,212				
Ongole				304,300						
Onomichi						259,688				
Ontario (CA)										321,931
Orai				139,318						
Orange (CA)										265,237
Orlando (FL)										1,581,682
Osaka						13,153,664				
Osaki						135,147				
Osasco	1,333,480									
Oshu						124,746				
Ota						872,514				
Otaru						718,192				
Otsu						1,523,429				
Ourinhos	200,748									
Overland Park (..										322,452

Sum of Population broken down by Country or Area vs. City. The data is filtered on Year, which ranges from 1996 to 2014. The view is filtered on Country or Area, which keeps 10 members.

## population of cities by year

City	Country or Area									
	Brazil	China	Egypt	India	Indonesia	Japan	Pakistan	Republic of ..	United King..	United Stat..
Oxford									143,016	
Oxnard (CA)										705,848
Oyama						795,793				
Ozhukarai				217,707						
Paço do Lumiar	157,622									
Padang					1,520,470					
Pakalongan					545,355					
Pakanbaru					1,601,723					
Pakpattan							109,033			
Palakkad				328,136						
Palangkaraya					369,101					
Palanpur				232,719						
Palembang					2,778,453					
Palhoça	254,671									
Pali				187,641						
Pallavaram				144,623						
Palm Bay City (..										103,190
Palmas	438,798									
Palmdale (CA)										269,420
Palwal				100,722						
Panchkula Urb..				140,925						
Pangkal Pinang					314,143					
Panihati				348,438						
Panipat				615,888						
Panjin		602,541								
Panshi		530,470								
Panvel				104,058						
Panzhihua		690,739								

Sum of Population broken down by Country or Area vs. City. The data is filtered on Year, which ranges from 1996 to 2014. The view is filtered on Country or Area, which keeps 10 members.

## population of cities by year

City	Country or Area									
	Brazil	China	Egypt	India	Indonesia	Japan	Pakistan	Republic of ..	United King..	United Stat..
Paradise (NV)										223,167
Paranaguá	269,182									
Parauapebas	277,380									
Parbhani				259,329						
Pare Pare					230,715					
Parintins	137,877									
Parnaíba	274,970									
Parnamirim	404,912									
Pasadena (CA)										271,058
Pasadena (TX)										290,717
Passo Fundo	359,751									
Passos	201,718									
Pasuruan					352,781					
Patan				225,968						
Paterson (NJ)										295,421
Pathankot				326,410						
Patiala				627,035						
Patna				3,064,420						
Patos	193,638									
Patos de Minas	252,073									
Paulista	600,932									
Paulo Afonso	186,808									
Pelotas	612,386									
Pematang Sian..					464,223					
Pembroke Pine..										292,177
Penglai		500,408								
Pengzhou		770,749								
Peoria (AZ)										262,429

Sum of Population broken down by Country or Area vs. City. The data is filtered on Year, which ranges from 1996 to 2014. The view is filtered on Country or Area, which keeps 10 members.

## population of cities by year

City	Country or Area									
	Brazil	China	Egypt	India	Indonesia	Japan	Pakistan	Republic of ..	United King..	United Stat..
Peoria (IL)										475,115
Perth & Kinross									134,949	
Peshawar							982,816			
Peterborough									136,292	
Petrolina	436,265									
Petrópolis	467,162									
Phagwara				102,253						
Philadelphia (P..										8,192,635
Phoenix (AZ)										5,673,726
Phusro				174,402						
Pilibhit				124,245						
Pimpri Chinchw..				1,012,472						
Pindamonhang..	245,103									
Pingdingshan		900,903								
Pingdu		1,321,975								
Pinghu		507,899								
Pingliang		454,996								
Pingxiang (Gua..		107,046								
Pingxiang (Jian..		783,445								
Pinhais	234,016									
Piracicaba	654,511									
Pittsburgh (PA)										2,393,403
Pizhou		1,539,922								
Plano (TX)										481,871
Plymouth									243,795	
Poà	203,454									
Poços de Caldas	297,444									
Pohang									515,714	

Sum of Population broken down by Country or Area vs. City. The data is filtered on Year, which ranges from 1996 to 2014. The view is filtered on Country or Area, which keeps 10 members.

## population of cities by year

City	Country or Area									
	Brazil	China	Egypt	India	Indonesia	Japan	Pakistan	Republic of ..	United King..	United Stat..
Pollachi				128,458						
Pomona (CA)										298,531
Pondicherry				726,824						
Ponta Grossa	608,117									
Pontianak					735,864					
Porbandar				330,433						
Port Said			1,042,938							
Port St. Lucie (..										164,603
Portland (OR)										2,696,035
Porto Alegre	2,818,702									
Porto Seguro	184,318									
Porto Velho	761,734									
Portsmouth									442,252	
Portsmouth (V..										100,565
Pouso Alegre	238,436									
Praia Grande	463,310									
Presidente Pru..	403,423									
Preston									264,601	
Probolinggo					385,796					
Proddatur				150,309						
Providence (RI)										1,526,208
Provo (UT)										521,334
Pudukkottai				109,217						
Pueblo (CO)										332,067
Pulandian		757,844								
Pune				6,299,109						
Puning		1,856,402								
Puri				157,837						

Sum of Population broken down by Country or Area vs. City. The data is filtered on Year, which ranges from 1996 to 2014. The view is filtered on Country or Area, which keeps 10 members.

## population of cities by year

City	Country or Area									
	Brazil	China	Egypt	India	Indonesia	Japan	Pakistan	Republic of ..	United King..	United Stat..
Purnia				368,898						
Puruliya				113,806						
Putian		443,926								
Puyang		448,290								
Qianan		632,704								
Qianjiang		992,438								
Qidong		1,057,073								
Qingdao		2,720,972								
Qingtongxia		248,640								
Qingyuan		506,680								
Qingzhen		471,305								
Qingzhou		894,468								
Qinhuangdao		817,487								
Qinyang		446,404								
Qinzhou		1,035,504								
Qionghai		449,845								
Qionglai		631,577								
Qiongsan		678,149								
Qiqihaer		1,540,089								
Qitaihe		486,704								
Qixia		651,357								
Quanzhou		1,192,286								
Queimados	275,924									
Quetta							565,137			
Qufu		625,313								
Qujing		648,956								
Quthbullapur				231,108						
Quzhou		286,271								

Sum of Population broken down by Country or Area vs. City. The data is filtered on Year, which ranges from 1996 to 2014. The view is filtered on Country or Area, which keeps 10 members.

## population of cities by year

City	Country or Area									
	Brazil	China	Egypt	India	Indonesia	Japan	Pakistan	Republic of ..	United King..	United Stat..
Rae Bareli				169,333						
Rahimyar Khan							233,537			
Raichur				207,421						
Raiganj				340,259						
Raigarh				227,062						
Raipur				1,305,860						
Rajahmundry				728,867						
Rajapalayam				122,307						
Rajarhat Gopal..				271,811						
Rajendranagar				143,240						
Rajkot				1,970,491						
Rajnandgaon				143,770						
Rajpur Sonarpur				336,707						
Raleigh (NC)										1,221,512
Ramadan			125,920							
Ramagundam				474,286						
Ramgarh				110,496						
Rampur				281,494						
Ranaghat				145,285						
Ranchi				1,710,588						
Rancho Cucam..										293,012
Raniganj				111,116						
Ratlam				456,621						
Raurkela				709,861						
Raurkela Indus..				206,693						
Rawalpindi							1,409,768			
Reading/Wokin..									369,804	
Recife	3,075,408									

Sum of Population broken down by Country or Area vs. City. The data is filtered on Year, which ranges from 1996 to 2014. The view is filtered on Country or Area, which keeps 10 members.



## population of cities by year

City	Country or Area									
	Brazil	China	Egypt	India	Indonesia	Japan	Pakistan	Republic of ..	United King..	United Stat..
Renfrewshire									172,867	
Renhuai		520,759								
Reno (NV)										709,390
Renqiu		768,900								
Resende	190,179									
Rewa				183,274						
Rewari				100,684						
Ribeirao das N..	428,607									
Ribeirao Pires	190,728									
Ribeirao Prêto	1,193,780									
Richmond (CA)										103,701
Richmond (VA)										1,220,840
Rio Branco	617,090									
Rio Claro	360,333									
Rio das Ostras	199,810									
Rio de Janeiro	12,640,892									
Rio Grande	367,883									
Rio Verde	324,201									
Rishra				113,305						
Riverside (CA)										2,065,853
Rizhao		1,148,190								
Robertson Pet				298,508						
Rochester (MN)										106,769
Rochester (NY)										1,124,734
Rockford (IL)										573,400
Rohtak				581,384						
Rondonópolis	332,077									
Rongcheng		732,147								

Sum of Population broken down by Country or Area vs. City. The data is filtered on Year, which ranges from 1996 to 2014. The view is filtered on Country or Area, which keeps 10 members.

## population of cities by year

City	Country or Area									
	Brazil	China	Egypt	India	Indonesia	Japan	Pakistan	Republic of ..	United King..	United Stat..
Roorkee				115,278						
Roseville (CA)										118,788
Rugao		1,362,533								
Ruian		1,207,788								
Ruichang		398,844								
Ruijin		535,499								
Ruili		155,210								
Rushan		580,326								
Ruzhou		923,245								
S.A.S. Nagar (..				123,484						
Sabára	167,289									
Sacheon								111,078		
Sacramento (C..										2,267,004
Sadiqabad							144,391			
Saga						946,311				
Sagamihara						3,194,512				
Sagar				541,055						
Saharanpur				455,754						
Saharasa				125,167						
Sahiwal							208,778			
Saijo						225,462				
Saitama						4,518,225				
Sakado						101,700				
Sakai						4,051,752				
Sakata						312,525				
Saku						201,014				
Sakura						859,571				
Salatiga					323,245					

Sum of Population broken down by Country or Area vs. City. The data is filtered on Year, which ranges from 1996 to 2014. The view is filtered on Country or Area, which keeps 10 members.

## population of cities by year

City	Country or Area									
	Brazil	China	Egypt	India	Indonesia	Japan	Pakistan	Republic of ..	United King..	United Stat..
Salem				1,448,198						
Salem (OR)										498,790
Salinas (CA)										480,674
Salt Lake City (..										1,255,833
Salto	209,376									
Salvador	5,349,846									
Samarinda					1,233,164					
Sambalpur				380,112						
Sambhal				182,478						
San Antonio (TX)										3,799,607
San Bernardino..										395,325
San Buenavent..										207,349
San Diego (CA)										5,205,238
San Francisco (..										4,577,737
San Jose (CA)										3,379,197
Sanda						567,245				
Sangju								116,493		
Sangli-Miraj-Ku..				884,555						
Sanhe		456,882								
Sanjo						207,041				
Sanmenxia		288,746								
Sanming		337,105								
Sano						245,175				
Sanshui		440,119								
Santa Ana (CA)										662,505
Santa Bárbara ..	357,192									
Santa Clara (CA)										218,829
Santa Clarita (..										497,889

Sum of Population broken down by Country or Area vs. City. The data is filtered on Year, which ranges from 1996 to 2014. The view is filtered on Country or Area, which keeps 10 members.

## population of cities by year

City	Country or Area									
	Brazil	China	Egypt	India	Indonesia	Japan	Pakistan	Republic of ..	United King..	United Stat..
Santa Cruz do S..	208,081									
Santa Luzia (Mi..	274,565									
Santa Maria	494,890									
Santa Rita	205,037									
Santa Rosa (CA)										600,818
Santana	195,620									
Santana de Par..	217,626									
Santarém	421,501									
Santipur				138,235						
Santo André	1,244,945									
Santos	838,172									
Sanya		482,296								
Sao Bernardo d..	1,489,125									
Sao Caetano do..	298,526									
Sao Carlo	329,825									
Sao Gonçalo	1,336,272									
Sao Joao de Me..	693,012									
Sao José	233,305									
Sao José de Rib..	73,687									
Sao José do Rio..	755,982									
Sao José dos C..	1,150,620									
Sao José dos Pi..	437,415									
Sao Leopoldo	426,476									
São Lourenço d..	188,967									
Sao Luís	1,917,090									
São Mateus	154,366									
Sao Paulo	11,258,237									
Sao Vicente	663,634									

Sum of Population broken down by Country or Area vs. City. The data is filtered on Year, which ranges from 1996 to 2014. The view is filtered on Country or Area, which keeps 10 members.

## population of cities by year

City	Country or Area									
	Brazil	China	Egypt	India	Indonesia	Japan	Pakistan	Republic of ..	United King..	United Stat..
Sapporo						9,325,035				
Sapucaia do Sul	260,938									
Sargodha							458,440			
Sasaram				131,172						
Sasebo						1,229,315				
Satara				108,048						
Satna				454,771						
Satsumasendai						102,370				
Savannah (GA)										476,682
Sawai Madhop..				101,997						
Sayama						797,244				
Scottish Borders									106,764	
Scottsdale (AZ)										420,090
Seattle (WA)										3,884,239
Secunderabad				206,102						
Semarang					2,908,853					
Sendai						5,125,881				
Seongnam									914,590	
Seosan									143,154	
SEOUL									99,905,812	
Serampore				197,857						
Serilingampalle				153,364						
Serra	518,966									
Sertaozinho	210,556									
Sete Lagoas	417,803									
Seto						659,961				
Shahe		474,260								
Shahjahanpur				618,547						

Sum of Population broken down by Country or Area vs. City. The data is filtered on Year, which ranges from 1996 to 2014. The view is filtered on Country or Area, which keeps 10 members.

## population of cities by year

City	Country or Area									
	Brazil	China	Egypt	India	Indonesia	Japan	Pakistan	Republic of ..	United King..	United Stat..
Shakkarpur							134,883			
Shanghai		14,348,535								
Shangqiu		1,428,983								
Shangrao		327,703								
Shangyu		722,523								
Shangzhi		582,764								
Shangzhou		530,883								
Shantou		1,270,112								
Shanwei		409,677								
Shaoguan		535,979								
Shaowu		288,401								
Shaoxing		633,118								
Shaoyang		607,868								
Shebin-El-Kom			333,906							
Sheffield									640,720	
Sheikhu Pura							280,263			
Shengzhou		671,221								
Shenyang		5,303,053								
Shenzhen		7,008,831								
Shenzhou		568,558								
Shibata						205,836				
Shifang		432,579								
Shihezi		590,115								
Shijiazhuang		1,969,975								
Shillong				400,529						
Shimada						100,276				
Shimizu						236,818				
Shimla				287,530						

Sum of Population broken down by Country or Area vs. City. The data is filtered on Year, which ranges from 1996 to 2014. The view is filtered on Country or Area, which keeps 10 members.

## population of cities by year

City	Country or Area									
	Brazil	China	Egypt	India	Indonesia	Japan	Pakistan	Republic of ..	United King..	United Stat..
Shimoga				274,352						
Shimonoseki						1,320,426				
Shishi		498,786								
Shishou		602,649								
Shivapuri				146,892						
Shiyan		589,824								
Shizuishan		314,296								
Shizuoka						3,292,282				
Shouguang		1,081,991								
Shreveport (LA)										674,669
Shuangcheng		749,182								
Shuangliao		404,499								
Shuangyashan		487,294								
Shubra-El-Khe..			1,896,345							
Shulan		660,065								
Shunan						611,346				
Shunde		1,694,152								
Shuozhou		563,896								
Sialkote							421,502			
Sihui		409,804								
Sikar				371,248						
Silchar				326,304						
Siliguri				472,374						
Simao		230,834								
Simi Valley (CA)										347,933
Simoes Filho	211,622									
Singrauli				185,190						
Sinop	187,506									

Sum of Population broken down by Country or Area vs. City. The data is filtered on Year, which ranges from 1996 to 2014. The view is filtered on Country or Area, which keeps 10 members.

## population of cities by year

City	Country or Area									
	Brazil	China	Egypt	India	Indonesia	Japan	Pakistan	Republic of ..	United King..	United Stat..
Sioux Falls (SD)										402,132
Siping		492,841								
Sirsa				160,735						
Sitapur				151,908						
Sivakasi				121,358						
Siwan				109,919						
Slough									141,848	
Sobral	313,663									
Sohag			360,549							
Soka						1,170,642				
Solapur				872,478						
Songyuan		538,469								
Songzi		859,941								
Sonipat				440,048						
Sorocaba	1,161,242									
South Ayrshire									112,097	
South Bend (IN)										485,455
South Dum Dum				392,444						
South Lanarksh..									302,216	
Southampton									304,400	
Southend									269,415	
Southport/For..									115,882	
Spokane (WA)										739,403
Spring Valley (..										178,395
Springfield (IL)										381,220
Springfield (MA)										878,752
Springfield (MO)										526,082
Srikakulam				227,225						

Sum of Population broken down by Country or Area vs. City. The data is filtered on Year, which ranges from 1996 to 2014. The view is filtered on Country or Area, which keeps 10 members.



## population of cities by year

City	Country or Area									
	Brazil	China	Egypt	India	Indonesia	Japan	Pakistan	Republic of ..	United King..	United Stat..
Srinagar				1,886,650						
St. Albans/Hatf..									114,710	
St. Louis (MO)										2,745,145
St. Paul (MN)										572,219
St. Petersburg ..										493,001
Stamford (CT)										239,726
Sterling Height..										254,170
Stockton (CA)										848,870
Suez			929,662							
Suihua		800,207								
Suining		1,355,388								
Suita						1,763,327				
Suizhou		1,598,752								
Sukabumi					579,054					
Sukkur							335,551			
Sultan Pur Maj..				164,426						
Sultanpur				100,065						
Sumaré	336,166									
Suncheon								265,930		
Sunderland									182,974	
Sunnyvale (CA)										271,841
Sunrise Manor ..										189,372
Suqian		244,651								
Surabaya					5,376,993					
Surakarta					1,005,734					
Surat				5,245,449						
Surendranagar..				156,161						
Surprise (AZ)										117,517

Sum of Population broken down by Country or Area vs. City. The data is filtered on Year, which ranges from 1996 to 2014. The view is filtered on Country or Area, which keeps 10 members.

## population of cities by year

City	Country or Area									
	Brazil	China	Egypt	India	Indonesia	Japan	Pakistan	Republic of ..	United King..	United Stat..
Susano	405,243									
Suwon (Puwan)								946,704		
Suzhou (Anhui)		1,601,181								
Suzhou (Jiangs..		1,344,709								
Suzuka						960,779				
Swansea									270,506	
Swindon									155,432	
Syracuse (NY)										694,743
Taboao da Serra	489,056									
Tacheng		149,210								
Tachikawa						856,174				
Tacoma (WA)										391,953
Tadepalligudem				102,622						
Tai'an		1,538,211								
Taicang		515,063								
Taishan		948,716								
Taixing		1,235,454								
Taiyuan		2,558,382								
Taizhou (Jiang..		607,660								
Taizhou (Zhejia..		1,491,963								
Tajimi						528,351				
Takamatsu						1,760,147				
Takaoka						855,669				
Takarazuka						1,096,260				
Takasaki						1,342,068				
Takatsuki						1,774,254				
Tallahassee (FL)										536,260
Tama						731,709				

Sum of Population broken down by Country or Area vs. City. The data is filtered on Year, which ranges from 1996 to 2014. The view is filtered on Country or Area, which keeps 10 members.

## population of cities by year

City	Country or Area									
	Brazil	China	Egypt	India	Indonesia	Japan	Pakistan	Republic of ..	United King..	United Stat..
Tambaram				137,933						
Tampa (FL)										2,701,495
Tandoadam							104,907			
Tangerang					3,250,196					
Tangshan		1,711,311								
Tanjung Balai					288,342					
Tanta			795,747							
Taonan		441,096								
Tatuí	204,512									
Taubaté	504,722									
Tebing Tinggi					279,796					
Teesside									365,323	
Tegal					478,275					
Teixeira de Frei..	257,669									
Telford									138,241	
Temecula (CA)										100,097
Tempe (AZ)										320,344
Tenali				153,756						
Tengzhou		1,548,817								
Teófilo Otoni	215,697									
Teresina	1,535,118									
Teresópolis	280,388									
Tezpur				105,377						
Thane				1,262,551						
Thanesar				242,006						
Thanet									119,144	
Thanjavur				215,314						
The Medway T..									231,659	

Sum of Population broken down by Country or Area vs. City. The data is filtered on Year, which ranges from 1996 to 2014. The view is filtered on Country or Area, which keeps 10 members.

## population of cities by year

City	Country or Area									
	Brazil	China	Egypt	India	Indonesia	Japan	Pakistan	Republic of ..	United King..	United Stat..
The Potteries									362,403	
Thiruvanantha..				1,634,618						
Thoothukkudi (..				459,469						
Thornton (CO)										118,772
Thousand Oaks..										454,678
Thrissur				647,648						
Tianchang		590,745								
Tianjin		7,499,181								
Tianmen		1,613,739								
Tianshui		1,146,986								
Tiefa		239,636								
Tieli		354,601								
Tieling		433,799								
Timon	269,960									
Tinsukia				108,123						
Tiruchchirappa..				1,618,420						
Tirunelveli				845,183						
Tirupati				531,723						
Tiruppur				895,369						
Tiruvannamalai				130,567						
Tiruvottiyur				212,281						
Titagarh				124,213						
Tochigi						139,262				
Toda						574,446				
Tokai						416,079				
Tokorozawa						1,680,626				
Tokushima						1,335,595				
Tokuyama						104,672				

Sum of Population broken down by Country or Area vs. City. The data is filtered on Year, which ranges from 1996 to 2014. The view is filtered on Country or Area, which keeps 10 members.

## population of cities by year

City	Country or Area									
	Brazil	China	Egypt	India	Indonesia	Japan	Pakistan	Republic of ..	United King..	United Stat..
TOKYO						54,878,177				
Toledo	211,903									
Toledo (OH)										1,103,835
Tomakomai						863,506				
Tondabayashi						622,241				
Tongcheng		660,772								
Tongchuan		404,257								
Tonghua		460,148								
Tongjiang		164,595								
Tongliao		793,913								
Tongling		362,477								
Tongren		308,583								
Tongshi		100,836								
Tongxiang		713,399								
Tongyeong								123,842		
Tongzhou		1,371,498								
Tonk				135,689						
Topeka (KS)										392,261
Torbay									110,366	
Toride						220,978				
Torrance (CA)										283,384
Tottori						853,987				
Toyama						1,820,210				
Toyohashi						1,856,048				
Toyokawa						660,044				
Toyonaka						1,945,051				
Toyota						1,904,102				
Três Lagoas	193,410									

Sum of Population broken down by Country or Area vs. City. The data is filtered on Year, which ranges from 1996 to 2014. The view is filtered on Country or Area, which keeps 10 members.

## population of cities by year

City	Country or Area									
	Brazil	China	Egypt	India	Indonesia	Japan	Pakistan	Republic of ..	United King..	United Stat..
Trindade	200,212									
Tsu						943,251				
Tsuchiura						684,249				
Tsukuba						975,348				
Tsuruoka						379,635				
Tsuyama						217,357				
Tucson (AZ)										1,727,240
Tulsa (OK)										1,343,284
Tulufan		251,652								
Tumen		132,368								
Tumkur				248,929						
Tyneside									879,996	
Ubá	191,617									
Ube						872,086				
Uberaba	578,752									
Uberlândia	1,171,368									
Udaipur				389,438						
Udupi				240,236						
Ueda						659,695				
Uijeongbu (Euj..								355,380		
Uji						946,823				
Ujjain				861,589						
Ulhasnagar				473,731						
Ulsan								10,827,779		
Uluberia				202,135						
Umuarama	183,560									
Unnao				144,662						
Uppal Kalan				117,217						

Sum of Population broken down by Country or Area vs. City. The data is filtered on Year, which ranges from 1996 to 2014. The view is filtered on Country or Area, which keeps 10 members.

## population of cities by year

City	Country or Area									
	Brazil	China	Egypt	India	Indonesia	Japan	Pakistan	Republic of ..	United King..	United Stat..
Urasoe						528,662				
Urawa						484,845				
Urayasu						749,830				
Urban Honolulu..										1,427,095
Uruguaiana	233,692									
Uruma						230,514				
Urumqi		1,753,298								
Utsunomiya						2,313,898				
Uttarpara Kotr..				150,363						
Vadakara				124,083						
Vadodara				2,797,272						
Valinhos	203,252									
Vallejo (CA)										391,669
Valparaíso de ..	265,964									
Valsad				145,592						
Vancouver (WA)										305,351
Vaniyambadi				103,950						
Varanasi				2,295,879						
Varginha	238,122									
Varzea Grande	432,773									
Varzea Paulista	214,178									
Vasai				174,396						
Vejalpur				113,445						
Vellore				563,976						
Veraval				299,389						
Vespasiano	209,054									
Viamao	312,696									
Victorville City ..										115,903

Sum of Population broken down by Country or Area vs. City. The data is filtered on Year, which ranges from 1996 to 2014. The view is filtered on Country or Area, which keeps 10 members.

## population of cities by year

City	Country or Area									
	Brazil	China	Egypt	India	Indonesia	Japan	Pakistan	Republic of ..	United King..	United Stat..
Vidisha				125,453						
Vijayawada				1,890,800						
Vila Velha	584,347									
Virar				118,928						
Virginia Beach ..										2,257,690
Visakhapatnam				2,328,842						
Visalia (CA)										124,442
Vitória	539,330									
Vitória da Conq..	534,999									
Vitória de Sant..	224,971									
Vizianagarm				370,452						
Volta Redonda	515,372									
Votorantim	209,318									
Waco (TX)										391,729
Wadhwan				219,585						
Wafangdian		956,063								
Wah Cantonme..							198,891			
Wakayama						1,895,509				
Wanning		513,604								
Wanyuan		536,685								
Warangal				1,109,852						
Wardha				111,118						
Warren (MI)										272,303
Warrington									158,195	
WASHINGTON ..										5,107,702
Waterbury (CT)										406,663
Weifang		1,380,300								
Weihai		609,219								

Sum of Population broken down by Country or Area vs. City. The data is filtered on Year, which ranges from 1996 to 2014. The view is filtered on Country or Area, which keeps 10 members.



## population of cities by year

City	Country or Area									
	Brazil	China	Egypt	India	Indonesia	Japan	Pakistan	Republic of ..	United King..	United Stat..
Weihui		464,371								
Weinan		888,866								
Wenchang		509,271								
Wendeng		675,061								
Wenling		1,162,783								
Wenzhou		1,915,548								
West Covina (C..										211,178
West Jordan (U..										103,712
West Lothian									158,714	
West Midlands									2,284,093	
West Valley Cit..										238,376
West Yorkshire									1,499,465	
Westminster (..										207,054
Wichita (KS)										1,148,953
Wichita Falls (T..										208,750
Wigan									166,840	
Wilmington (NC)										106,476
Winston-Salem..										714,683
Wonju								268,352		
Worcester (MA)										783,575
Wuan		720,196								
Wuchang		888,782								
Wuchuan		822,482								
Wudalianchi		338,689								
Wugang (Hena..		313,089								
Wugang (Huna..		694,847								
Wuhai		427,553								
Wuhan		8,312,700								

Sum of Population broken down by Country or Area vs. City. The data is filtered on Year, which ranges from 1996 to 2014. The view is filtered on Country or Area, which keeps 10 members.

## population of cities by year

City	Country or Area									
	Brazil	China	Egypt	India	Indonesia	Japan	Pakistan	Republic of ..	United King..	United Stat..
Wuhu		697,197								
Wujiang		857,104								
Wujin		1,420,204								
Wulanhaote		269,162								
Wusu		190,359								
Wuwei		946,506								
Wuxi		1,425,766								
Wuxian		1,128,429								
Wuxue		719,426								
Wuyishan		212,156								
Wuzhong		355,442								
Wuzhou		381,043								
Xi'an		4,481,508								
Xiamen		2,053,070								
Xiangcheng		1,052,468								
Xiangfan		871,388								
Xiangtan		707,783								
Xiangxiang		807,718								
Xianning		567,598								
Xiantao		1,474,078								
Xianyang		953,860								
Xiaogan		883,123								
Xiaoshan		1,233,348								
Xiaoyi		414,154								
Xichang		615,212								
Xifeng		317,669								
Xilinhaote		173,796								
Xingcheng		524,527								

Sum of Population broken down by Country or Area vs. City. The data is filtered on Year, which ranges from 1996 to 2014. The view is filtered on Country or Area, which keeps 10 members.

## population of cities by year

City	Country or Area									
	Brazil	China	Egypt	India	Indonesia	Japan	Pakistan	Republic of ..	United King..	United Stat..
Xinghua		1,441,659								
Xingning		871,507								
Xingping		551,523								
Xingtai		536,282								
Xingyang		619,840								
Xingyi		719,605								
Xinhui		932,425								
Xining		854,466								
Xinji		623,219								
Xinle		439,644								
Xinmi		779,014								
Xinmin		653,719								
Xintai		1,344,395								
Xinxiang		775,941								
Xinyang		1,255,750								
Xinyi (Guangdo..		907,978								
Xinyi (Jiangsu)		962,656								
Xinyu		778,391								
Xinzheng		609,173								
Xinzhou		496,608								
Xishan		1,181,073								
Xuancheng		822,707								
Xuanwei		1,292,825								
Xuchang		373,387								
Xuzhou		1,679,626								
Ya'an		334,475								
Yachiyo						895,465				
Yaizu						622,124				

Sum of Population broken down by Country or Area vs. City. The data is filtered on Year, which ranges from 1996 to 2014. The view is filtered on Country or Area, which keeps 10 members.

## population of cities by year

City	Country or Area									
	Brazil	China	Egypt	India	Indonesia	Japan	Pakistan	Republic of ..	United King..	United Stat..
Yakeshi		405,806								
Yamagata						1,276,367				
Yamaguchi						814,316				
Yamato						1,101,179				
Yamunanagar				496,436						
Yan'an		403,868								
Yancheng		683,663								
Yangchun		840,581								
Yangjiang		538,069								
Yangquan		655,317								
Yangsang								191,975		
Yangzhong		301,672								
Yangzhou		711,993								
Yanji		432,339								
Yanshi		816,026								
Yantai		1,724,404								
Yanzhou		598,387								
Yao						1,366,658				
Yatsushiro						584,347				
Yavatmal				260,511						
Yeongcheon								111,392		
Yeongju								126,507		
Yeosu								303,233		
Yibin		809,099								
Yichang		712,738								
Yicheng		522,835								
Yichun (Heilon..		814,016								
Yichun (Jiangxi)		920,357								

Sum of Population broken down by Country or Area vs. City. The data is filtered on Year, which ranges from 1996 to 2014. The view is filtered on Country or Area, which keeps 10 members.

## population of cities by year

City	Country or Area									
	Brazil	China	Egypt	India	Indonesia	Japan	Pakistan	Republic of ..	United King..	United Stat..
Yidu		385,779								
Yima		136,543								
Yinchuan		807,487								
Yingcheng		650,485								
Yingde		810,446								
Yingko		698,059								
Yingtang		178,406								
Yining		357,519								
Yiwu		912,670								
Yixing		1,164,275								
Yiyang		1,228,881								
Yizheng		610,356								
Yizhou		549,434								
Yogyakarta					822,166					
Yokkaichi						1,492,255				
Yokohama						17,770,974				
Yokosuka						2,134,295				
Yokote						103,652				
Yonago						717,830				
Yongan		334,852								
Yongcheng		1,264,607								
Yongchuan		984,730								
Yongji		421,244								
Yongkang		557,067								
Yongzhou		976,539								
Yonkers (NY)										392,062
York									137,505	
Yuanjiang		700,236								

Sum of Population broken down by Country or Area vs. City. The data is filtered on Year, which ranges from 1996 to 2014. The view is filtered on Country or Area, which keeps 10 members.

## population of cities by year

City	Country or Area									
	Brazil	China	Egypt	India	Indonesia	Japan	Pakistan	Republic of ..	United King..	United Stat..
Yuanping		471,853								
Yucheng		494,301								
Yueyang		912,993								
Yuhang		817,715								
Yulin (Guangxi)		918,229								
Yulin (Shaanxi)		451,337								
Yumen		188,931								
Yuncheng		604,381								
Yunfu		261,636								
Yushu		1,155,670								
Yuxi		409,044								
Yuyao		852,719								
Yuzhou		1,122,669								
Zagazig			570,309							
Zama						515,801				
Zaoyang		1,054,374								
Zaozhuang		1,996,798								
Zengcheng		899,644								
Zhalantun		409,051								
Zhangjiagang		957,223								
Zhangjiajie		453,723								
Zhangjiakou		903,348								
Zhangping		264,757								
Zhangqiu		977,324								
Zhangshu		527,823								
Zhangye		486,688								
Zhangzhou		567,884								
Zhanjiang		1,350,665								

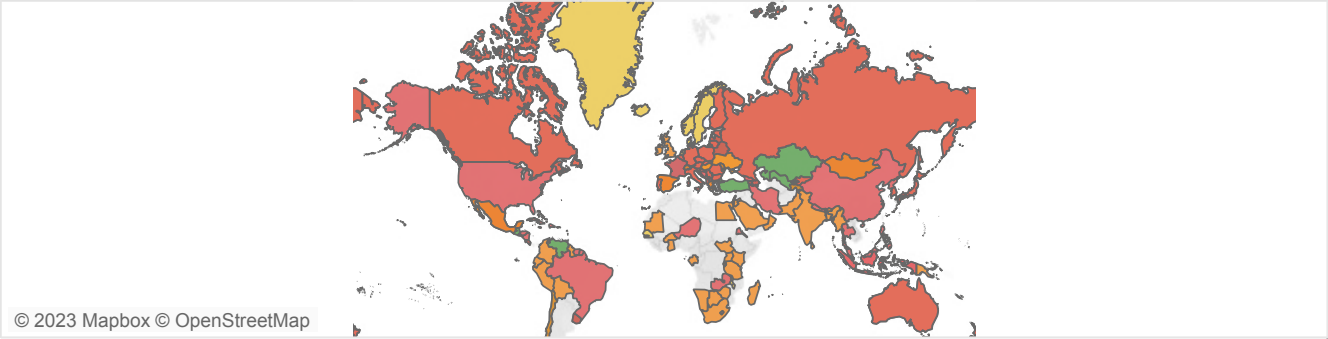
Sum of Population broken down by Country or Area vs. City. The data is filtered on Year, which ranges from 1996 to 2014. The view is filtered on Country or Area, which keeps 10 members.

## population of cities by year

City	Country or Area									
	Brazil	China	Egypt	India	Indonesia	Japan	Pakistan	Republic of ..	United King..	United Stat..
Zhaodong		832,657								
Zhaoqing		507,834								
Zhaotong		727,959								
Zhaoyuan		593,705								
Zhengzhou		2,589,387								
Zhenjiang		695,663								
Zhijiang		508,835								
Zhongshan		2,363,322								
Zhongxiang		1,021,998								
Zhoukou		323,738								
Zhoushan		715,685								
Zhuanghe		835,062								
Zhucheng		1,053,695								
Zhuhai		833,908								
Zhuji		1,070,675								
Zhumadian		338,036								
Zhuozhou		546,754								
Zhuzhou		879,996								
Zibo		2,817,479								
Zigong		1,051,384								
Zixing		351,581								
Ziyang		1,016,034								
Zoucheng		1,101,003								
Zunhua		683,662								
Zunyi		691,694								

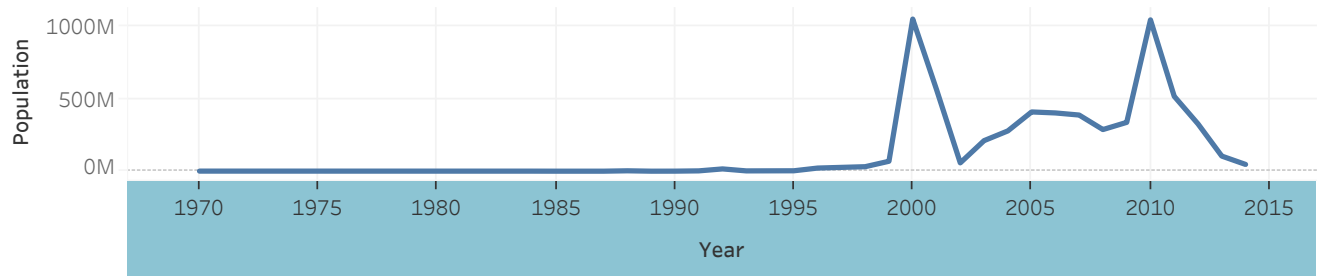
Sum of Population broken down by Country or Area vs. City. The data is filtered on Year, which ranges from 1996 to 2014. The view is filtered on Country or Area, which keeps 10 members.

Record types of countries



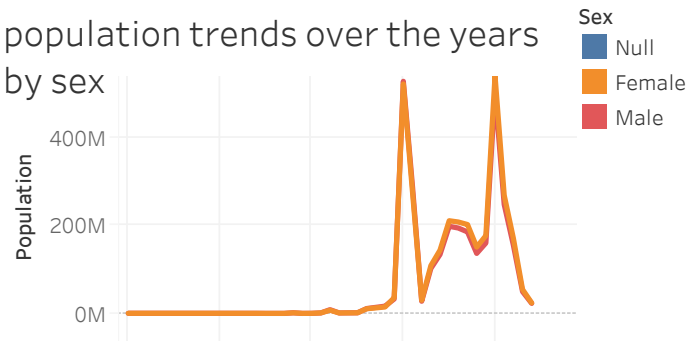
D2

population trends over the years



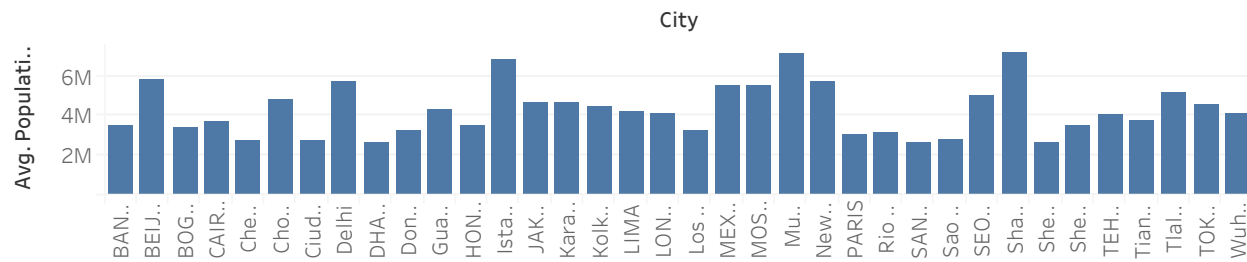


population trends over the years  
by sex

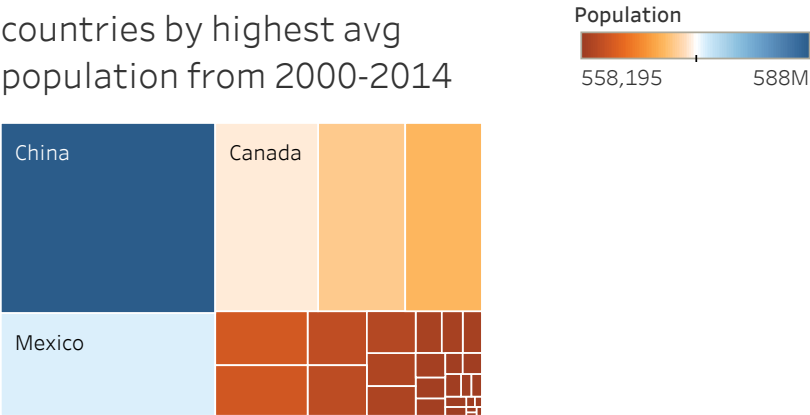


D3

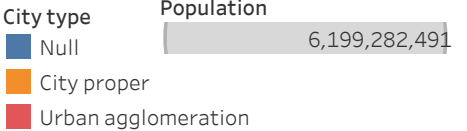
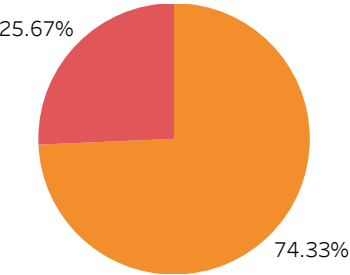
cities with highest average populations



countries by highest avg  
population from 2000-2014



population by city type



D4

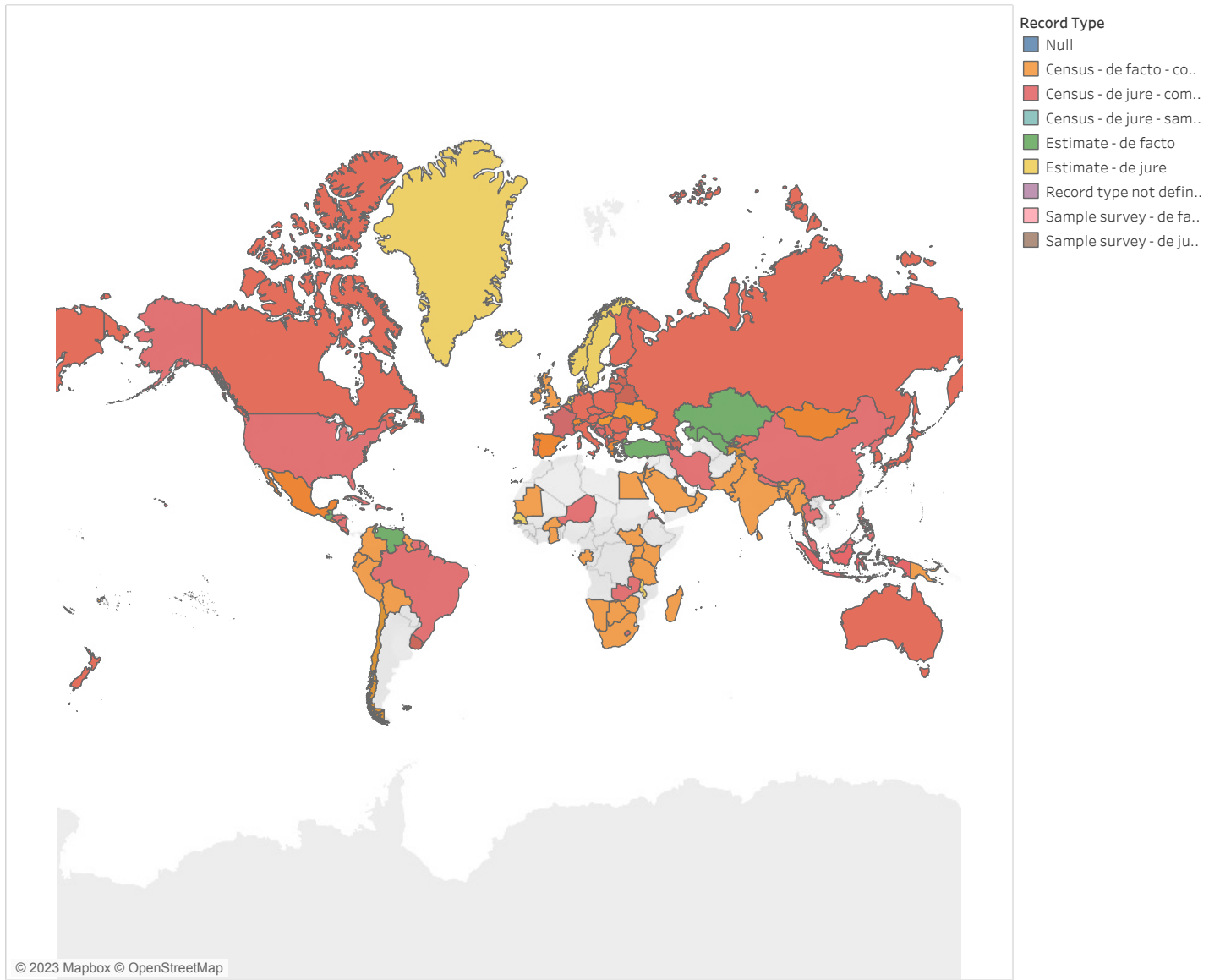
population of cities by year

City	Country or Area								
	Brazil	China	Egypt	India	Indonesia	Japan	Pakistan	Republic of ..	United King..
6th of Octo..			154,093						
Abaeteluba	163,802								
Abbotabad							106,101		
Aberdeen									212,125
Aberdeensh..									226,871
Abiko						654,213			
Abilene (TX)									
Abo Keber			103,175						
Abohar				124,339					
Açailândia	156,474								
Achalpur				107,316					
Acheng		638,894							
Adilabad				238,932					
Adityapur				119,233					
Adoni				319,763					
Agartala				189,998					
Ageo						1,093,308			
Agra				2,606,473					
Aguas Lind..	318,276								
Ahmedabad				8,045,098					
Ahmednagar				655.164					



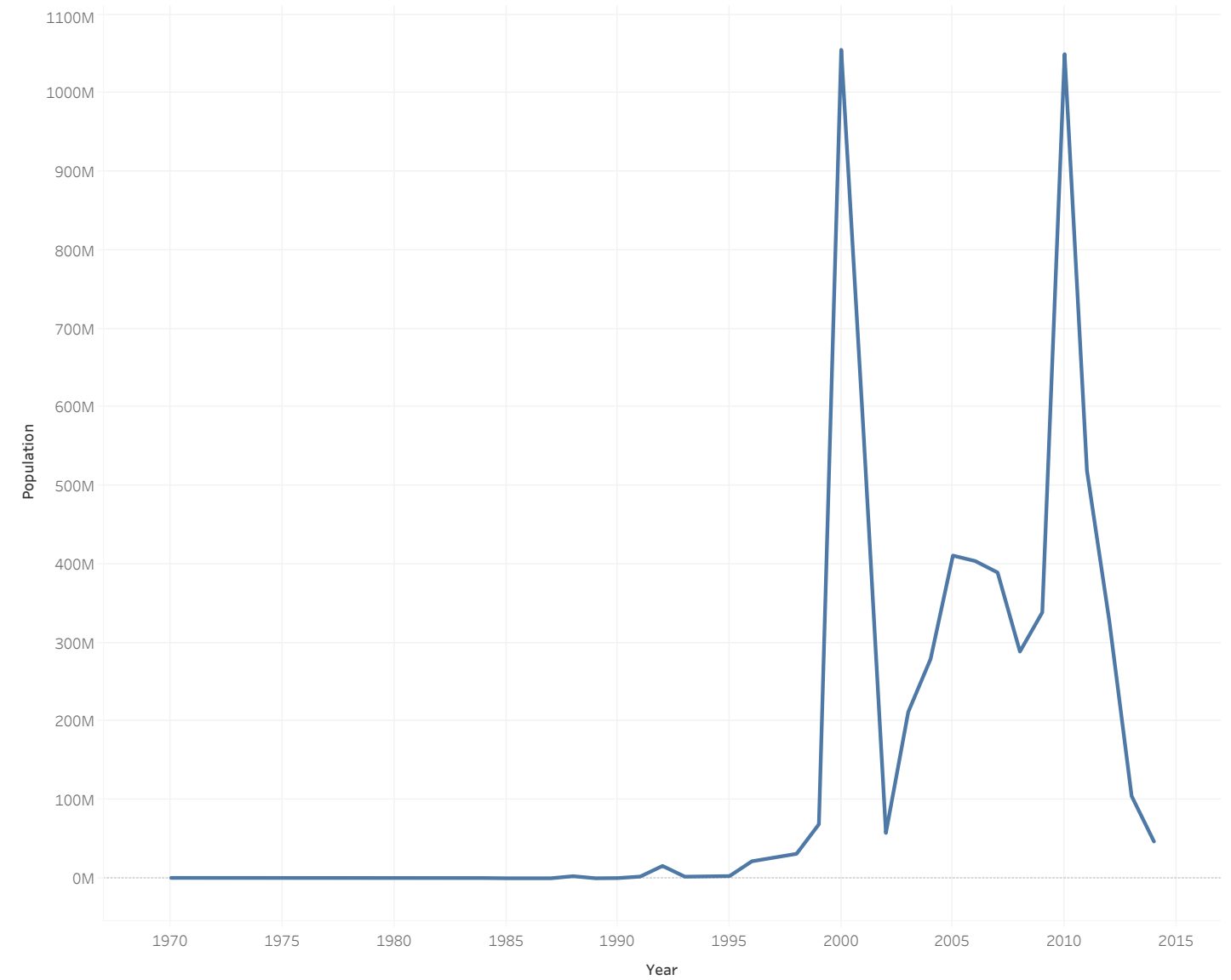
Story 2

This is geographic map, it show all the countries accorting t..	This line graph shows the population trends over the years	This graph compares the trends of male and female	This column chart shows the average population of cities	This tree map shows highest average population of cities	This pie chart demonstrates where does the most of cities	This table de monstates p opu..
---	--	---	--	--	---	---------------------------------



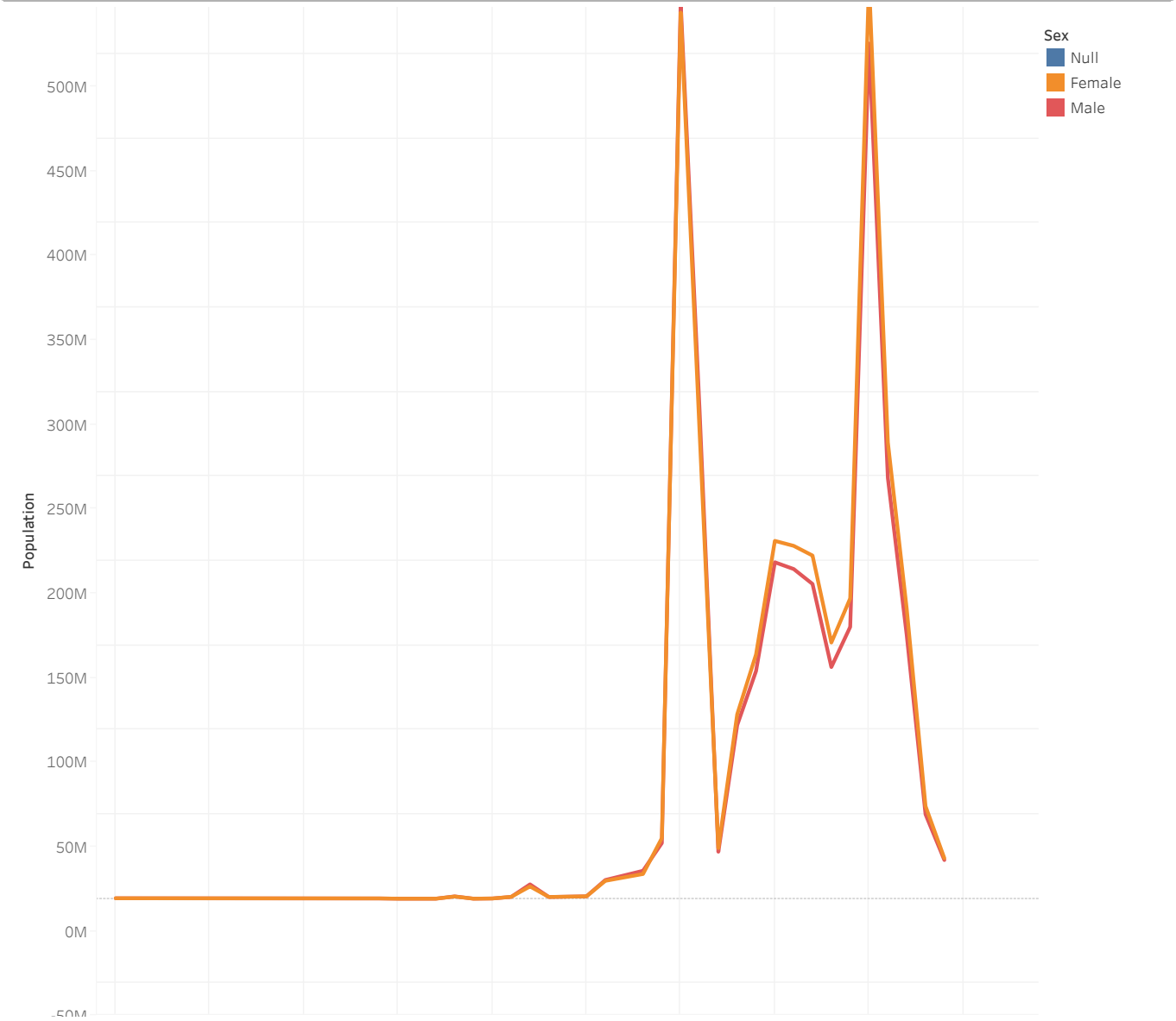
Story 2

- This is geographic map, it show all the countries accorting t..
- This line graph shows the population trends over the years**
- This graph compares the trends of male and female
- This column chart shows the average population of cities
- This tree map shows highest average population of cities
- This pie chart demonstrates where does the most of cities
- This table de monstrates p opu..



Story 2

This is geographic map, it show all the countries accorting t..	This line graph shows the population trends over the years	<b>This graph compares the trends of male and female</b>	This column chart shows the average population of cities	This tree map shows highest average population of cities	This pie chart demonstrates where does the most of cities	This table de monstrates p opu..
---	--	--	--	--	---	----------------------------------



Story 2

This is geographic map, it show all the countries ac..

This line graph shows the population trends over the years

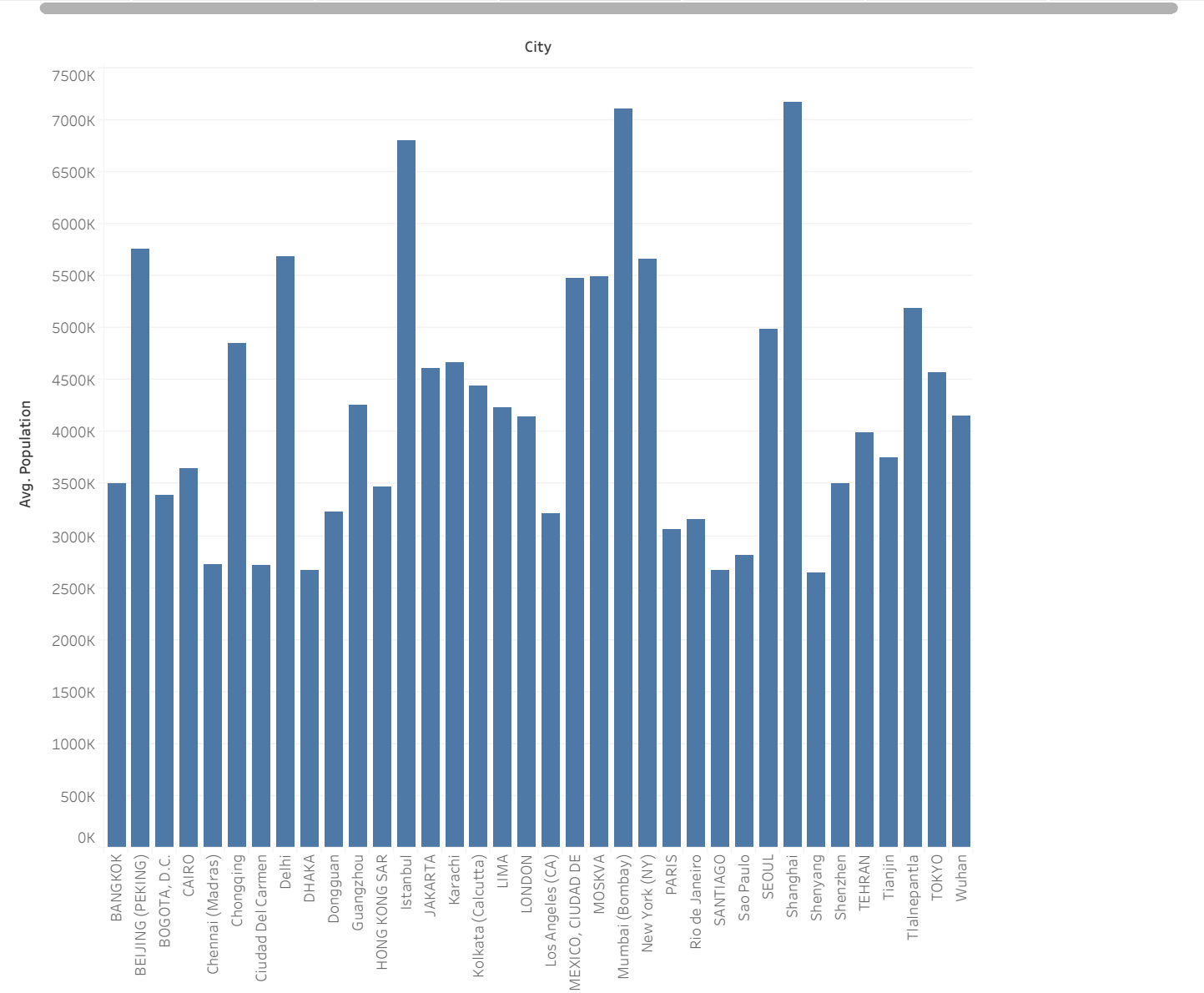
This graph compares the trends of male and female

**This column chart shows the average population of cities**

This tree map shows highest average population of cities

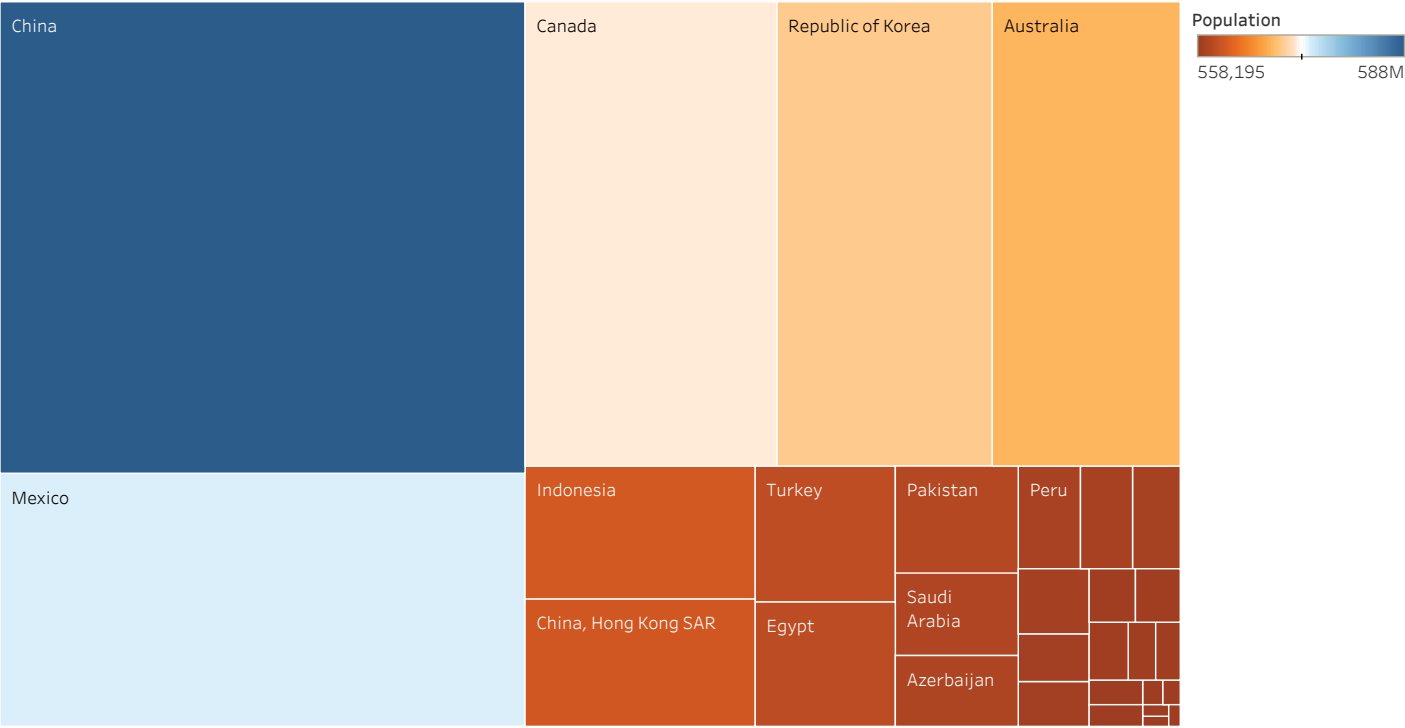
This pie chart demonstrates where does the most of cities

This table demonstrates population of cities



Story 2

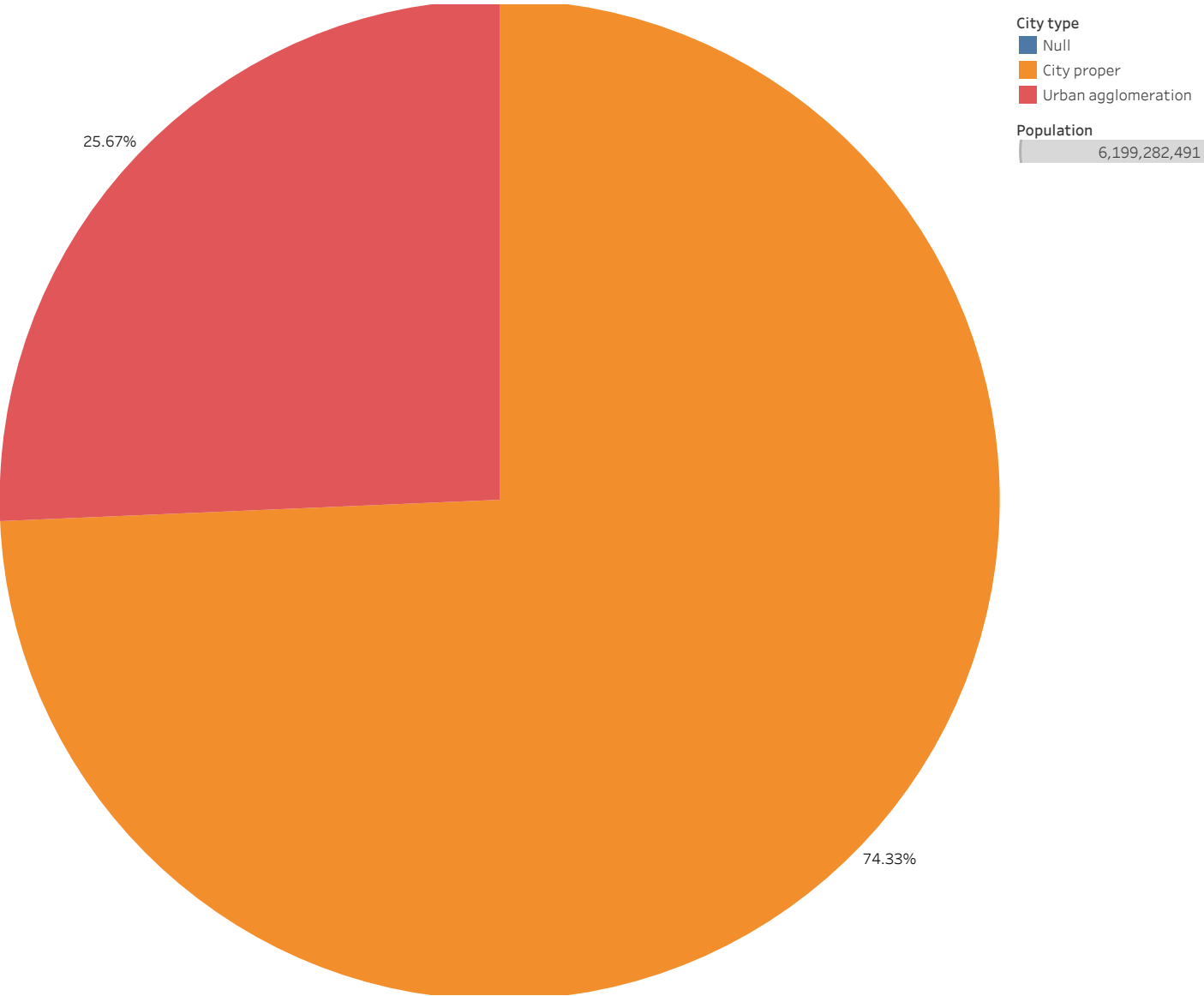
This is geographic map, it show..	This line graph shows the population trends over the years	This graph compares the trends of male and female	This column chart shows the average population of cities	<b>This tree map shows highest average population of cities</b>	This pie chart demonstrates where does the most of cities	This table demonstrates population of cities
-----------------------------------	--	---	--	---	---	--





Story 2

This is geographic map, it show..	This line graph shows the population trends over the years	This graph compares the trends of male and female	This column chart shows the average population of cities	This tree map shows highest average population of cities	<b>This pie chart demonstrates where does the most of cities</b>	This table demonstrates population of cities
-----------------------------------	--	---	--	--	--	--



Story 2

This is geographic map, it show..

This line graph shows the population trends over the years

This graph compares the trends of male and female

This column chart shows the average population of cities

This tree map shows highest average population of cities

This pie chart demonstrates where does the most of cities

This table demonstrates population of cities

City	Country or Area									
	Brazil	China	Egypt	India	Indonesia	Japan	Pakistan	Republic of ..	United King..	United Stat..
6th of October City			154,093							
Abaeteluba	163,802									
Abbotabad							106,101			
Aberdeen									212,125	
Aberdeenshire									226,871	
Abiko						654,213				
Abilene (TX)										232,993
Abo Keber			103,175							
Abohar				124,339						
Açailândia	156,474									
Achalpur				107,316						
Acheng		638,894								
Adilabad				238,932						
Adityapur				119,233						
Adoni				319,763						
Agartala			189,998							
Ageo						1,093,308				
Agra				2,606,473						
Aguas Lindas de Goiás	318,276									
Ahmedabad				8,045,098						
Ahmednagar				655,164						
Aizawl				228,280						
Aizuwakamatsu						599,503				
Ajmer				976,095						
Akashi						1,459,302				
Akeshu		561,822								
Akhmim			101,509							
Akishima						548,294				
Akita						1,610,514				
Akola				400,520						
Akron (OH)										986,399
Al Orizah			100,482							
Alagoinhas	246,366									
Alandur				146,287						
Alappuzha				459,704						
Albuquerque (NM)										1,592,650
Aldershot									243,344	
Aletai		178,510								