

WALMART PROFIT ANALYSIS

Ship Mode  
All

Year  
All

Category  
All

State  
All

07-01-2011 31-12-2014

Sales

\$725.46K

Profit

\$108.42K

Total Qty Sold

12K

Total Product

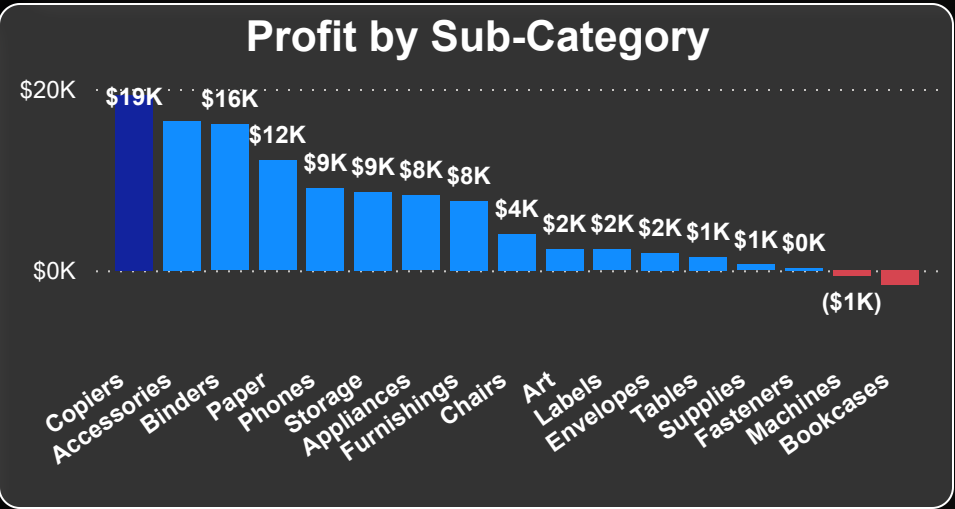
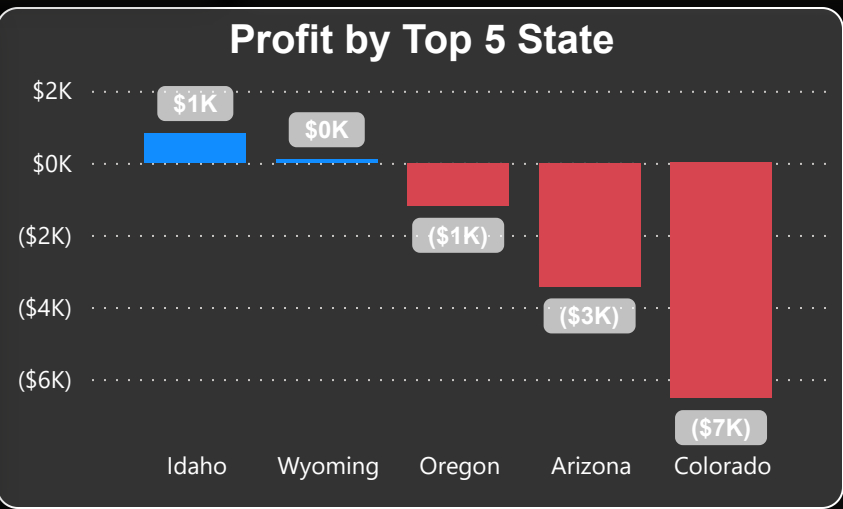
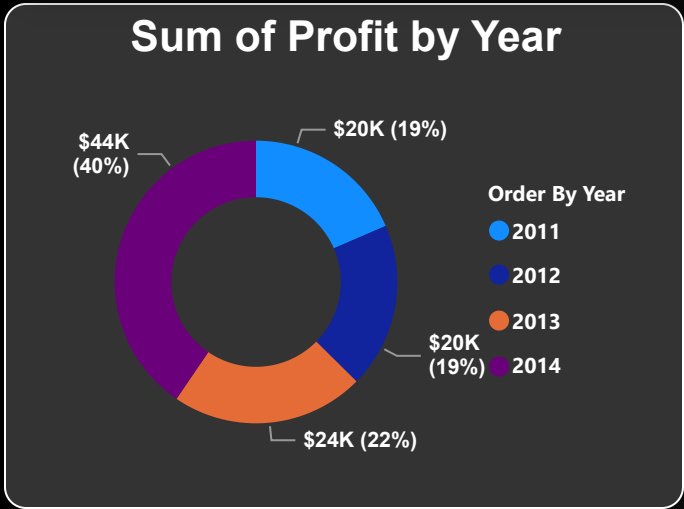
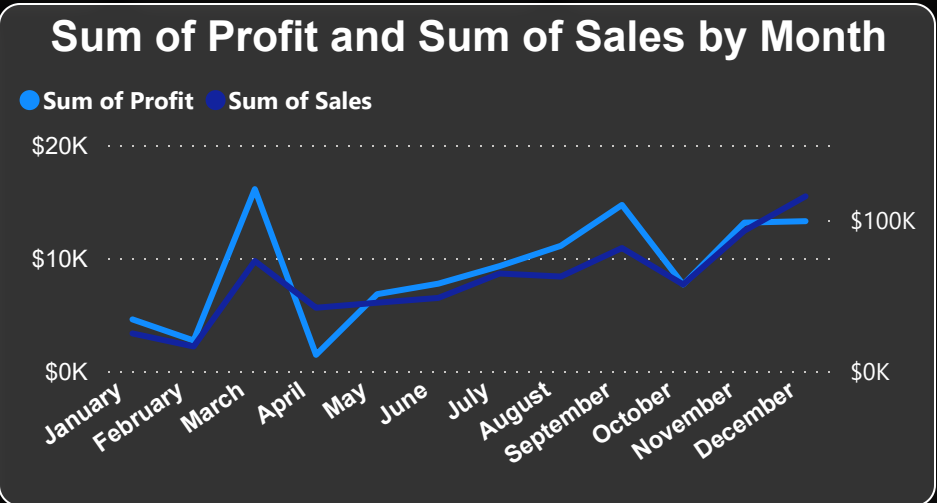
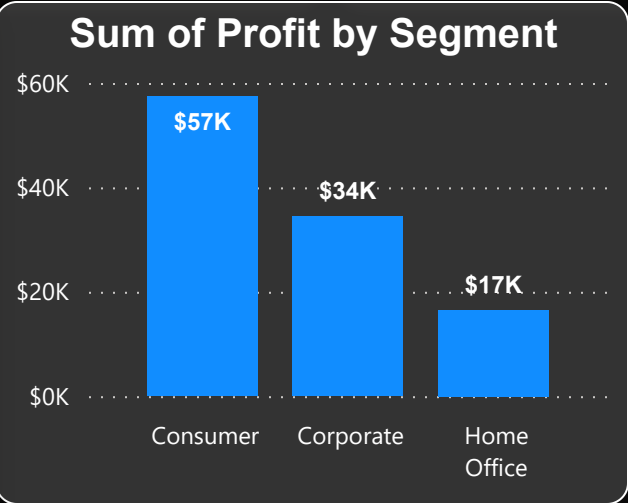
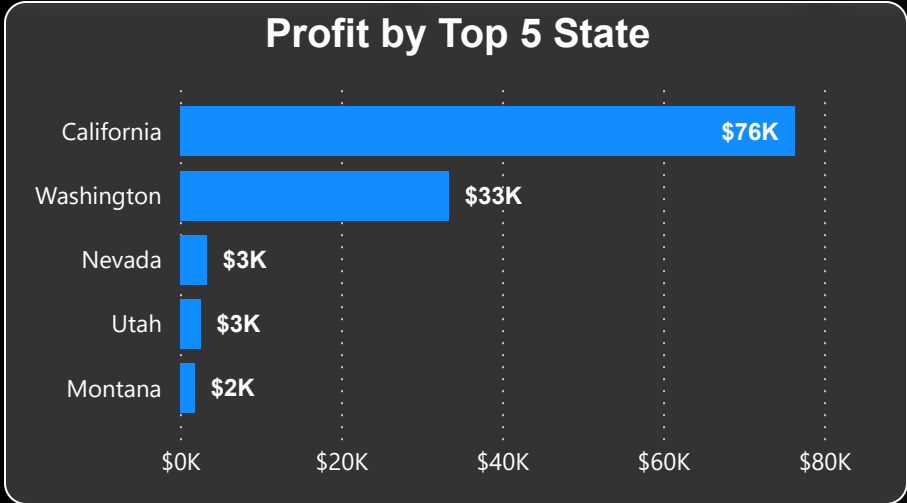
1509

Avg. Shipping Days

4

Total Customers

686



WALMART SALES  
ANALYSIS

Ship Mode

All

Year

All

Category

All

State

All

07-01-2011

31-12-2014

Sales

\$725.46K

Profit

\$108.42K

Total Qty Sold

12K

Total Product

1509

Avg. Shipping

Days

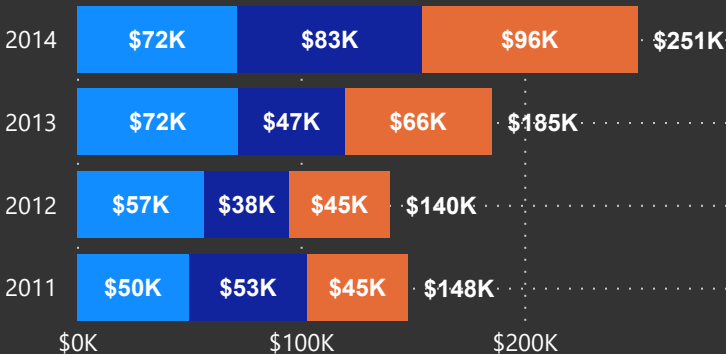
4

Total Customers

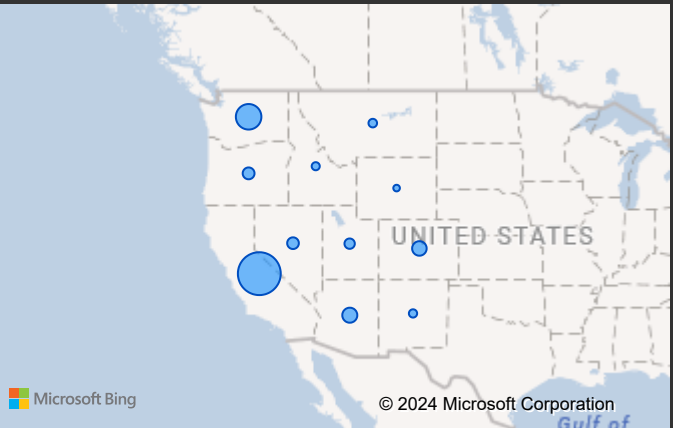
686

Sales by Year and Category

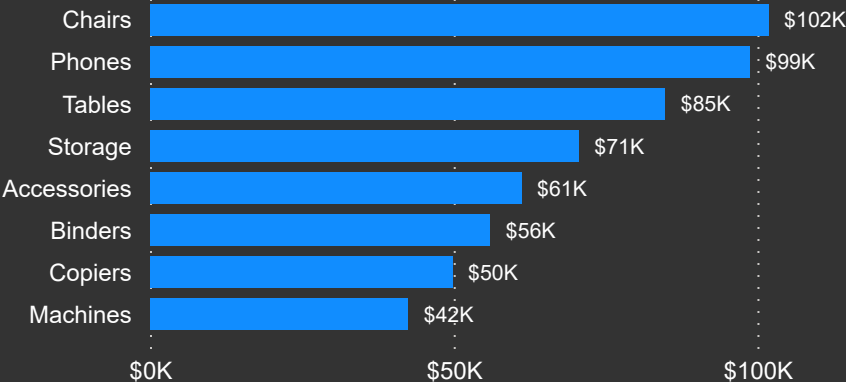
Category Furniture Office Supplies Technology



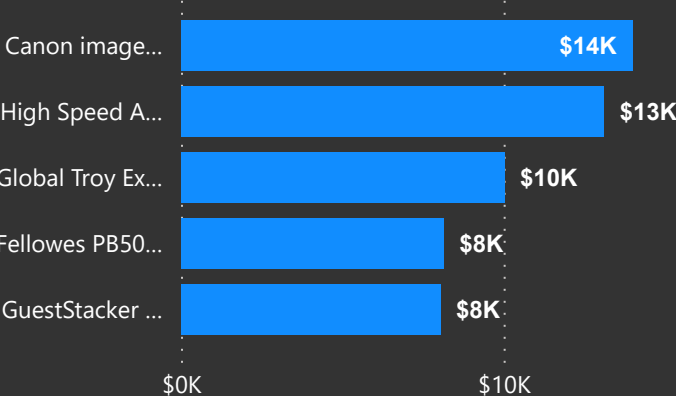
Sum of Sales by State



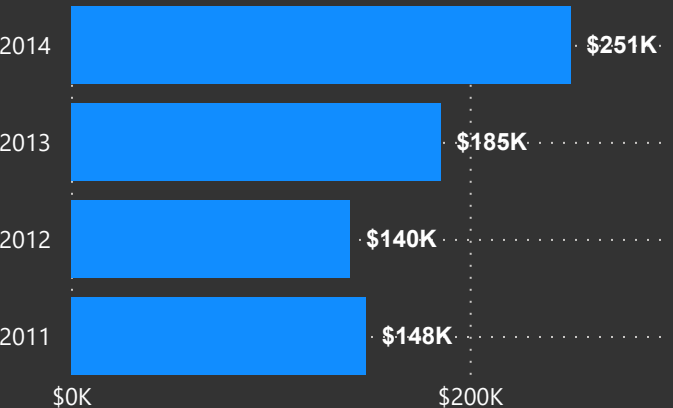
Sales by Sub-Category



Sales by Top 5 Product

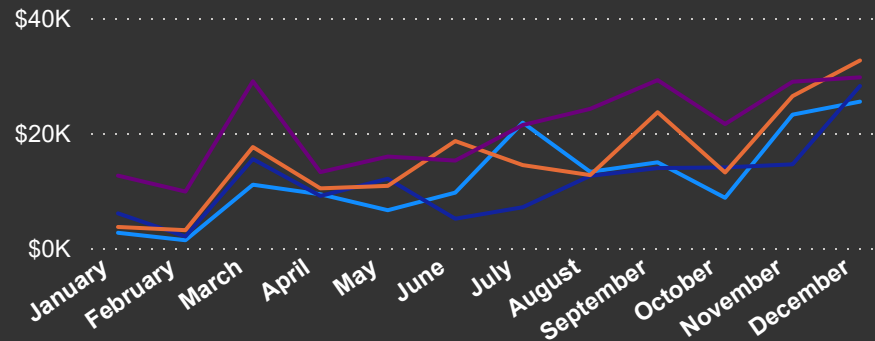


Sales by Year



Sum of Sales by Month and Year

Year 2011 2012 2013 2014



Ship Mode

All

Year

All

Category

All

State

All

07-01-2011

31-12-2014

Sales

\$725.46K

Profit

\$108.42K

Total Qty Sold

12K

Total Product

1509

Avg. Shipping

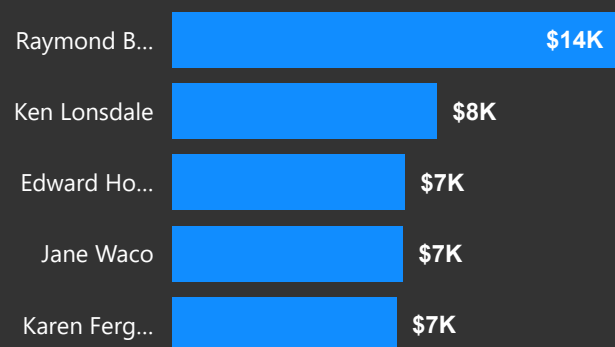
Days

4

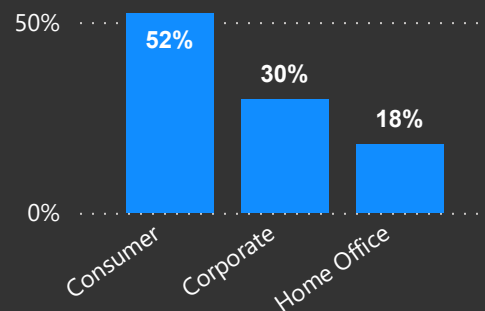
Total Customers

686

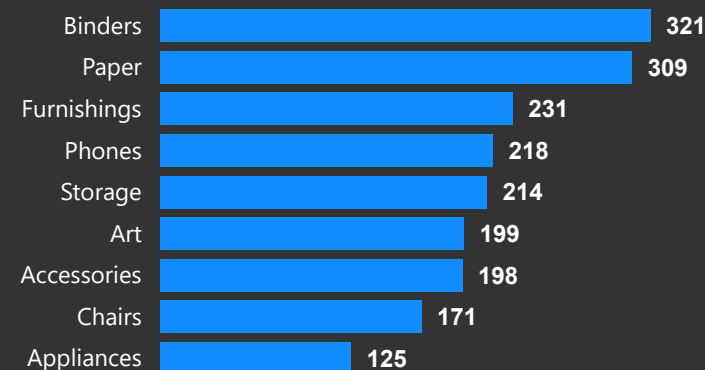
Sales by Top 5 Customer



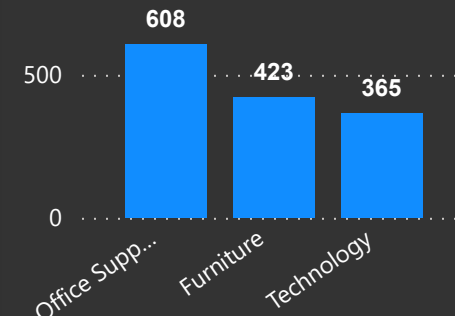
Total Customer by Segment



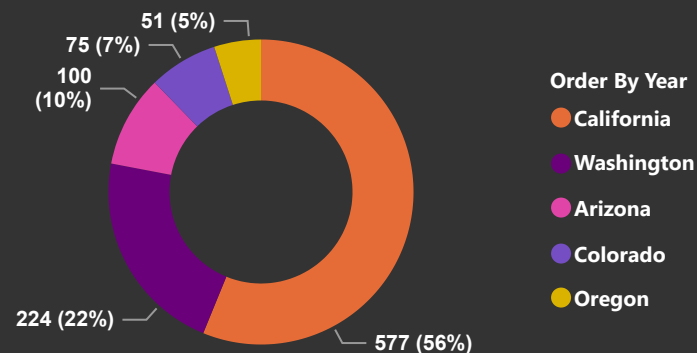
Count of Customer ID by Sub-Category



Total Customer by Category and Year



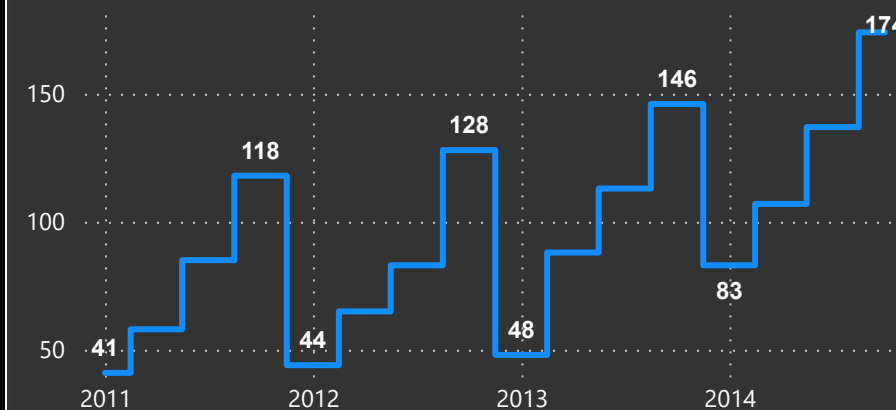
Total customers By Top 5 State



Top 25 Customer By Profit

Customer Name	Sum of Profit	Sum of Quantity
Alan Dominguez	\$1,535.8919	17
Anthony Johnson	\$772.5526	58
Arianne Irving	\$792.8347	65
Christopher Conant	\$965.8569	10
Clay Ludtke	\$890.3416	63
Dan Reichenbach	\$951.533	30

No.Of. Customers by Year





WALMART  
CUSTOMER

Ship Mode

All

Year

All

Category

All

State

All

07-01-2011

31-12-2014

Sales

\$725.46K

Profit

\$108.42K

Total Qty Sold

12K

Total Product

1509

Avg. Shipping

Days

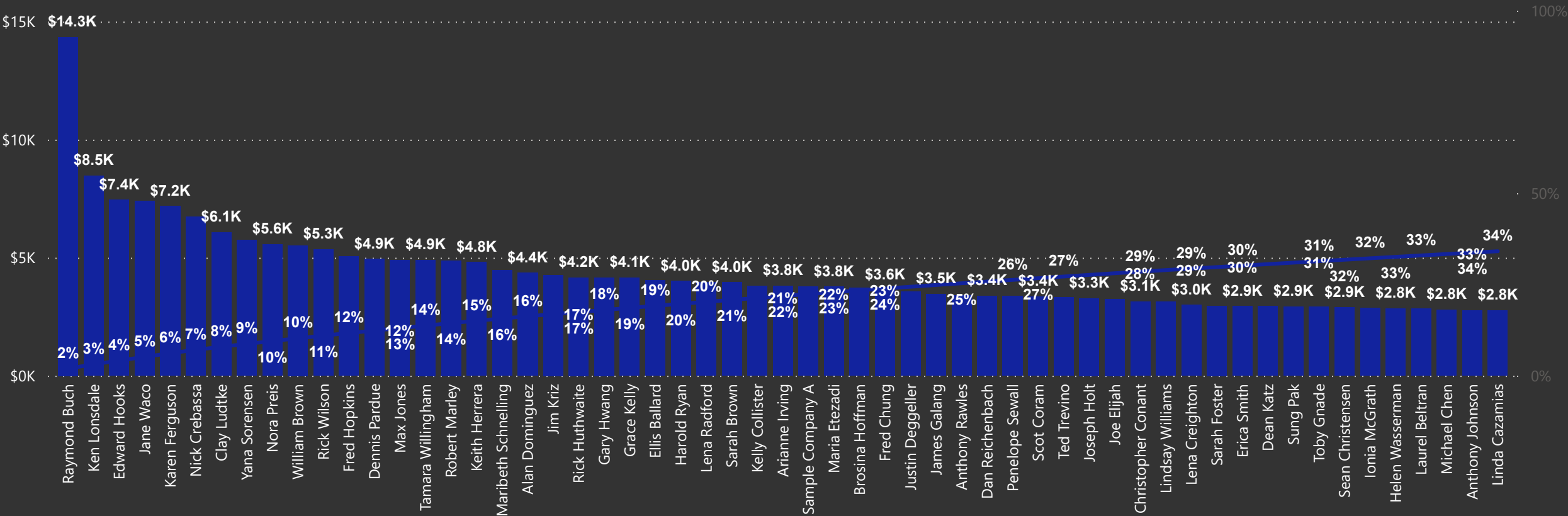
4

Total Customers

686

Sum of Sales and % Total salse cumulative\_customer by Customer Name

● Sum of Sales ● % Total salse cumulative\_customer



Ship Mode

All

Year

All

Category

All

State

All

07-01-2011

31-12-2014

Sales

\$725.46K

Profit

\$108.42K

Total Qty Sold

12K

Total Product

1509

Avg. Shipping Days

4

Total Customers

686

Customer Name	Total_sales	Rank_Customer	Running Total_Customer	Total Sales (ALL)_Customer	% Total salse cumulative_customer
Raymond Buch	14,345.28	1	14,345.28	7,25,457.82	2%
Ken Lonsdale	8,472.39	2	22,817.67	7,25,457.82	3%
Edward Hooks	7,447.77	3	30,265.44	7,25,457.82	4%
Jane Waco	7,391.53	4	37,656.97	7,25,457.82	5%
Karen Ferguson	7,182.77	5	44,839.74	7,25,457.82	6%
Nick Crebassa	6,734.23	6	51,573.97	7,25,457.82	7%
Clay Ludtke	6,069.64	7	57,643.61	7,25,457.82	8%
Yana Sorensen	5,754.17	8	63,397.79	7,25,457.82	9%
Nora Preis	5,564.60	9	68,962.38	7,25,457.82	10%
William Brown	5,523.05	10	74,485.44	7,25,457.82	10%
Rick Wilson	5,347.87	11	79,833.30	7,25,457.82	11%
Fred Hopkins	5,054.48	12	84,887.79	7,25,457.82	12%
Dennis Pardue	4,941.68	13	89,829.46	7,25,457.82	12%
Max Jones	4,909.71	14	94,739.17	7,25,457.82	13%
Tamara Willingham	4,907.67	15	99,646.85	7,25,457.82	14%
Robert Marley	4,881.12	16	1,04,527.98	7,25,457.82	14%

Ship Mode

▼

All▼

Year

▼

All▼

Category

▼

All▼

State

▼

All▼

07-01-2011📅

31-12-2014📅

Sales

\$725.46K

Profit

\$108.42K

Total Qty Sold

12K

Total Product

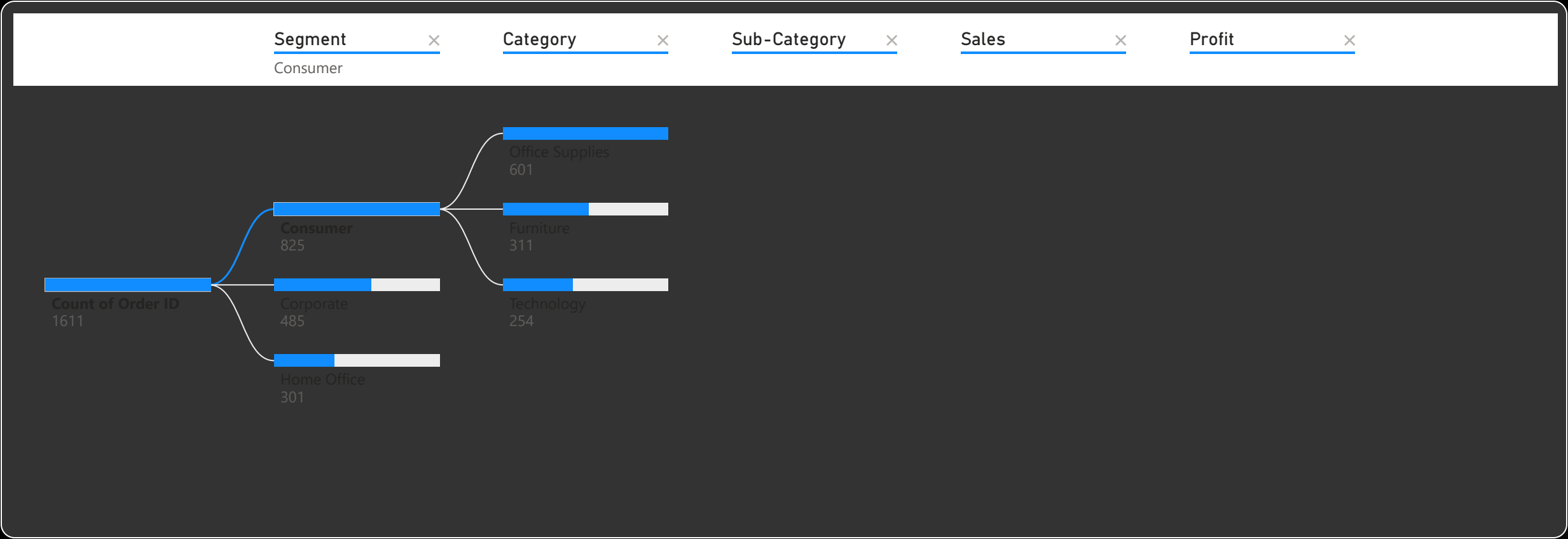
1509

Avg. Shipping Days

4

Total Customers

686



## WALMART REVENUE

Ship Mode

All

Year

All

Category

All

State

All

07-01-2011

31-12-2014

Sales

\$725.46K

Profit

\$108.42K

Total Qty Sold

12K

Total Product

1509

Avg. Shipping

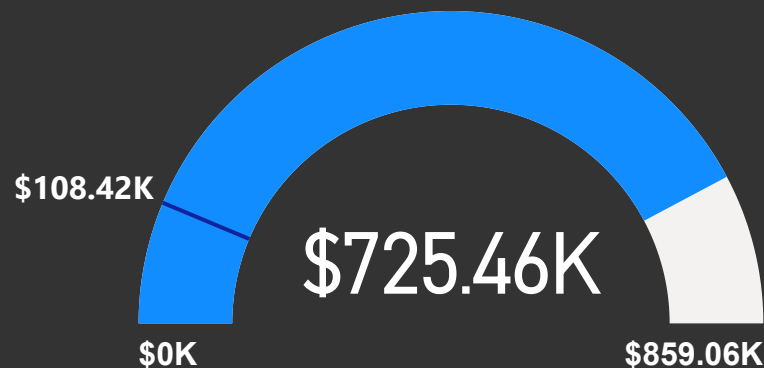
Days

4

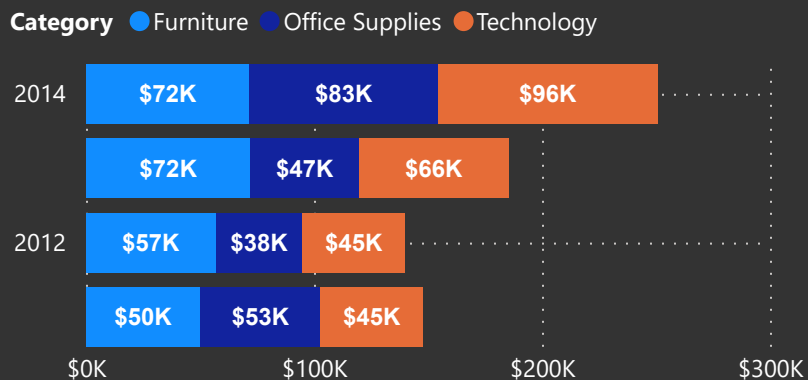
Total Customers

686

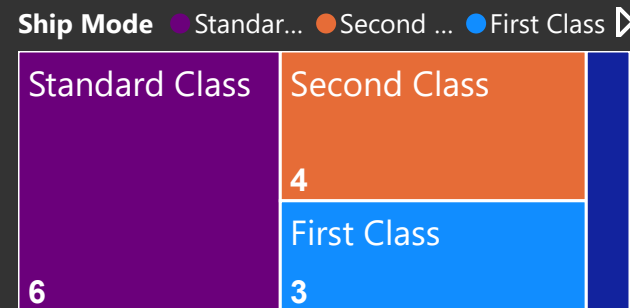
Sum of Sales, Sum of sales without Discount and Sum of Profit



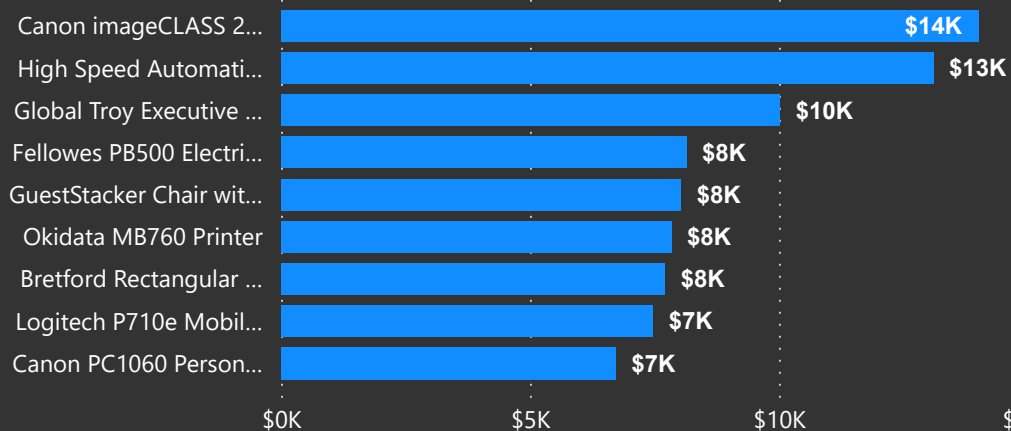
Sum of Sales by Year and Category



Average Delivery Days by Ship Mode



Revenue of Products by Sales



Revenue by Year and Quarter

