



# ECOMMERCE SALES DASHBOARD

Consumer

Corporate

Home Office

YTD Sales

\$2.06M

-1.93% ▼



YTD Profit

\$233.68K

7.49% ▲



YTD Quantity

18.9K

-10.54% ▼



YTD Profit Margin

11.35%

9.60% ▲



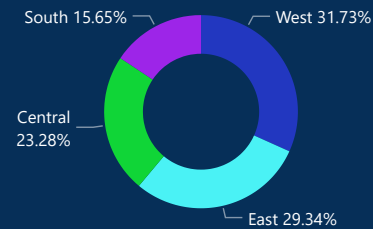
Sales by Category

Category	YTD Sales	PYTD Sales	YoY Sales	Trend
Office Supplies	\$1.21M	1.27M	-4.67%	▼
Furniture	\$0.45M	0.43M	3.23%	▲
Technology	\$0.40M	0.40M	1.20%	▲

Top 5 Products by YTD Sales

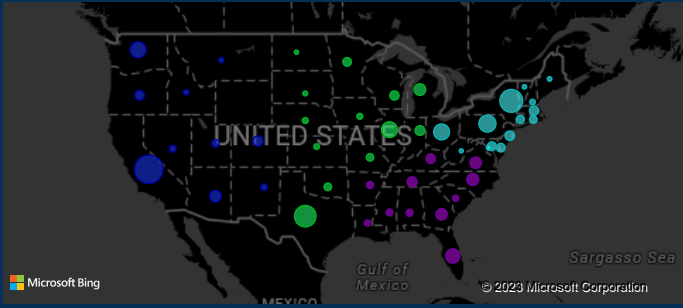


YTD Sales by Region

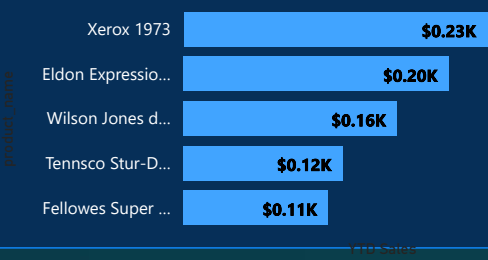


Sales by State

customer\_region ● Central ● East ● South ● West



Bottom 5 Products by YTD Sales



YTD Sales by Shipping

