



Summary

Overview

Details

State

All

Grade

All

Purpose

All

Bank Loan Report | Summary

Total Loan Application

38.6K

MTD

4.3K

MOM

6.9%

Total Funded Amount

\$435.8M

MTD

\$54.0M

MOM

13.0%

Total Amount Received

\$473.1M

MTD

\$58.1M

MOM

15.8%

Average Interest Rate

12.0%

MTD

12.4%

MOM

3.5%

Average DTI

13.3%

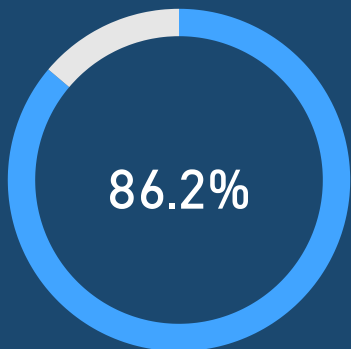
MTD

13.7%

MOM

2.7%

GOOD LOAN ISSUED



Good Loan Application

33K

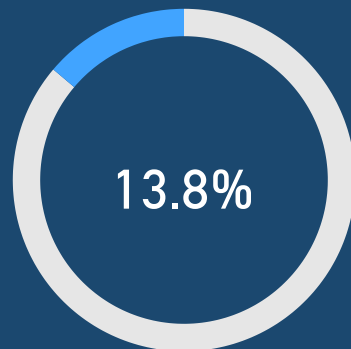
Good Loan Funded Amount

\$370.2M

Good Loan Total Received

\$435.8M

BAD LOAN ISSUED



Bad Loan Application

5K

Bad Loan Funded Amount

\$65.5M

Bad Loan Total Received

\$37.3M

LOAN STATUS

loan_status	Total Loan Application	Total Funded Amount	Total Amount Received	MTD Funded Amount	MTD Amount Received	Average Interest Rate	Average DTI
Fully Paid	32145	\$35,13,58,350	\$41,15,86,256	\$4,13,02,025	\$4,78,15,851	11.64%	13.17%
Charged Off	5333	\$6,55,32,225	\$3,72,84,763	\$87,32,775	\$53,24,211	13.88%	14.00%
Current	1098	\$1,88,66,500	\$2,41,99,914	\$39,46,625	\$49,34,318	15.10%	14.72%
Grand Total	38576	\$43,57,57,075	\$47,30,70,933	\$5,39,81,425	\$5,80,74,380	12.05%	13.33%



Summary

Overview

Details

Total Funded Amount ▾

State

All ▾

Grade

All ▾

Good Vs Bad Loan

All ▾

Bank Loan Report | Overview

Total Loan Application

38.6K

MTD

4.3K

MOM

6.9%

Total Funded Amount

\$435.8M

MTD

\$54.0M

MOM

13.0%

Total Amount Received

\$473.1M

MTD

\$58.1M

MOM

15.8%

Average Interest Rate

12.0%

MTD

12.4%

MOM

3.5%

Average DTI

13.3%

MTD

13.7%

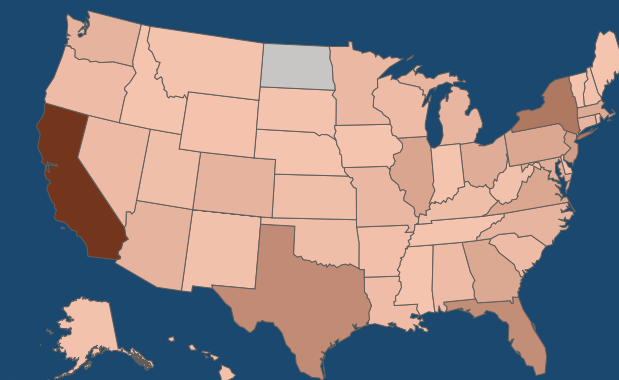
MOM

2.7%

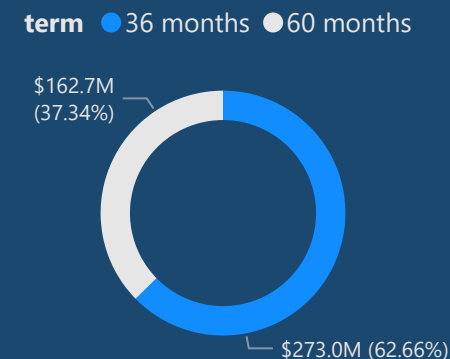
Total Loan Application by Month



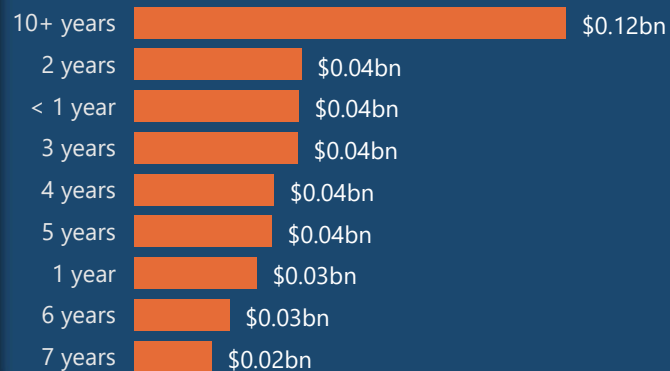
Total Funded Amount by State



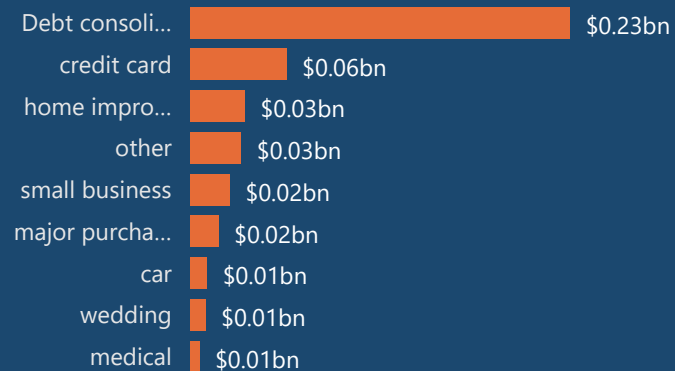
Total Funded Amount by term



Total Funded Amount by Employee length



Total Funded Amount by purpose



Total Funded Amount by Home Ownership





Summary

Overview

Details

State

All

Grade

All

Good Vs Bad Loan

All

Bank Loan Report | Details

Total Loan Application

38.6K

MTD

4.3K

MOM

6.9%

Total Funded Amount

\$435.8M

MTD

\$54.0M

MOM

13.0%

Total Amount Received

\$473.1M

MTD

\$58.1M

MOM

15.8%

Average Interest Rate

12.0%

MTD

12.4%

MOM

3.5%

Average DTI

13.3%

MTD

13.7%

MOM

2.7%

ID	Purpose	Home Ownership	Grade	Sub Grade	Issue Date	Total Funded Amount	Sum of Int Rate	Sum of installment	Total Amount Received
581175	major purchase	RENT	A	A1	10 November 2021	\$10,000	0.05	301.60	\$10,858
599386	major purchase	RENT	A	A1	10 October 2021	\$12,000	0.05	361.92	\$13,030
600497	credit card	MORTGAGE	A	A1	10 October 2021	\$8,000	0.05	241.28	\$8,687
600549	other	RENT	A	A1	10 October 2021	\$4,500	0.05	135.72	\$4,883
601083	Debt consolidation	MORTGAGE	A	A1	10 October 2021	\$9,050	0.05	272.95	\$9,380
603011	credit card	MORTGAGE	A	A1	10 October 2021	\$9,000	0.05	271.44	\$9,773
604596	small business	MORTGAGE	A	A1	10 November 2021	\$2,000	0.05	60.32	\$2,172
605281	Debt consolidation	RENT	A	A1	10 October 2021	\$5,000	0.05	150.80	\$5,429
605547	Debt consolidation	MORTGAGE	A	A1	10 October 2021	\$3,700	0.05	111.60	\$4,018
606714	Debt consolidation	MORTGAGE	A	A1	10 November 2021	\$10,000	0.05	301.60	\$10,859
607333	small business	RENT	A	A1	10 November 2021	\$10,000	0.05	301.60	\$10,470
607782	credit card	MORTGAGE	A	A1	10 November 2021	\$11,000	0.05	331.76	\$11,790
607944	home improvement	MORTGAGE	A	A1	10 November 2021	\$11,000	0.05	208.86	\$7,247
608120	vacation	OWN	A	A1	10 December 2021	\$6,400	0.05	193.03	\$6,681
609308	Debt consolidation	MORTGAGE	A	A1	10 November 2021	\$9,500	0.05	190.01	\$6,329
609823	Debt consolidation	MORTGAGE	A	A1	11 January 2021	\$6,400	0.05	193.03	\$6,610
610373	credit card	MORTGAGE	A	A1	10 November 2021	\$10,000	0.05	301.60	\$10,857
611070	Debt consolidation	RENT	A	A1	10 November 2021	\$4,200	0.05	126.68	\$4,288