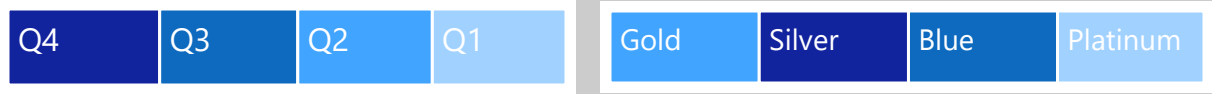
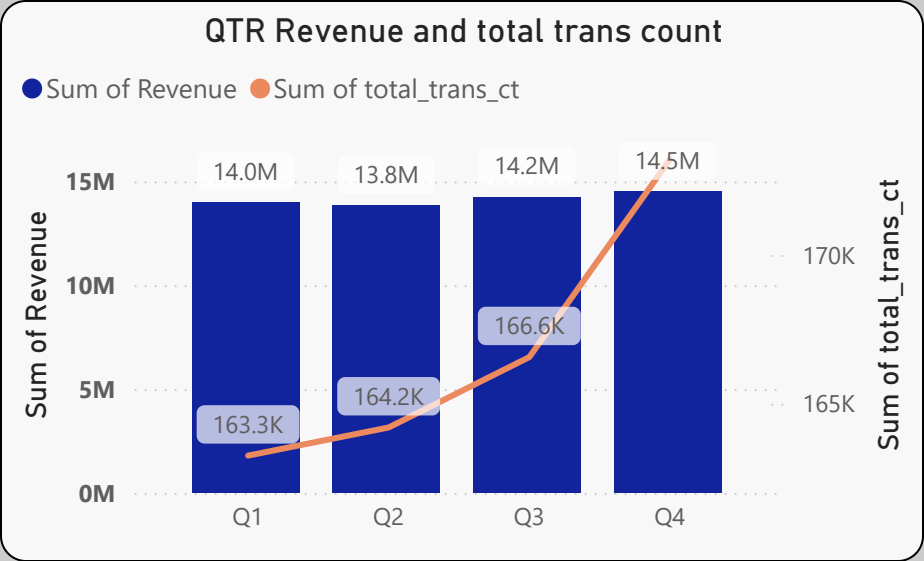


Credit Card Transition Report



card_category	Sum of Revenue	Sum of total_trans_amt	Sum of interest_earned
Blue	47188612	37840749	6,614,172.62
Silver	5659109	4647596	821,922.98
Gold	2533682	2091362	384,755.16
Platinum	1135608	953314	161,629.05
Total	56517011	45533021	7,982,479.81



week_start_date

All

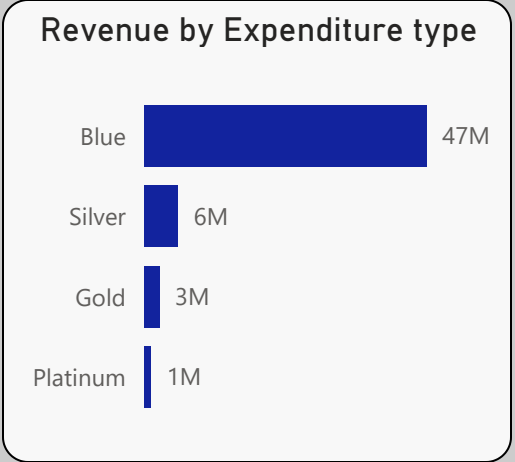
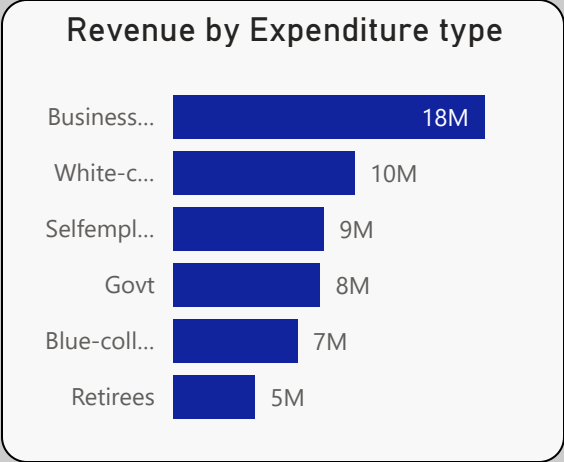
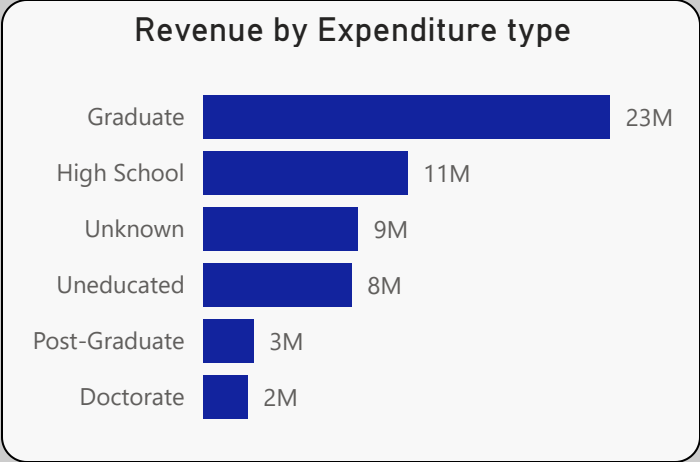
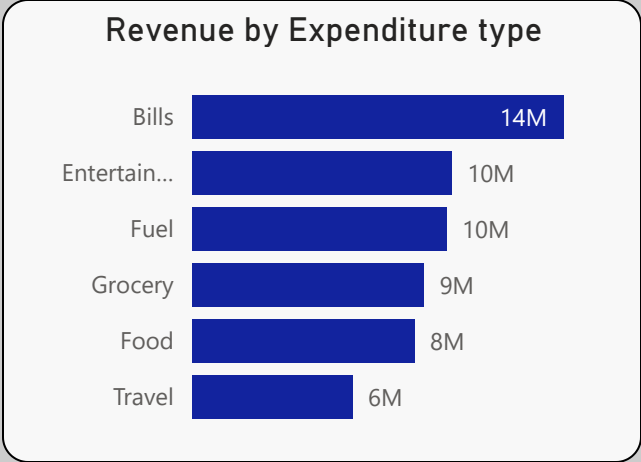
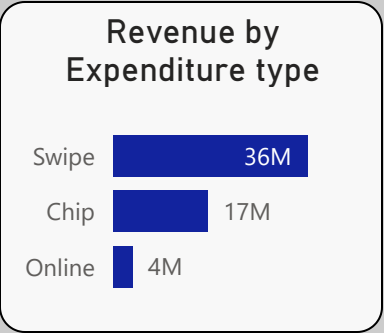
F

M

low

Med

High



Credit Card Customer Report

Q4

Q3

Q2

Q1

week_start_date

All

Revenue

57M

Total Interest

8M

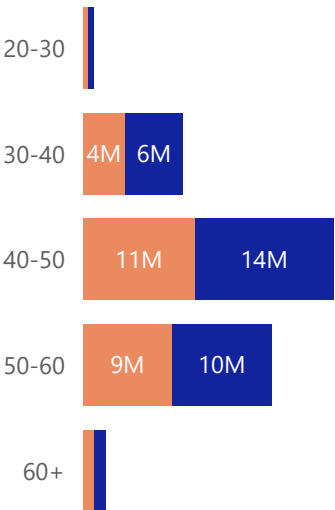
Income

587.6M

CSS

3.19

Revenue by Age Group



M

31M

F

26M

Gold

Silver

Blue

Platinum

Swipe

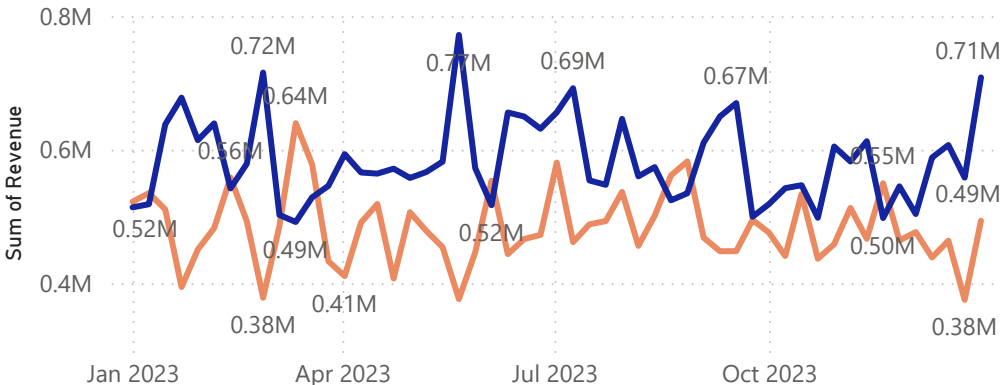
Online

Chip

gender

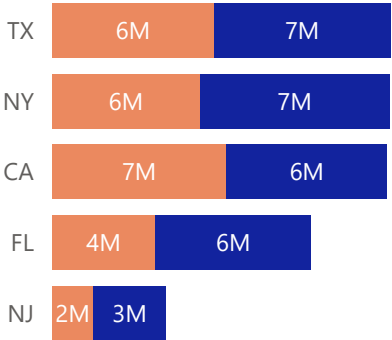
F

M

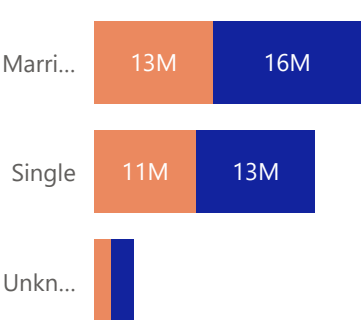


customer_job	Sum of Revenue	Sum of interest_earned	Sum of income
Blue-collar	7040606	967,751.42	73516911
Businessman	17697472	2,584,604.01	190350431
Govt	8335534	1,182,230.84	90834727
Retirees	4617448	641,692.22	49619308
Selfemployed	8542826	1,141,510.40	77659931
Total	56517011	7,982,479.81	587599783

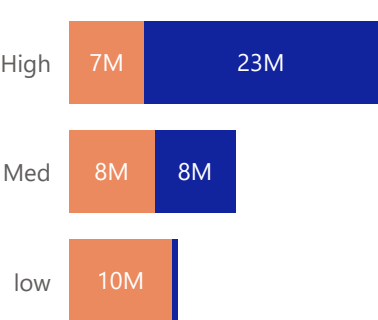
Top 5 states



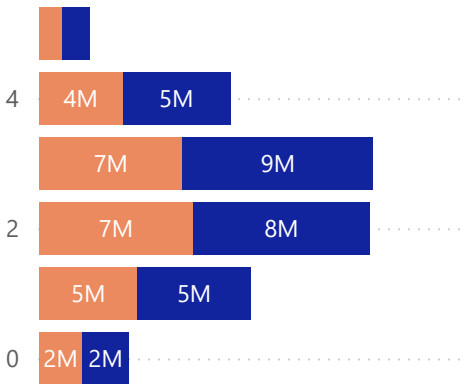
Revenue by Marital status



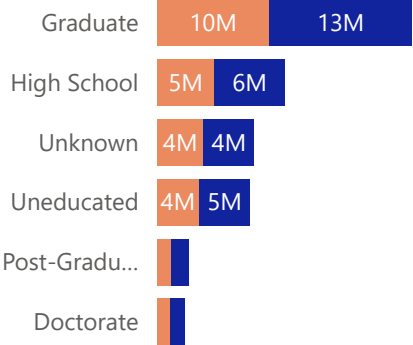
Revenue by Income Group



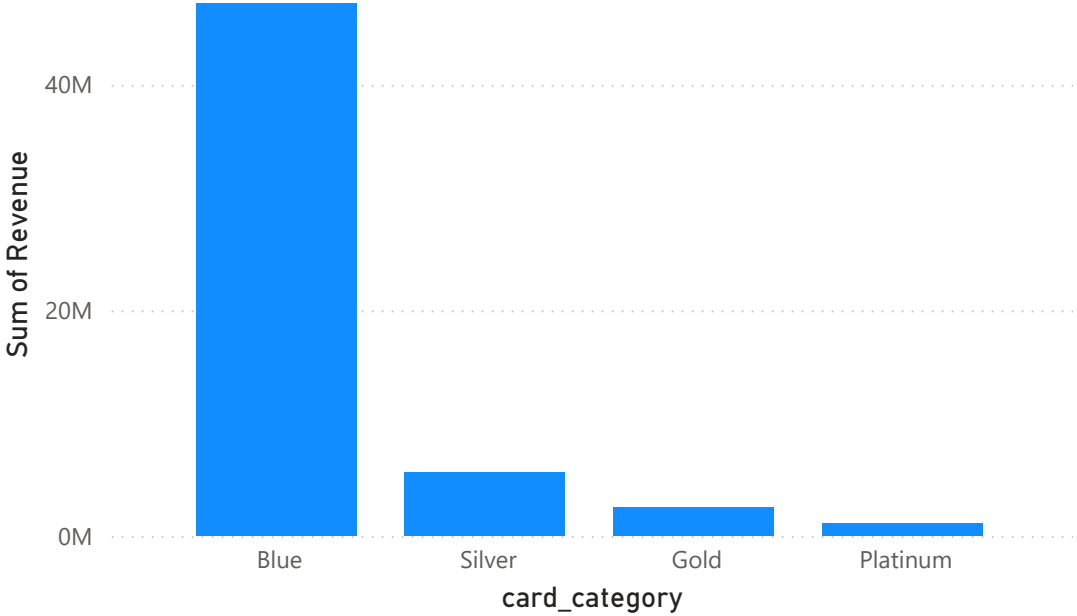
Revenue by Dependent



Revenue by Education



Sum of Revenue by card_category



Week_num2	previous_week_revenue	Current_week_revenue	wow_revenue
53	933134	1201601	28.8%
52	1070439	933134	-12.8%
51	1026549	1070439	4.3%
50	980152	1026549	4.7%
49	1000777	980152	-2.0%

delinquent_acc	%GT Count of delinquent_acc
0	93.94%
1	6.06%
Total	100.00%

activation_30_days	%GT Count of activation_30_days
0	42.54%
1	57.46%
Total	100.00%