







		DN	Cena EURO netto
017W Ductile Iron Wafer B/Fly Valve		40	20.00
		50	21.00
		65	23.00
		80	26.00
		100	32.00
		125	40.00
		150	47.00
		200	73.00
		250	123.00
		300	156.00
		350	267.00
		400	486.00
		500	863.00
		600	1120.00
		700-1000	on demand


021F Ductile Iron Wafer B/Fly Valve		50	68.00
		65	105.00
		80	115.00
		100	132.00
		125	192.00
		150	222.00
		200	320.00
		250	395.00
		300	546.00
		350	697.00
		400	829.00
		500	1280.00
		600	1808.00
		700-1400	on demand


023F Ductile Iron Eccentric B/Fly Valve		300	885.00
		350	1036.00
		400	1318.00
		500	2071.00
		600	2636.00
		700-1200	on demand

Gearbox		40-80	28.00
		100	43.00
		125-150	45.00
		200	47.00
		250	55.00
		300	60.00





47GV Ductile Iron Resilient Seated Gate Valve		40	56.00
		50	57.00
		65	72.00
		80	81.00
		100	99.00
		125	144.00
		150	153.00
		200	226.00
		250	388.00
		300	518.00
		350	970.00
		400	1506.00
		500	3088.00
		600	4707.00
		700-1000	on demand


47GVA Ductile Iron Gate Valve Actuator Operated		50	76.00
		65	97.00
		80	109.00
		100	132.00
		150	204.00
		200	304.00
		250	537.00
		300	660.00
		350-1000	on demand

K51GV Stainless Steel Knife Gate Valve		50	92.00
		65	109.00
		80	147.00
		100	167.00
		125	207.00
		150	245.00
		200	367.00
		250	508.00
		300	715.00
		350	809.00
		400	12620
		500	2222.00
		600	2843.00
		700-1200	on demand





010C Ductile Iron Duo Wafer Check Valve		32	14.00
		40	15.00
		50	16.00
		65	18.00
		80	25.00
		100	29.00
		125	40.00
		150	53.00
		200	87.00
		250	132.00
		300	182.00
		350	330.00
		400	414.00
		500	1036.00
		600	1713.00
		700-800	on demand


012F Ductile Iron Ball Check Valve		32	48.00
		40	49.00
		50	50.00
		65	73.00
		80	86.00
		100	104.00
		125	149.00
		150	200.00
		200	377.00
		250	749.00
		300	1203.00
		350	1713.00
		400	2034.00
		500	5025.00

015F Ductile Iron Swing Check Valve		50	51.00
		65	67.00
		80	79.00
		100	112.00
		125	161.00
		150	226.00
		200	405.00
		250	642.00
		300	862.00




008C Stainless Steel Wafer Swing Check Valve		50	18.00
		65	25.00
		80	28.00
		100	36.00
		125	47.00
		150	65.00
		200	99.00
		250	164.00
		300	256.00


021Y Strainer (w/magnetic insert)		32	33.00
		40	35.00
		50	36.00
		65	45.00
		80	63.00
		100	86.00
		125	140.00
		150	194.00
		200	335.00
		250	531.00
		300	1092.00
		400	1846.00


F3515 Stainless Steel Ball Valve		15/PN 40	30.00
		20/PN 40	32.00
		25/PN 40	36.00
		32/PN 40	42.00
		40/PN 40	48.00
		50/PN 40	53.00
		65/PN 25	71.00
		80/PN 25	92.00
		100/PN 25	123.00
		125/PN 16	257.00
		150/PN 16	296.00

W3515 Stainless Steel Well End Ball Valve		15/PN 40	15.00
		20/PN 40	16.00
		25/PN 40	19.00
		32/PN 40	21.00
		40/PN 40	26.00
		50/PN 40	29.00
		65/PN 25	48.00
		80/PN 25	62.00
		100/PN 25	85.00
		125/PN 16	162.00
		150/PN 16	219.00




F3530 Stainless Steel Ball Valve Gearbox Operated		200/PN16	663.00
		250/PN16	1469.00
		300/PN16	3107.00
		400/PN16	6879.00
		500-600/PN16	on demand


W3530 Stainless Steel Weld End Ball Valve Gearbox Operated		200/PN16	463.00
		250/PN16	1060.00
		300/PN16	2448.00
		400/PN16	5555.00
		500-600/PN16	on demand


KMS Rubber Expansion Joint		32	17.00
		40	18.00
		50	19.00
		65	24.00
		80	29.00
		100	39.00
		125	56.00
		150	64.00
		200	95.00
		250	138.00
		300	172.00
		350	234.00
		400	288.00
		500	505.00
		600	734.00
		800-1200	on demand

FA-U13 Ductile Iron Flange Pipe Adaptor		50(58-74)	18.00
		80(84-105)	26.00
		100(99-118)	32.00
		100(109-133)	33.00
		125(133-157)	37.00
		150(157-182)	49.00
		150(177-201)	55.00
		200(194-215)	66.00
		200(218-242)	68.00
		250(266-291)	95.00
		300(302-327)	122.00
		300(324-350)	128.00
		400(410-436)	196.00



FA-R13 Ductile Iron Flange Pipe Adaptor (w/compression ring)		50/PE63	20.00
		65/PE75	34.00
		80/PE90	37.00
		100/PE110	45.00
		150/PE160	90.00
		200/PE200	133.00
		200PE225	145.00
		250/PE250	148.00
		250/PE280	150.00
		300/PE315	199.00
		400/PE400	325.00
		500/PE500	493.00
		500/PE560	510.00
		600/PE630	595.00


FA-Q13 Ductile Iron Flange Adaptor (w/compression ring)		50/PE63	18.00
		65/PE75	20.00
		80/PE90	23.00
		100/PE110	27.00
		150/PE160	41.00
		200/PE225	82.00
		250/PE250	106.00
		300/PE315	123.00
		400/PE400	234.00


RC-U13 Ductile Iron Pipe Adaptor		DN50(58-57)	19.00
		DN80(84-105)	25.00
		DN100(99-118)	32.00
		DN100(109-133)	33.00
		DN125(133-157)	37.00
		DN150(157-182)	49.00
		DN200(218-242)	68.00
		DN250(266-291)	90.00
		DN300(302-327)	108.00
		350-400	na zapytanie







RC-R13 Ductile Iron Pipe Adaptor (w/compression ring)		50/PE63	38.00
		65/PE75	40.00
		80/PE90	51.00
		100/PE110	60.00
		150/PE160	99.00
		200/PE200	120.00
		200PE225	158.00
		250/PE250	207.00
		300/PE315	311.00
		400/PE400	426.00
		500/PE500	584.00
		500/PE560	597.00
		600/PE630	753.00

PR-U13 Ductile Iron Flange Dismantling Joint		50	56.00
		80	75.00
		100	85.00
		150	126.00
		200	162.00
		250	201.00
		300	309.00
		350	466.00
		400	488.00
		500	635.00
		600	377.00
		700	1248.00
		800	1626.00
		900-1200	on demand

RC-Z17 Stainless Steel Hose Clamp		DN 65/75-85 L200	34.00
		DN80/88-98 L200	35.00
		DN100/108-118 L150	30.00
		DN100/108-118 L200	38.00
		DN150/158-172 L200	44.00
		DN150/158-172 L300	65.00
		DN200 /217-229 L300	73.00
		DN200/217-229 L400	98.00
		DN250/270-288 L300	80.00
		DN250/270-288 L400	108.00
		DN300/323-336 L300	87.00
		DN300/323-336 L400	118.00




T Ductile Iron Tee Pipe Fitting		50/50	34.00
		80/50	45.00
		80/80	52.00
		100/50	58.00
		100/65	64.00
		100/80	65.00
		100/100	67.00
		150/50	93.00
		150/65	94.00
		150/80	95.00
		150/100	104.00
		150/150	129.00
		200/50	153.00
		200/80	159.00
		200/100	166.00
		200/150	192.00
		200/200	222.00
		250/250	254.00
		300/300	362.00

Q Ductile Iron Bend Pipe Fitting		50	22.00
		80	35.00
		100	41.00
		150	77.00
		200	118.00

FFR Ductile Iron Pipe Reducer		65x50	24.00
		80x50	30.00
		80x65	32.00
		100x50	32.00
		100x65	34.00
		100x80	35.00
		150x50	43.00
		150x65	51.00
		150x80	52.00
		150x100	53.00
		200x50	68.00
		200x80	75.00
		200x100	90.00
		200x150	104.00





QT Electric Actuator		40-100/220V	244.00
		40-100/380V	269.00
		125-150/220V/380V	360.00
		200/220V/380V	445.00
		250-300/380V	740.00
		350-400/380V	846.00
		500-800/380V	on demand

**NOTICE:** Price is for informative purposes only. The product pictures are for illustration