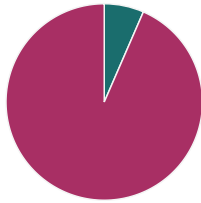


## Respondent by Gender

Respondent by Gender

Gender  
● Woman ● Man



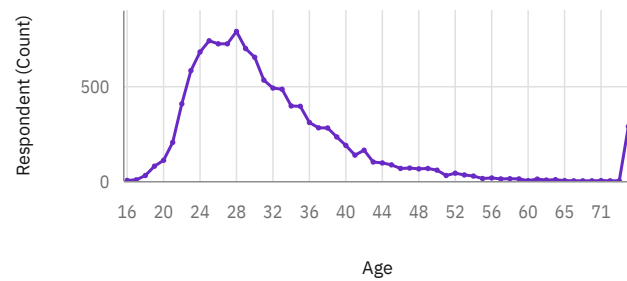
1

Respondent for Country regions

Respondent (Count)

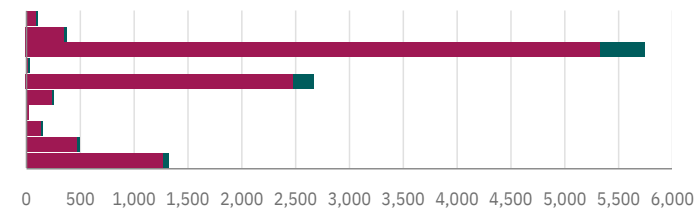


Respondent Count by Age



Respondent Count by Gender classified by Formal Education Level 2

Gender  
● Man ● Woman



**Filter(s) applied to the visualization(s):**

**Widget 1**

Gender Includes: Man, Woman

**Widget 2**

Gender Includes: Man, Woman