

\$6.01M

Revenue

\$111.44

Average of adr

200.76K

Total nights

25.99%

Average of Discount

3.54K


required_car_parking_spaces

country

All

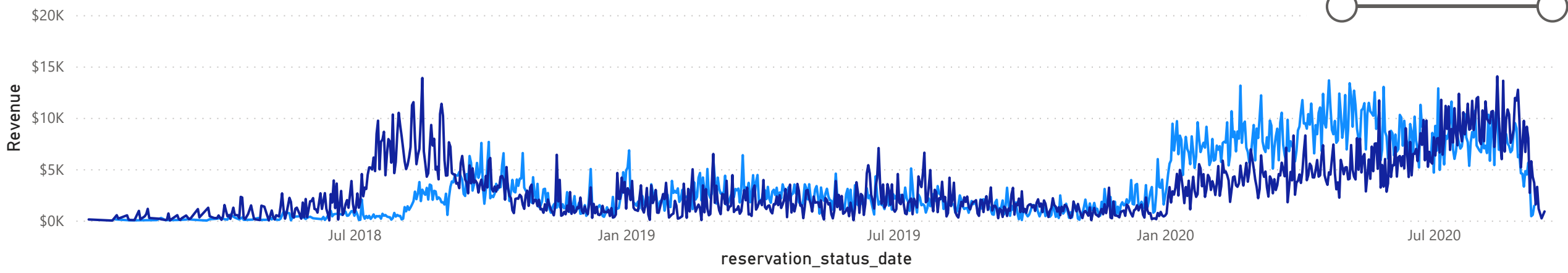
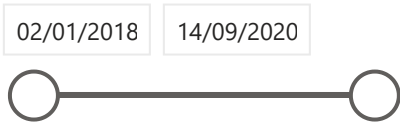
hotel

All



Revenue by reservation_status_date and hotel

hotel ● City Hotel ● Resort Hotel



Year	Revenue	required_car_parking_spaces	Parking Percentage
2020	\$3,471,253.69	2,207.00	2.05%
City Hotel	\$1,999,547.24	525.00	0.88%
Resort Hotel	\$1,471,706.45	1,682.00	3.49%
2019	\$1,319,154.71	48.00	0.11%
City Hotel	\$733,896.23	13.00	0.06%
Resort Hotel	\$585,258.47	35.00	0.18%
2018	\$1,217,500.65	1,283.00	2.52%
Resort Hotel	\$801,856.69	1,098.00	3.44%
City Hotel	\$415,643.96	185.00	0.97%
Total	\$6,007,909.05	3,538.00	1.76%

Revenue by hotel

