

Tumor

gaussian

knn

1.00

0.75


0.50

0.25

N1 N2 N3 N4

N1 N2 N3 N4

Nearest Neighbors



Myeloid

gaussian

knn

1.00

0.75

0.50

0.25

N1

N2

N3

N4


N1

N2

N3

N4

Nearest Neighbors



Stroma

gaussian

knn

1.00

0.75

0.50

0.25

N1

N2

N3

N4

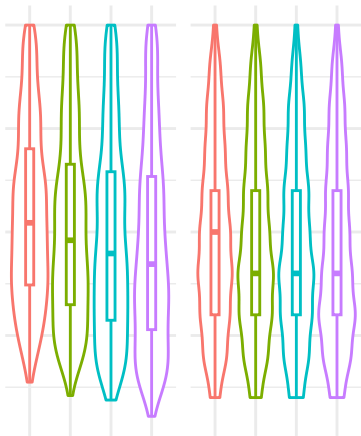
N1

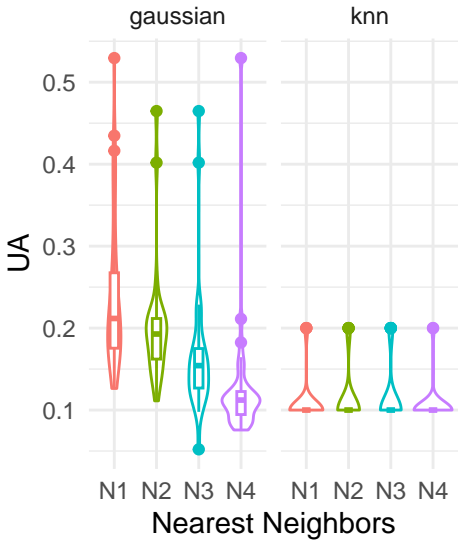
N2

N3

N4

Nearest Neighbors

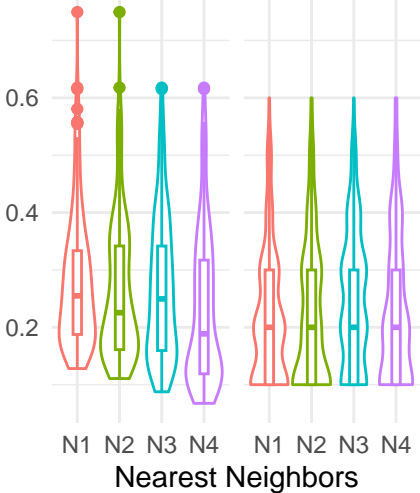




CD4T

gaussian

knn



CD8T

gaussian

knn

