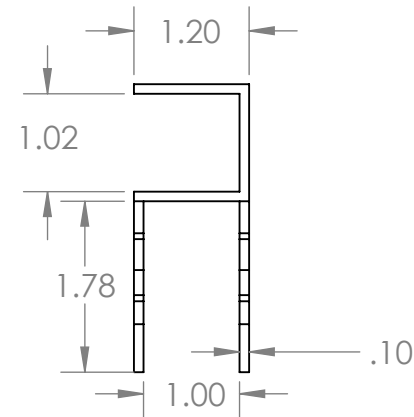
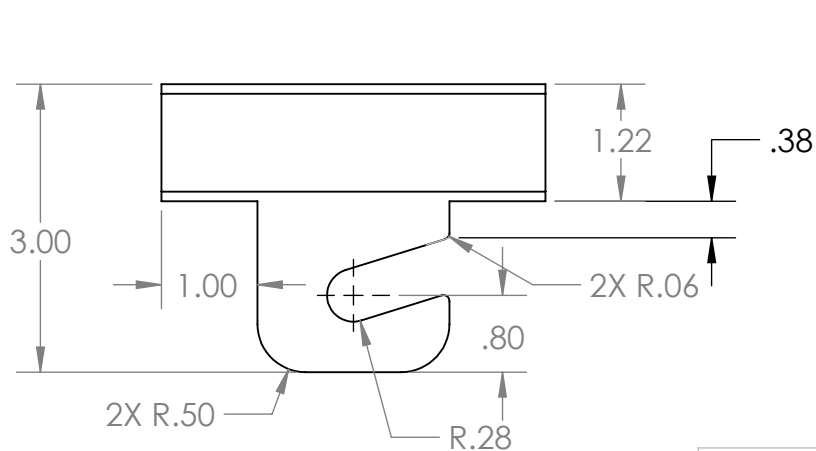
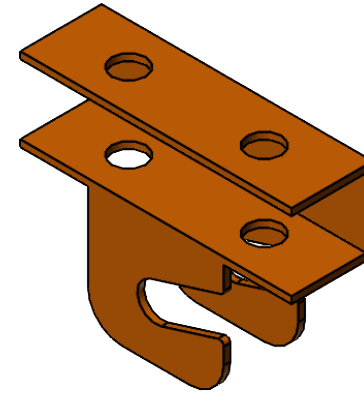
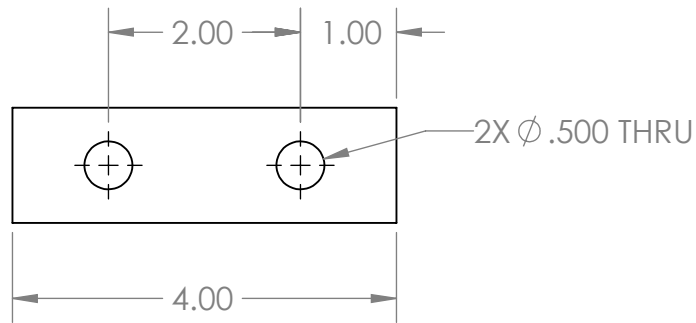


B

B



A

A

PROPRIETARY AND CONFIDENTIAL
THE INFORMATION CONTAINED IN THIS DRAWING IS THE SOLE PROPERTY OF <RL DESIGNS>. ANY REPRODUCTION IN PART OR AS A WHOLE WITHOUT THE WRITTEN PERMISSION OF <INSERT COMPANY NAME HERE> IS PROHIBITED.

NEXT ASSY	USED ON

APPLICATION

UNLESS OTHERWISE SPECIFIED:	
DIMENSIONS ARE IN INCHES TOLERANCES: FRACTIONAL $\pm 1/16$ ANGULAR: MACH $\pm .5$ BEND ± 1 TWO PLACE DECIMAL $\pm .03$ THREE PLACE DECIMAL $\pm .01$	
INTERPRET GEOMETRIC TOLERANCING PER: ANSI Y14.5	
MATERIAL AISI 1015 Steel, Cold Drawn (SS)	
FINISH None	
DO NOT SCALE DRAWING	

	NAME	DATE
DRAWN	RL	03/01/2023
CHECKED		
ENG APPR.		
MFG APPR.		
Q.A.		
COMMENTS:		

RL DESIGNS			
TITLE: LEFT WHEEL HUB BRACKET			
SIZE A	DWG. NO. DRAFT21-0	REV -	
SCALE: 1:2	WEIGHT: 0.52	SHEET 1 OF 1	

2

1