

# Credit Card Transaction Report

Q4

Q3

Q2

Q1

Gold

Silver

Blue

Platinum

F

M

Revenue

57M

Interest

8M

Trans Count

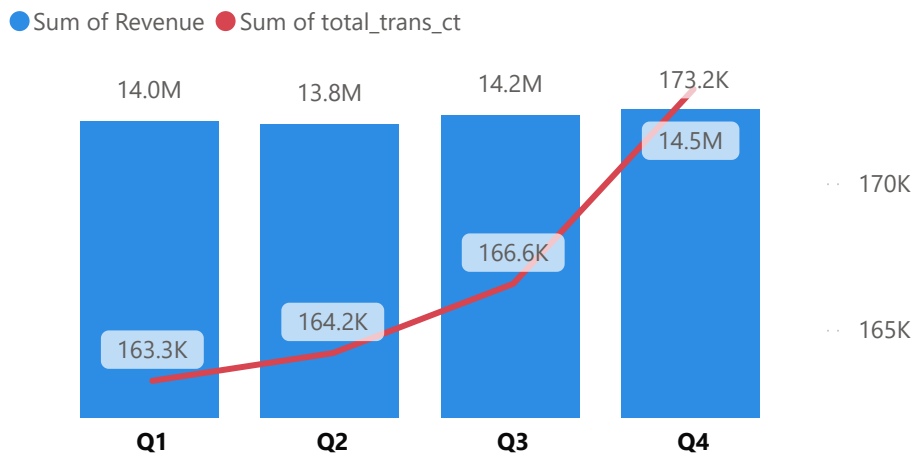
667K

Total Trans

46M

card_category	Sum of Revenue	Sum of interest_earned	Sum of total_trans_amt
Blue	47188612	6614173	37840749
Gold	2533682	384755	2091362
Platinum	1135608	161629	953314
Silver	5659109	821923	4647596
Total	56517011	7982480	45533021

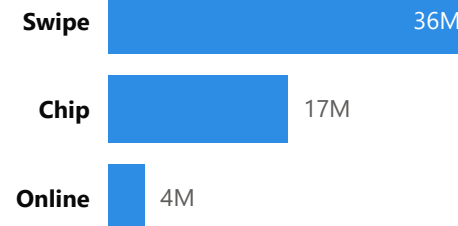
QTR Revenue And Total Trans Count



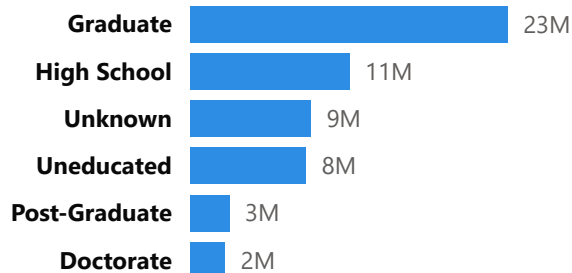
week\_start\_date

All

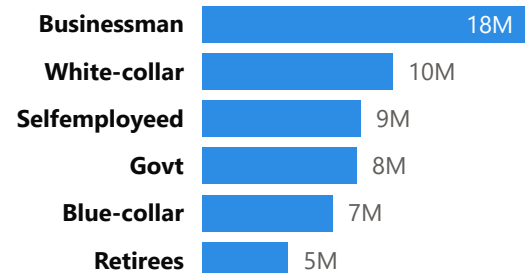
Revenue By Method type



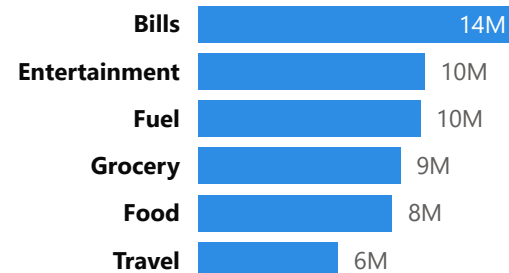
Revenue By Expenditure type



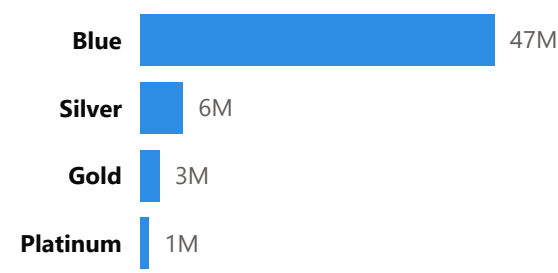
Revenue By Expenditure type



Revenue By Expenditure type



Revenue By Card Type



# Credit Card Customer Report

Gold

Silver

Blue

Platinum

Swipe

Online

Chip

Revenue

57M

Interest

8M

Total Income

588M

CSS

3.19

Q4

Q3

Q2

Q1

M

F

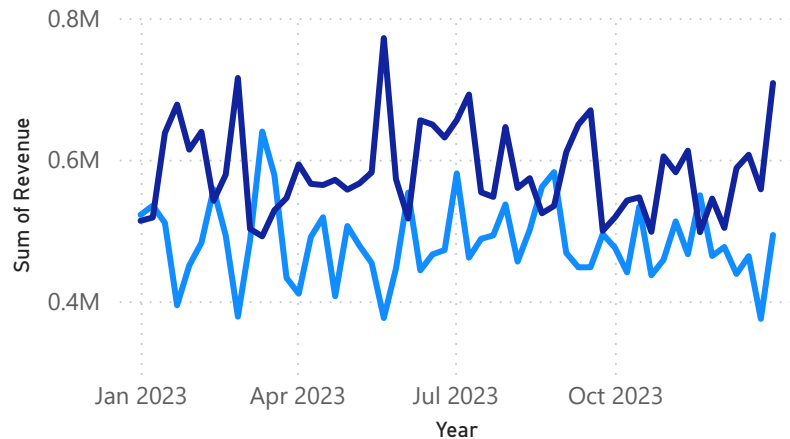
31M

26M

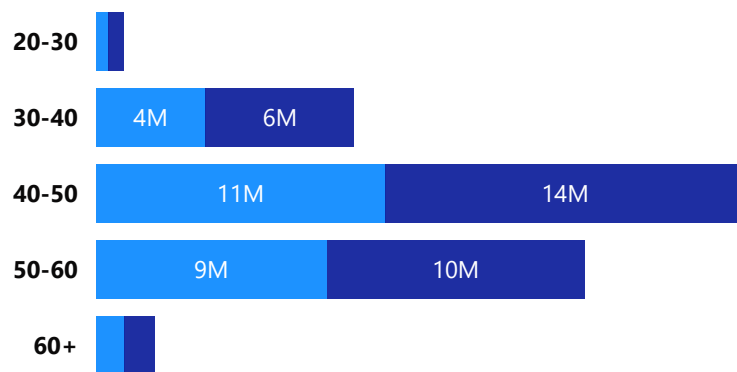
week\_start\_date

All

Revenue by Week

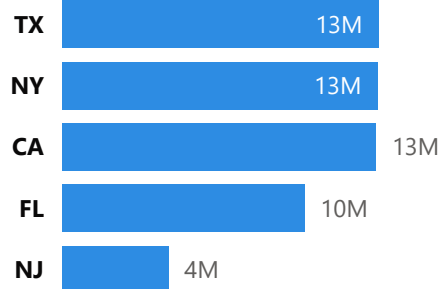


Revenue By Age Group

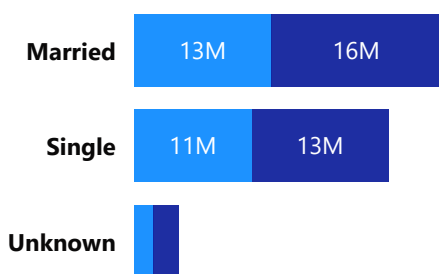


customer_job	Sum of Revenue	Sum of interest_earned	Sum of income
Blue-collar	7040606	967751	73516911
Businessman	17697472	2584604	190350431
Govt	8335534	1182231	90834727
Retirees	4617448	641692	49619308
Selfemployed	8542826	1141510	77659931
White-collar	10283124	1464691	105618475
Total	56517011	7982480	587599783

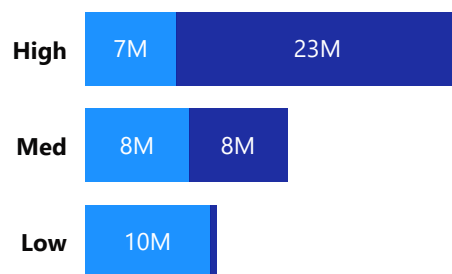
Top 5 State



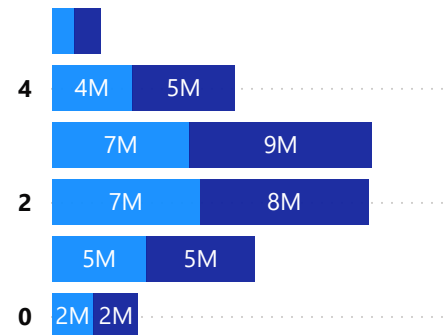
Revenue By Marital Status



Revenue By Income Group



Revenue By Depend Group



Revenue By Education

