

# Flutter Project

By Devendra Yadav

## Pet Application with Firebase database connectivity.

### Introduction:

Pet is a domestic animal. The pet population has grown from 7 million in 2006 to 13 million in 2020. On an average 600,000 pets are adopted every year. Now a days petting is just not from a financial point view but also became a new trend. Lots of people find difficulty of how to adopt the pet as it is very difficult to search for the pets visiting to the number of shops and choosing the pet for adoption. Here comes out Pet App where people can easily find the pets from the comfort of their home just scrolling through our application which provides a variety of pets from various location. Also those who want to sell their pets they can write mail to the admin providing name, description, image and price they want to sell. Admin will upload the data of pet to the application to find the best buyer for the pet.

### Requirement:

**Hardware :** Android phone to run the application.

**Software :** Flutter SDK, Visual studio code, Dart, Firebase.

### Design :

Any member can register and view available Pets.

Only registered members can Adopt the pet.

Members can view the Pets on the home page and if want to purchase it, can directly add to the Cart from the given "ADD TO CART" button and proceed for further checkout

## Page Details.

Pet App Master Page

Home page

Admin Page

Super admin

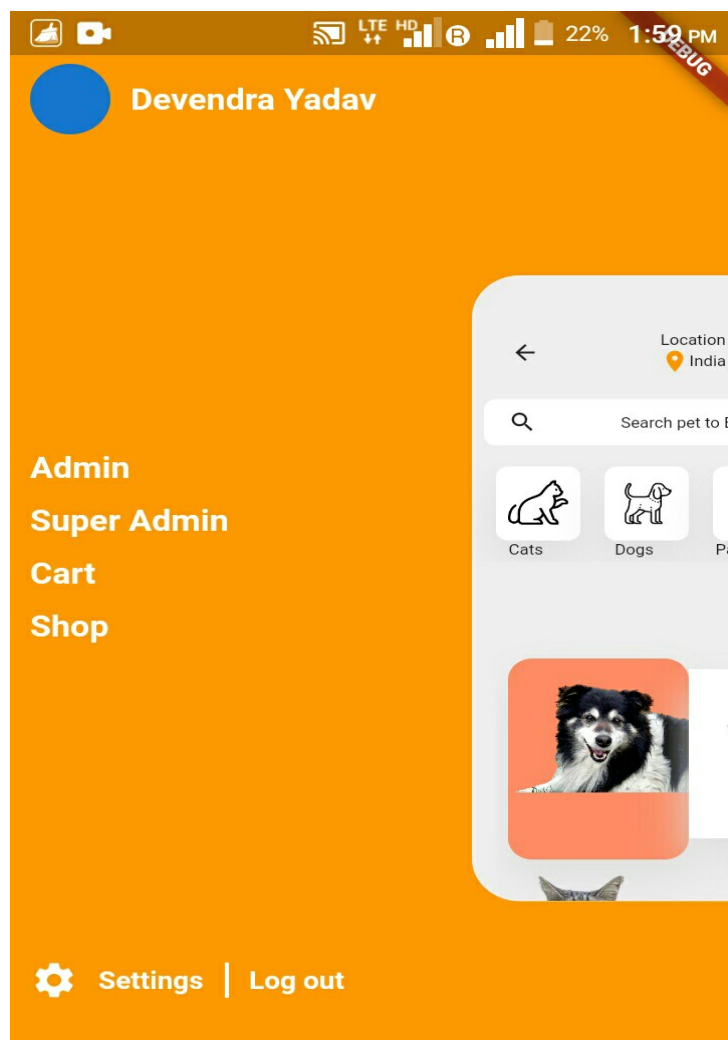
Cart Page

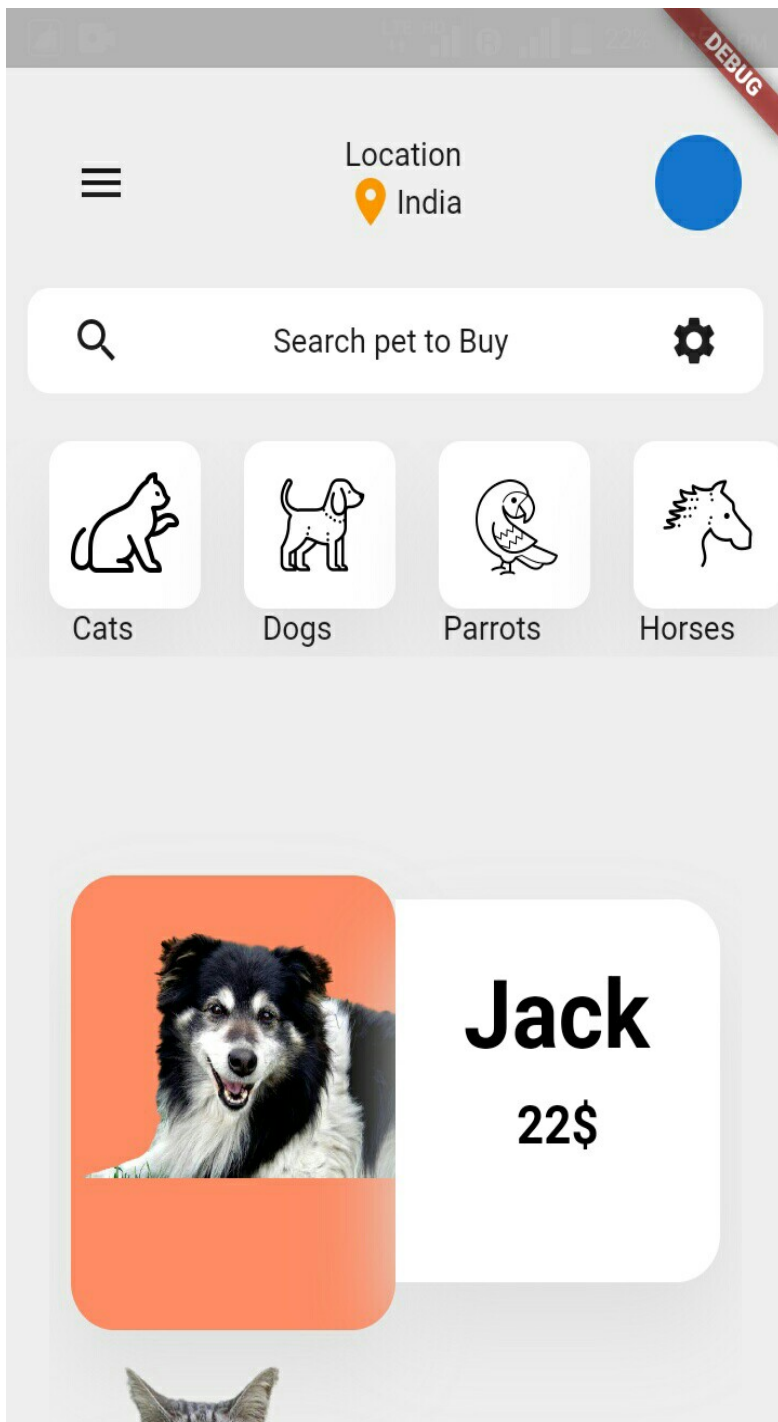
## Project Flow :

### Home Page:

User can view the pets in home screen ,user also have the option to see the pet according to the category mentioned they can also search the pet using search bar in the homescreen.

A list of pets can be seen with the pet image, name and price, user can tap on the pets they like to purchase, on tapping user can see the new Pet description page .





DEBUG



Cats



Dogs



Parrots



Horses



**Kia**

53\$

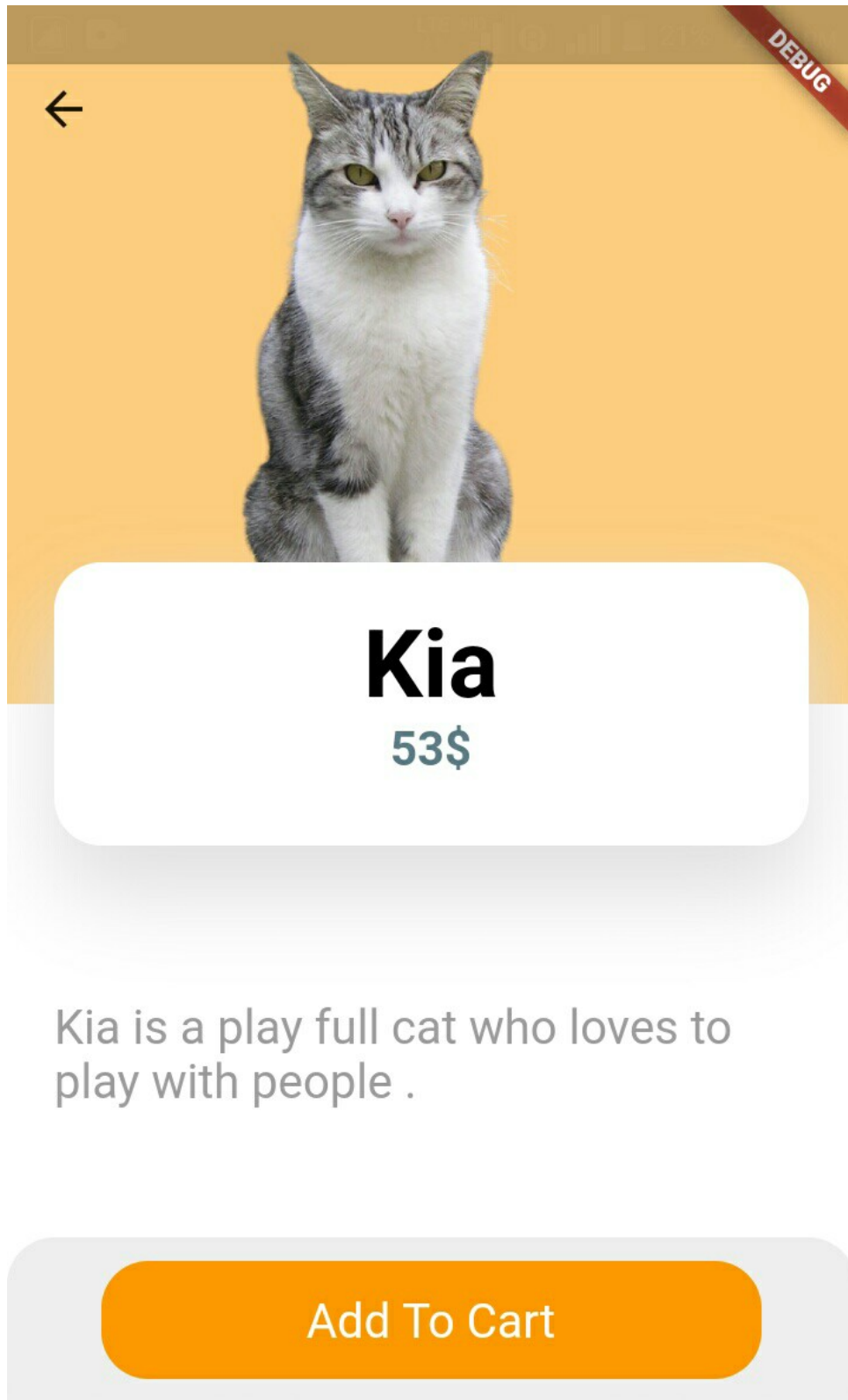


**Rocky**

20\$



### Pet description page:

A pet description page consist of image , name, price, and description of the pets and also have the option to add to cart and proceed to futher checkout.



**Cart Page :**

Cart page consist the detail of pets that user intended to buy and have a button to proceed to checkout which will redirect the user for the checkout.

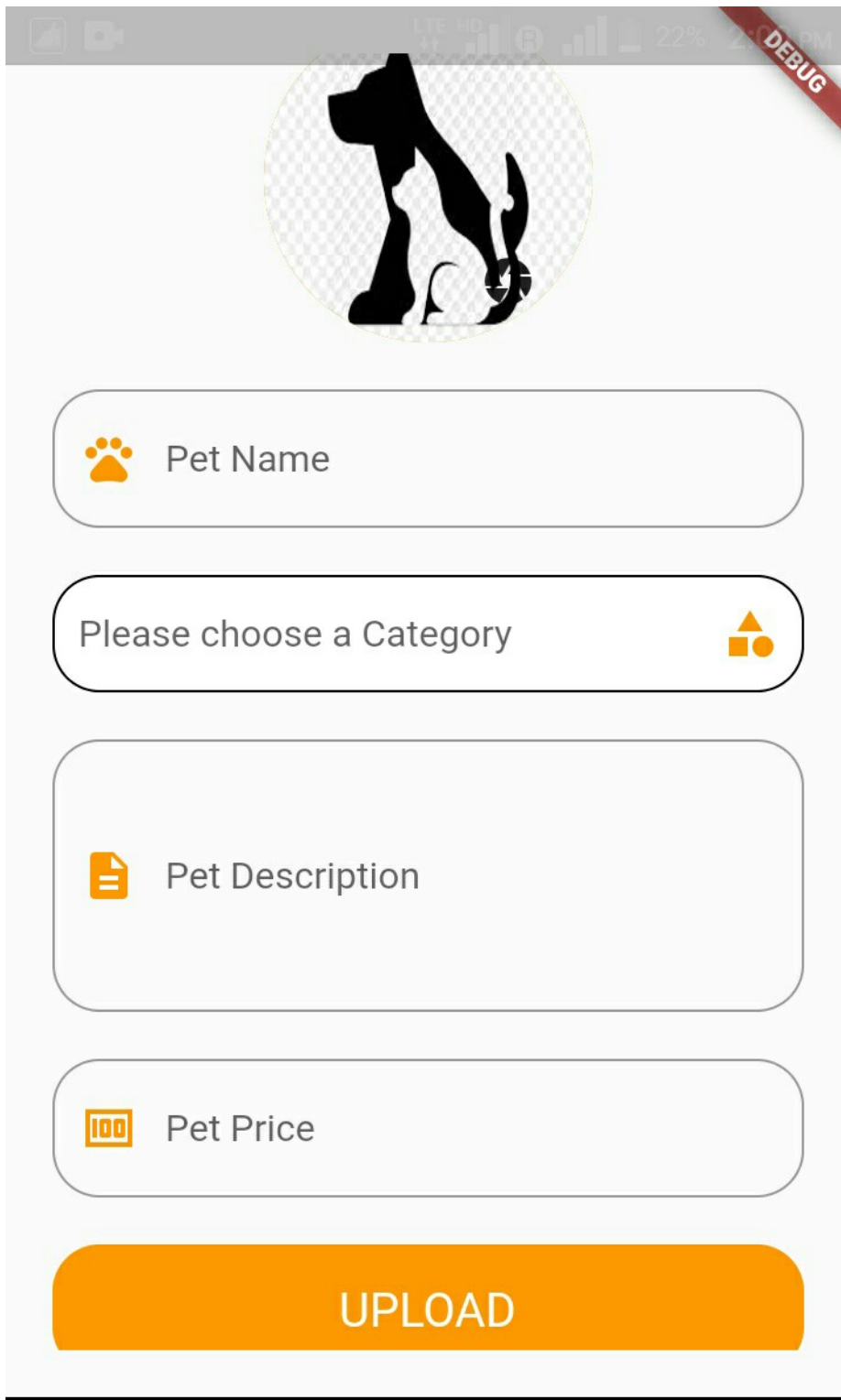


<b>Name</b>	Kia
<b>Category</b>	Cat
<b>Price</b>	53

Proceed to Checkout


### Admin Page :


Admin is responsible to add pet that are for adoption, admin have to enter the details of the pets and the price. The details will go for further approval to the super admin. Super admin can approve or reject the pet description given by the admin.





The image shows a mobile application interface for an admin user. At the top, there is a status bar with icons for LTE, HD, signal strength, battery (22%), and time (2:11 PM). A red diagonal banner in the top right corner says "DEBUG". Below the status bar is a circular profile picture placeholder showing a black and white dog silhouette. The main form consists of five rounded rectangular input fields stacked vertically. The first field is labeled "Pet Name" with a paw print icon. The second field is labeled "Please choose a Category" with a category selection icon (three small shapes). The third field is labeled "Pet Description" with a document icon. The fourth field is labeled "Pet Price" with a price tag icon. At the bottom of the form is a large orange button labeled "UPLOAD".


DEBUG



 Pet Name

Please choose a Category 



 Pet Description


 Pet Price

UPLOAD


### Super admin page:

Super admin have the right to edit the data uploaded by the admin ,also super admin can approve so that user can adopt the pets or can reject if it doesn't satisfy the requirements or data is inappropriate .







Pet Name

 Callie

Pet Description

 jfjfudf fufurift figures t dyduff

Pet Price

 51

Approve

Reject



### Checkout Page :

User will able to do payment using Razorpay payment gateway.

Pet App

₹ 53

+919136288879 | devy2k87@gmail.com

PREFERRED PAYMENT METHODS

UPI - Google Pay

Netbanking - State Bank of India

CARDS, UPI & MORE

Card

Visa, MasterCard, RuPay, and Maestro

UPI

Instant payment using UPI App

Netbanking

All Indian banks

## Flow chart :

