



CSS

Useful Flexbox Use Cases

← Part 2



Joe Harrison
@frontendjoe





Checkbox



.checkboxbox

```
.checkboxbox {  
  display: flex;  
  align-items: center;  
  justify-content: center;  
}
```





Author



Joe Harrison
@frontendjoe

img

div

```
.author {  
  display: flex;  
  align-items: center;  
}  
  
.author img {  
  margin-right: 0.5rem;  
}
```





Rating




```
.rating { display: flex; }  
  
.rating span {  
  flex: 0 0 48px;  
}
```





Split Button



.button-left


.button-right

```
.split { display: flex; }  
  
.split .button-left {  
  flex: 1 1 120px;  
}  
  
.split .button-right {  
  flex: 0 0 50px;  
}
```





Rows

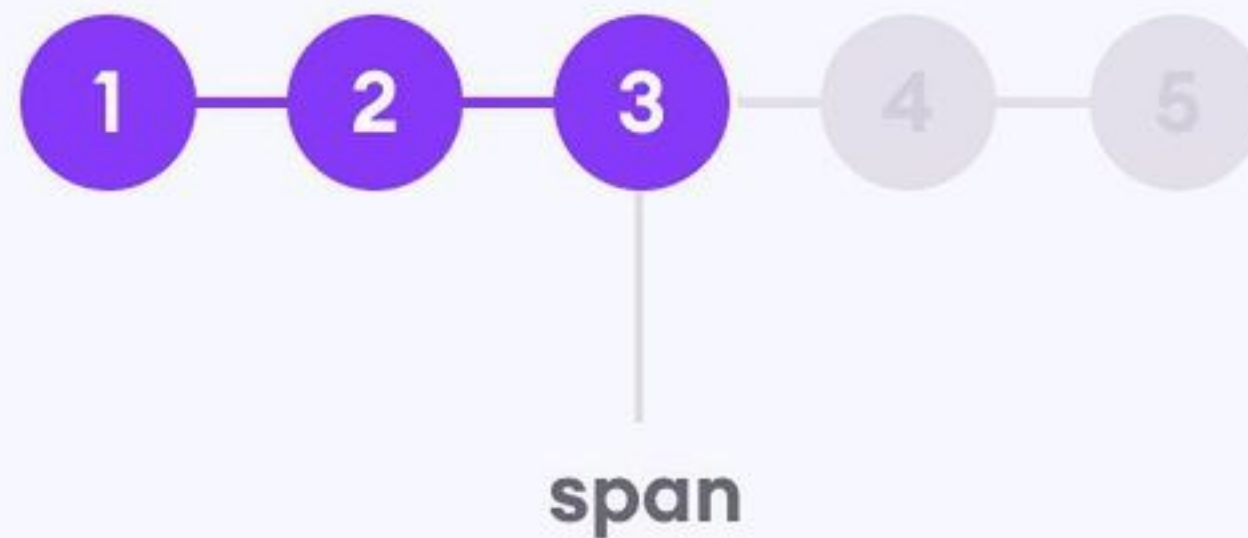


```
.row {  
  display: flex;  
  align-items: center;  
  justify-content: space-between;  
}
```





Steps




```
.steps {  
  display: flex;  
  align-items: center;  
  justify-content: space-around;  
}
```





Tiles

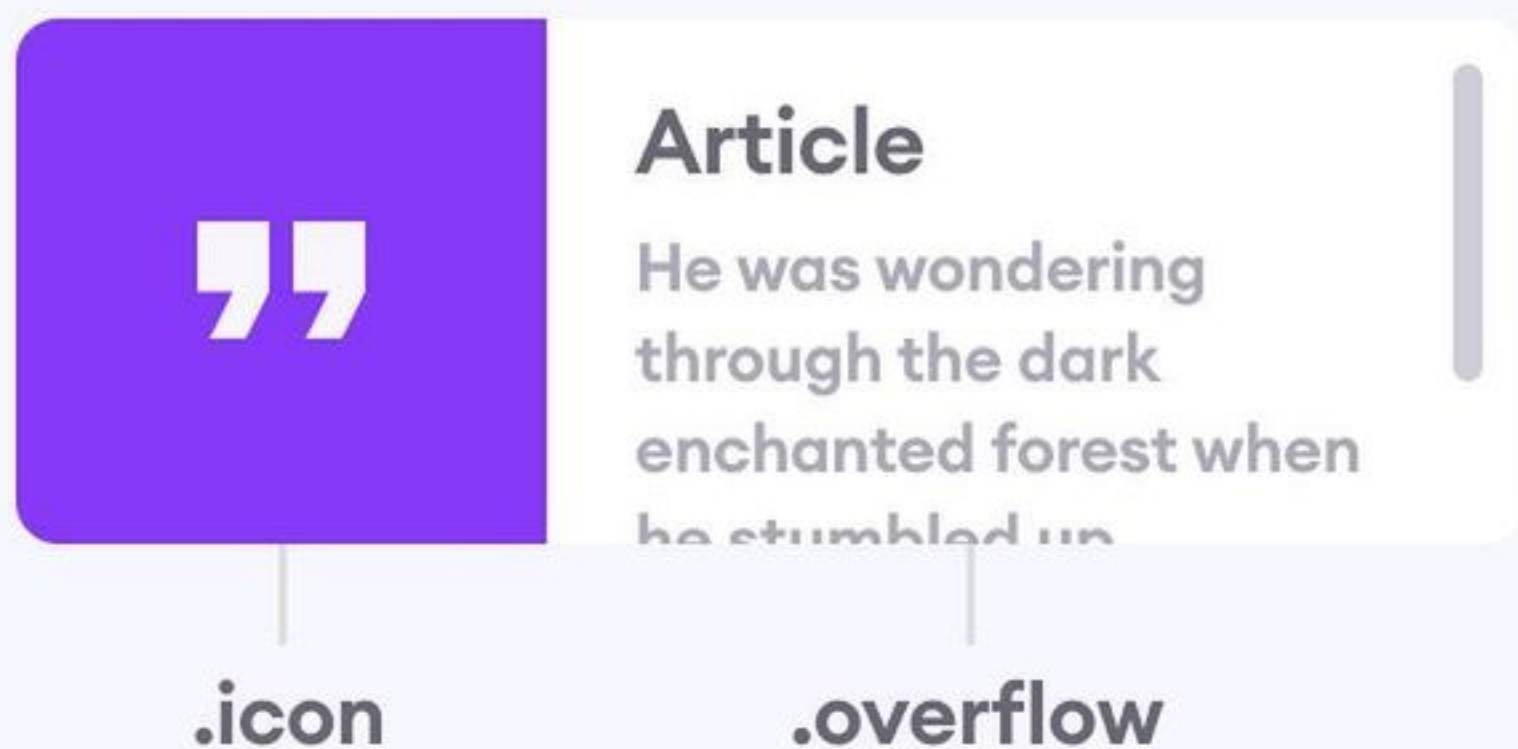


```
.tiles {  
  display: flex;  
  flex-wrap: wrap;  
  align-items: center;  
  justify-content: center;  
}  
  
.tile { flex: 0 0 50%; }
```





Scroll Windows



```
.content { display: flex; }  
  
.icon { flex: 0 0 100px; }  
  
.overflow {  
  overflow: auto;  
  flex: 1 1 auto;  
  min-width: 1px;  
  max-height: 100px;  
}
```



Was it useful?

Let's talk in the comments



@frontendjoe

