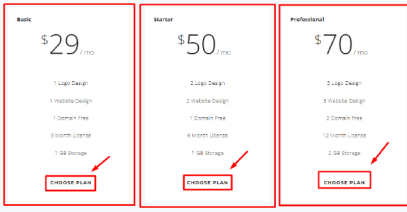




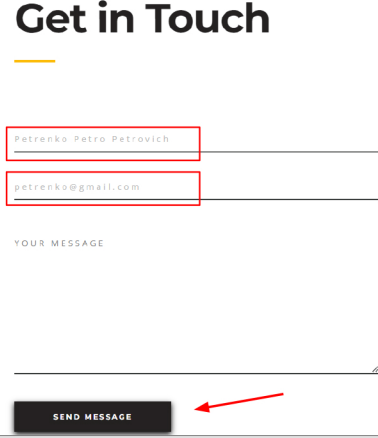



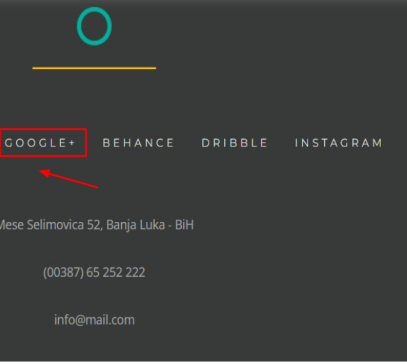

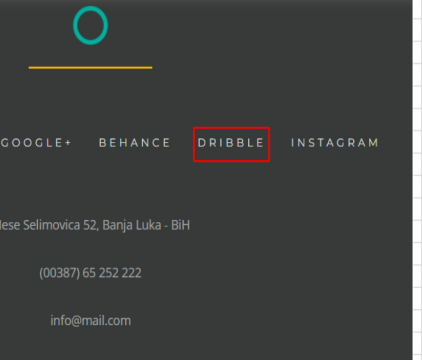
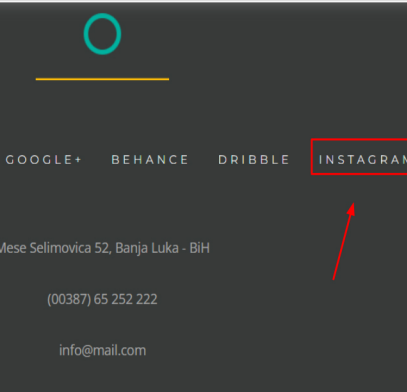


|                 |  |       |   |       |   |
|-----------------|--|-------|---|-------|---|
| Summary         | The "Choose Plan" button doesn't work in the "Price " section  | 10001 | There is no message about an invalid name.<br>The "Your name" form has no restrictions on characters  | 10002 | There is no message about an invalid email  |
| Pre-conditions  | Open the site <a href="https://devartone.github.io/OXYGEN/">https://devartone.github.io/OXYGEN/</a>  |       | Open the site <a href="https://devartone.github.io/OXYGEN/">https://devartone.github.io/OXYGEN/</a>   |       | Open the site <a href="https://devartone.github.io/OXYGEN/">https://devartone.github.io/OXYGEN/</a>   |
| Steps           | 1) Click on the "Price" button in the navigation menu<br>2) Try to choose any Plan   |       | 1) Find the "Get in Touch" section<br>2) In the "Your Name" form Enter - tqaegsdhfbagheftgardsdhfnadnsdfgndsjndsfjndzhsdfjdkghkgfjgndfsjgfdjfgsgfngfndsndsfndgnhbsadhgknenn |       | 1) Find the "Get in Touch" section<br>2) In the "Valid email" form enter - <a href="mailto:petrenkogmail.com">petrenkogmail.com</a>   |
| Expected result | Users can choose any Plan. The payment page should open  |       | The error message appears   |       | The error message appears   |
| Actual result   | The plan can't be chosen. When we click "Choose Plan" the page reloads. The "Choose Plan" button doesn't work  |       | There is no message about an invalid name.<br>Can enter more than 100 different characters in the "Your Name" form  |       | There is no message about an invalid email  |
| Post-conditions |  |       |   |       |   |
| Environment     | Version 114.0.5735.134 (Official Build) (64-bit) and other browsers  |       | Version 114.0.5735.134 (Official Build) (64-bit) and other browsers   |       | Version 114.0.5735.134 (Official Build) (64-bit) and other browsers   |
| Severity        | Critical   |       | Low   |       | Low   |
| Priority        | Critical   |       | Low   |       | Low   |
| Type of bug     | Functional   |       | Functional  |       | Functional  |
| Attachment      |   |       |    |       |   |
| ID              |  | 10004 |   | 10005 | 10006   |
| Summary         | There is no message about an invalid email   |       | There is no message about an invalid email  |       | There is no notification that the message form is empty.  |
| Pre-conditions  | Open the site <a href="https://devartone.github.io/OXYGEN/">https://devartone.github.io/OXYGEN/</a>  |       | Open the site <a href="https://devartone.github.io/OXYGEN/">https://devartone.github.io/OXYGEN/</a>   |       | Open the site <a href="https://devartone.github.io/OXYGEN/">https://devartone.github.io/OXYGEN/</a>   |
| Steps           | 1) Find the "Get in Touch" section<br>2) Enter an email without the dot - petrenko@gmailcom  |       | 1) Find the "Get in Touch" section<br>2) Enter an email without characters before the @ sign in the domain name - @gmail.com  |       | 1) Find the "Get in Touch" section<br>2) In the "Your name" form enter - Petrenko Petro Petrovich<br>3) In the "Valide email" form enter - petrenko@gmail.com<br>4) Leave the message form blank<br>5) Click on the "Send message" button |
| Expected result | The error message appears  |       | The error message appears   |       | The error message appears. We can't send the empty message  |
| Actual result   | There is no message about an invalid email   |       | There is no message about an invalid email  |       | There is no notification that the message form is empty.<br>When we click the "Send Message", nothing happens   |
| Post-conditions |  |       |   |       |   |
| Environment     | Version 114.0.5735.134 (Official Build) (64-bit) and other browsers  |       | Version 114.0.5735.134 (Official Build) (64-bit) and other browsers   |       | Version 114.0.5735.134 (Official Build) (64-bit) and other browsers   |
| Severity        | Low  |       | Low   |       | Low   |
| Priority        | Low  |       | Low   |       | Low   |
| Type of bug     | Functional   |       | Functional  |       | Functional  |
| Attachment      |   |       |    |       |   |
| ID              |  | 10007 |   | 10008 | 10009   |
| Summary         | Can't send a message with a valid name, valid email, and a message   |       | The personal OXYGEN page doesn't open on Twitter  |       | The personal OXYGEN page doesn't open on Facebook   |
| Pre-conditions  | Open the site <a href="https://devartone.github.io/OXYGEN/">https://devartone.github.io/OXYGEN/</a>  |       | Open the site <a href="https://devartone.github.io/OXYGEN/">https://devartone.github.io/OXYGEN/</a>   |       | Open the site <a href="https://devartone.github.io/OXYGEN/">https://devartone.github.io/OXYGEN/</a>   |
| Steps           | 1) Find the "Get in Touch" section<br>2) In the "Your name" form enter - Petrenko Petro Petrovich<br>3) In the "Valide email" form enter - petrenko@gmail.com<br>4) Fill out the message form<br>5) Click on the "Send message" button |       | 1) Click on the "Contact" button in the navigation menu<br>2) Click on the "Twitter" button in the "Contact" section  |       | 1) Click on the "Contact" button in the navigation menu<br>2) Click on the "Facebook" button in the "Contact" section   |
| Expected result | Message sent. Have a notification for a message that has been sent.  |       | OXYGEN's personal Twitter page should open on a new page  |       | OXYGEN's personal Facebook page should open on a new page   |
| Actual result   | When we click the "Send Message", nothing happens. The "Send message" button doesn't work.   |       | The "Twitter" button doesn't work because when you click that button, the page reloads and the OXYGEN Twitter page doesn't open   |       | The "Facebook" button doesn't work because when you click that button, the page reloads and the OXYGEN Facebook page doesn't open   |
| Post-conditions |  |       |   |       |   |
| Environment     | Version 114.0.5735.134 (Official Build) (64-bit) and other browsers  |       | Version 114.0.5735.134 (Official Build) (64-bit) and other browsers   |       | Version 114.0.5735.134 (Official Build) (64-bit) and other browsers   |
| Severity        | Critical   |       | Critical  |       | Critical  |
| Priority        | Critical   |       | Critical  |       | Critical  |
| Type of bug     | Functional   |       | Functional  |       | Functional  |
| Attachment      |   |       |    |       |   |
| ID              |  | 10010 |   | 10011 | 10012   |
| Summary         | The personal OXYGEN page doesn't open on Google+   |       | The personal OXYGEN page doesn't open on Behance  |       | The personal OXYGEN page doesn't open on Dribble  |
| Pre-conditions  | Open the site <a href="https://devartone.github.io/OXYGEN/">https://devartone.github.io/OXYGEN/</a>  |       | Open the site <a href="https://devartone.github.io/OXYGEN/">https://devartone.github.io/OXYGEN/</a>   |       | Open the site <a href="https://devartone.github.io/OXYGEN/">https://devartone.github.io/OXYGEN/</a>   |
| Steps           | 1) Click on the "Contact" button in the navigation menu<br>2) Click on the "Google+" button in the "Contact" section   |       | 1) Click on the "Contact" button in the navigation menu<br>2) Click on the "Behance" button in the "Contact" section  |       | 1) Click on the "Contact" button in the navigation menu<br>2) Click on the "Dribble" button in the "Contact" section  |
| Expected result | OXYGEN's personal Google+ page should open on a new page   |       | OXYGEN's personal Behance page should open on a new page  |       | OXYGEN's personal Dribble page should open on a new page  |
| Actual result   | The "Google+" button doesn't work because when you click that button, the page reloads and the OXYGEN Google+ page doesn't open  |       | The "Behance" button doesn't work because when you click that button, the page reloads and the OXYGEN Behance page doesn't open   |       | The "Dribble" button doesn't work because when you click that button, the page reloads and the OXYGEN Dribble page doesn't open   |
| Post-conditions |  |       |   |       |   |
| Environment     | Version 114.0.5735.134 (Official Build) (64-bit) and other browsers  |       | Version 114.0.5735.134 (Official Build) (64-bit) and other browsers   |       | Version 114.0.5735.134 (Official Build) (64-bit) and other browsers   |
| Severity        | Critical   |       | Critical  |       | Critical  |
| Priority        | Critical   |       | Critical  |       | Critical  |
| Type of bug     | Functional   |       | Functional  |       | Functional  |
| Attachment      |   |       |    |       |   |
| ID              |  | 10013 |   |       |   |
| Summary         | The personal OXYGEN page doesn't open on Instagram   |       |   |       |   |
| Pre-conditions  | Open the site <a href="https://devartone.github.io/OXYGEN/">https://devartone.github.io/OXYGEN/</a>  |       |   |       |   |
| Steps           | 1) Click on the "Contact" button in the navigation menu<br>2) Click on the "Instagram" button in the "Contact" section   |       |   |       |   |
| Expected result | OXYGEN's personal Instagram page should open on a new page   |       |   |       |   |
| Actual result   | The "Instagram" button doesn't work because when you click that button, the page reloads and the OXYGEN Instagram page doesn't open  |       |   |       |   |
| Post-conditions |  |       |   |       |   |
| Environment     | Version 114.0.5735.134 (Official Build) (64-bit) and other browsers  |       |   |       |   |
| Severity        | Critical   |       |   |       |   |
| Priority        | Critical   |       |   |       |   |
| Type of bug     | Functional   |       |   |       |   |
| Attachment      |   |       |   |       |   |