


# Employee Data Analysis using Excel



STUDENT NAME:DEVA DHARSHINI K

REGISTER NO : 312202137

DEPARTMENT : B.COM GENERAL

COLLEGE : MOHAMED SATHAK COLLEGE OF ARTS AND SCIENCE  
SHOLLINGANALLUR, CHENNAI.



**PROJECT TITLE**



# **Employee Performance Analysis using Excel**

# AGENDA

1. Problem Statement
2. Project Overview
3. End Users
4. Our Solution and Proposition
5. Dataset Description
6. Modelling Approach
7. Results and Discussion
8. Conclusion



# PROBLEM STATEMENT

A large dataset of employee information in Excel, including personal details, job roles, performance metrics, and attendance records. Despite having this data, we face challenges in efficiently analyzing- and leveraging this information for decision-making.

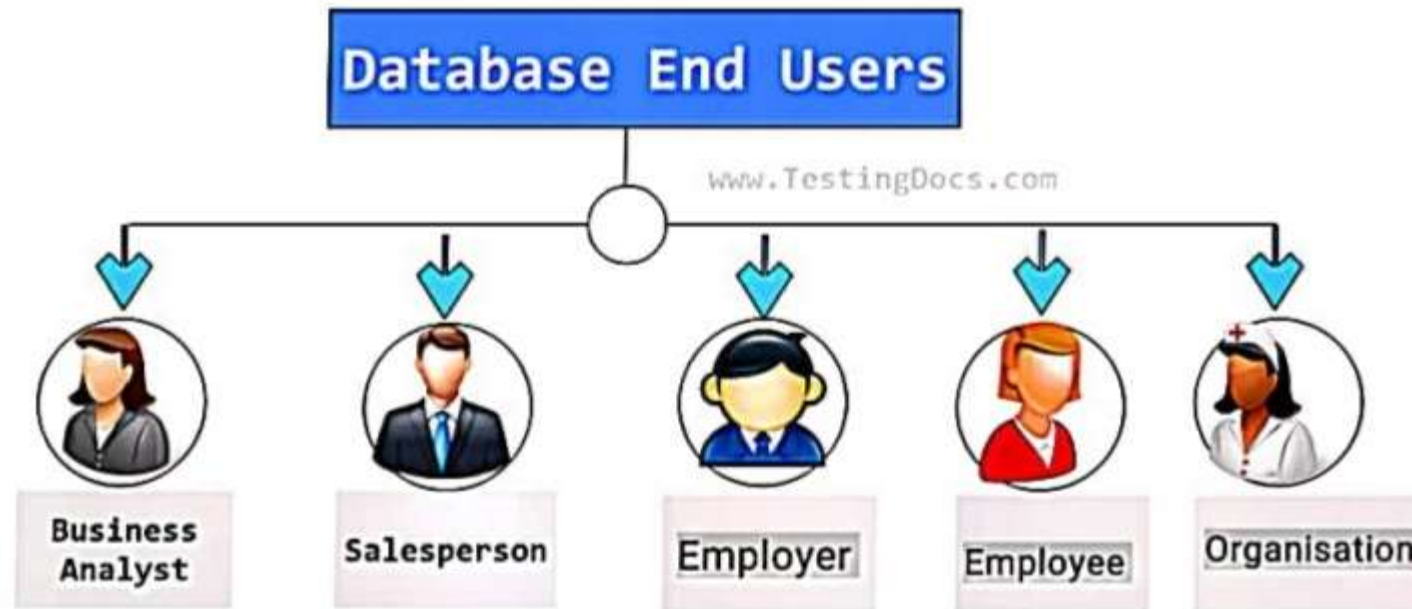


# PROJECT OVERVIEW

It is a summary of employee dataset analysis the performance of various employees by consulting the various factors like employee type current employ rating employee status and business unit gender and raw labels and future starts and there achievements said to be the employee performance analysis in order to check the trains and different categories like high medium low performance level of the employees



# WHO ARE THE END USERS?



# OUR SOLUTION AND ITS VALUE PROPOSITION



Conditions Formatting – Missing  
Filter – Remove  
Formulae – Performance  
Pivot – Summary  
Gragh - Data Visualization



# Dataset Description

Employee dataset - Kaggle 26 Features

Employee ID -DE5B5E0E981696191474813EBC226A7F

Name – Text

Performance Level - Very High, High, Medium, Low

Gender - Male, Female

Employee Ratings



# THE "WOW" IN OUR SOLUTION



Performance level

IFS(Z8-5,"VERY HIGH" 28 -4,"HIGH", 28>-3,"MED",  
TRUE, "LOW")



# MODELLING

Data collection:

- 1). Department
- 2). Division
- 3). Job Function
- 4). Employee Classification

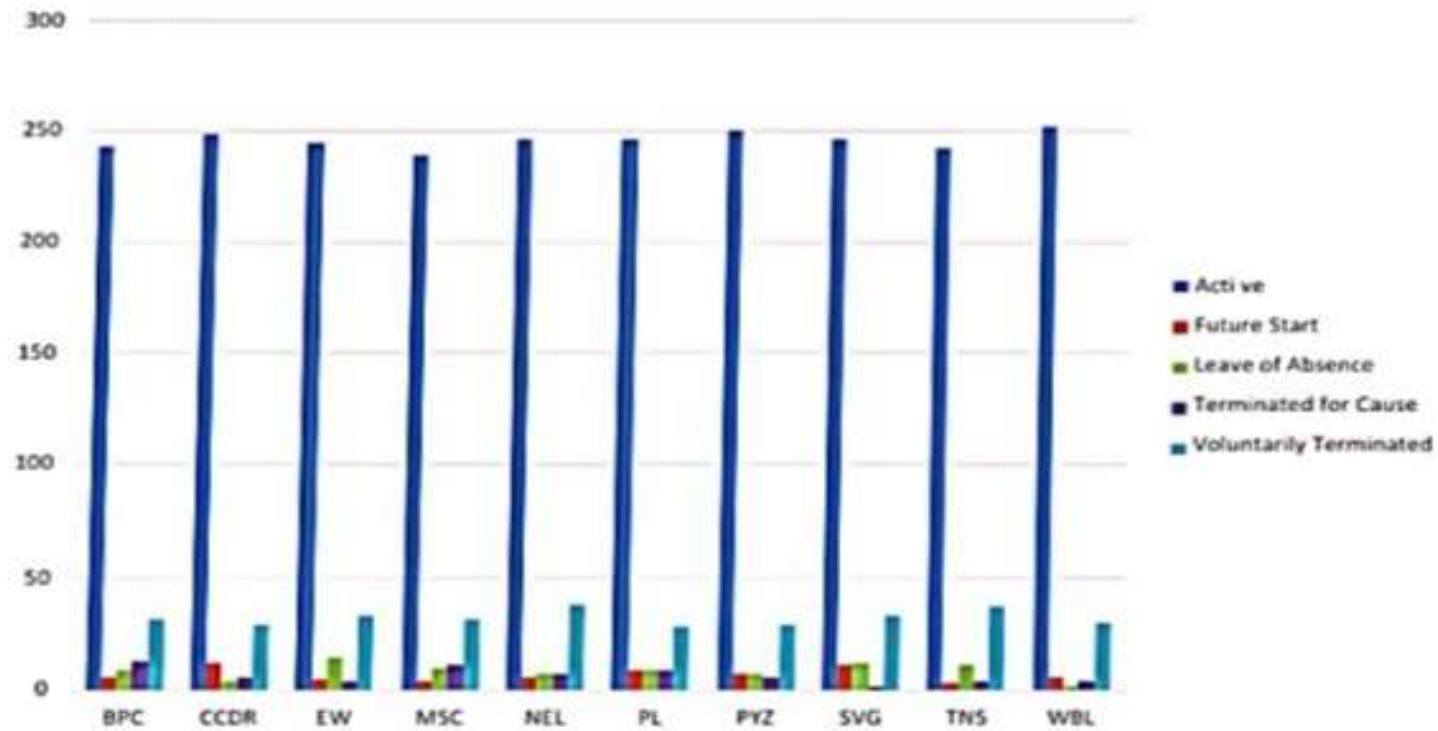
DATA CLEANING:

- 1). Start date
- 2). End date

PERFORMANCE LEVEL:

- 1). Very high
- 2). High
- 3). Medium
- 4). Low

# RESULTS



# conclusion

In summary, a comprehensive conclusion for a data analysis in a research study involves a strategic synthesis of key finding of the performance level of an each employee specifically and their implications, contribution to the organisation as a brief.