

Save as PDF

Clear\_All\_Slicer

## Retail Supply Chain Sales Performance Dashboard

Returned

Not

Yes

Region

Central

East

South

West

Ship Mode

First Class

Same Day

Second Class

Standard Class

Segment

Consumer

Corporate

Home Office

Category

Furniture

Office Supplies

Technology



Sum of Sales

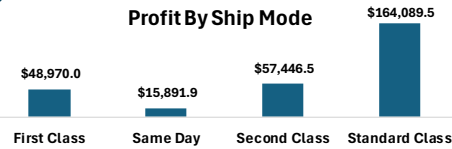
\$2,297,201.1



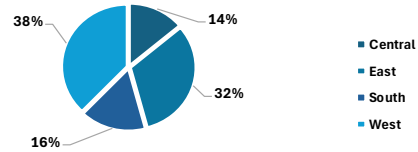
Sum of Profit

\$286,397.8

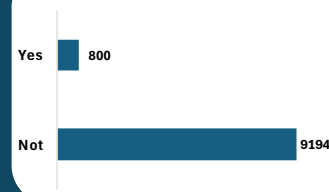
### Profit By Ship Mode



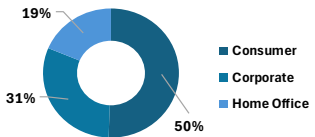
### Profit By Region



### Count Of Returned



### Sales By Segement



### Sales By Category and Subcategory

