

WORKFORCE ANALYTICS DASHBOARD

Department

All

Count of Employees

100%

Attrition

237

Attrition Rate

16.12%

Avg Age

36.92

Avg Salary

6.50K

Avg Years

7.0

Attrition by Gender

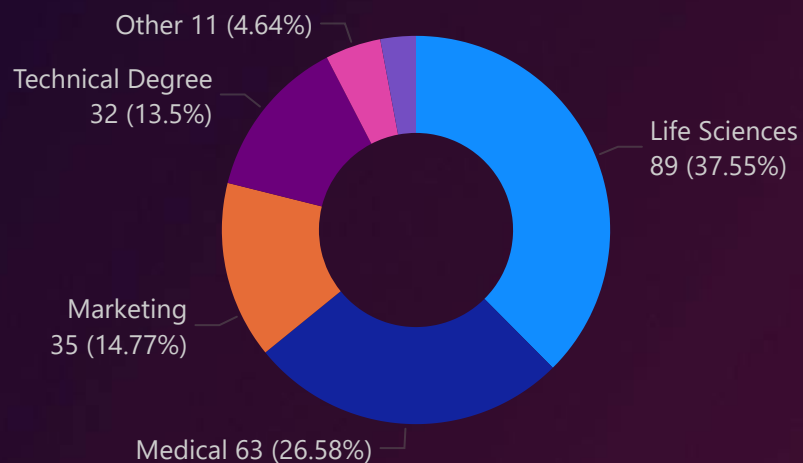
Male

140

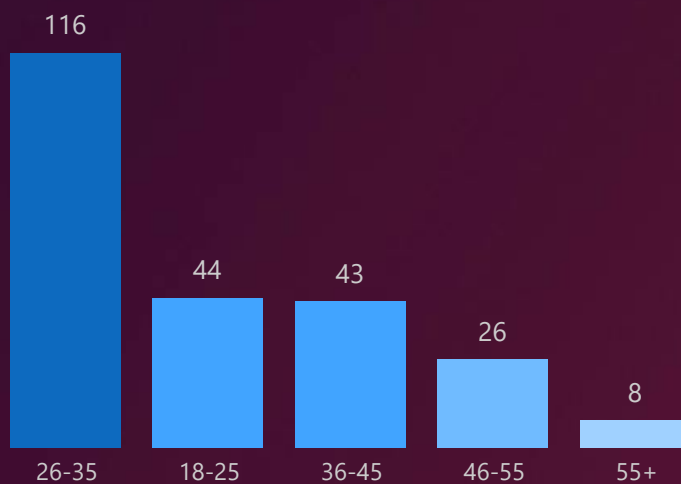
Female

79

Attrition by Education




Attrition by Age



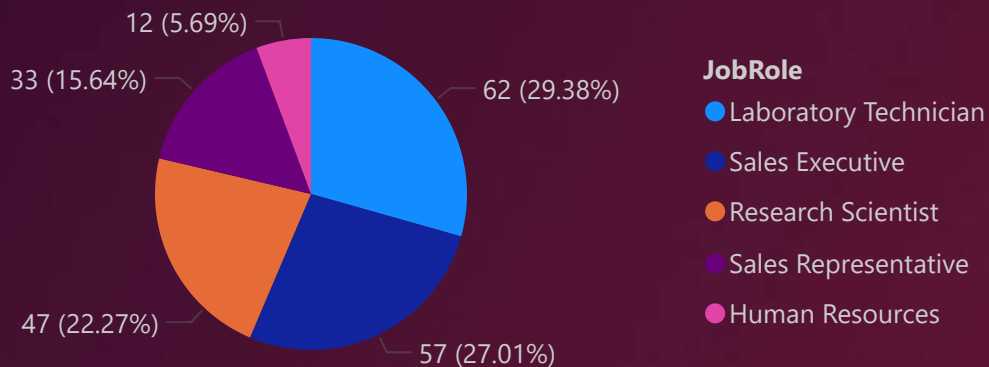
Job Satisfaction based on Job roles

JobRole	1	2	3	4	Total
Sales Representative	7	10	9	7	33
Sales Executive	16	9	18	14	57
Research Scientist	13	10	15	9	47
Research Director	0	1	1	0	2
Manufacturing Director	2	2	4	2	10
Manager	1	2	1	1	5
Laboratory Technician	20	8	21	13	62
Human Resources	5	2	3	2	12
Healthcare Representative	2	2	1	4	9
Total	66	46	73	52	237

Attrition by Salary



Attrition by Salary



Attrition by Years at Company

