

# Credit Card Transaction Report

Revenue  
**55M**

Amount  
**45M**

Total Intrest  
**8M**

Count  
**656K**

Card_Category	Sum of Revenue	Sum of Total_Trans_Amt	Sum of Interest_Earned
Blue	46139398	36957875	6495888
Silver	5586332	4586746	812081
Gold	2454072	2024078	373784
Platinum	1135608	953314	161629
<b>Total</b>	<b>55315410</b>	<b>44522013</b>	<b>7843382</b>

Q4

Q3

Q2

Q1

F

M

Week\_Start\_Date

All

Silver

Blue

Gold

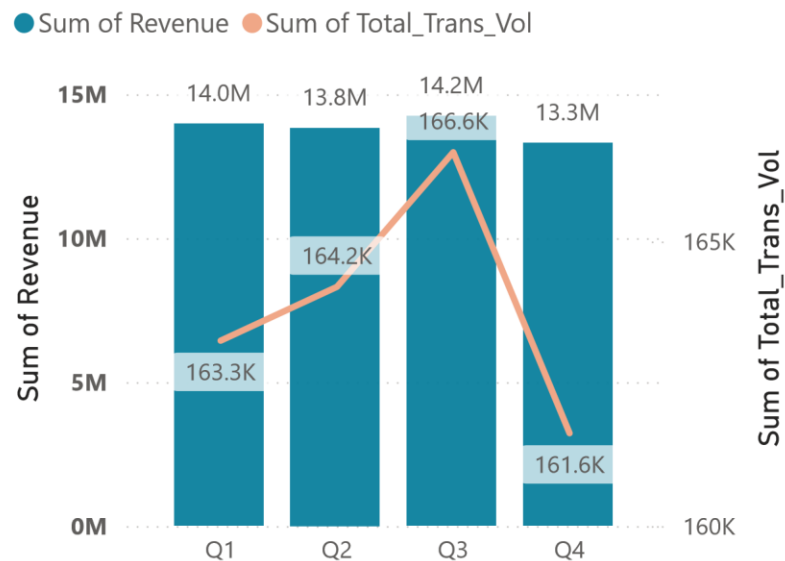
Platinum

Med

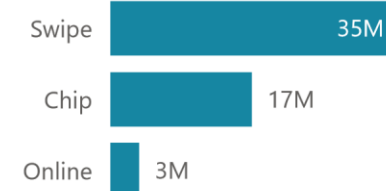
Low

High

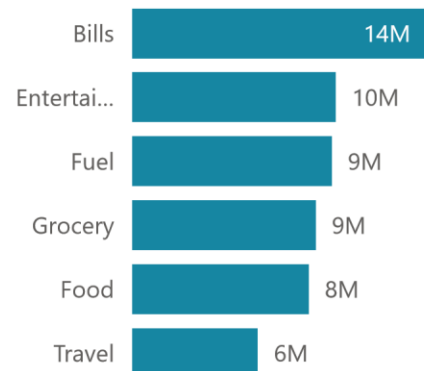
### QTR Revenue and Total\_Trans\_Count



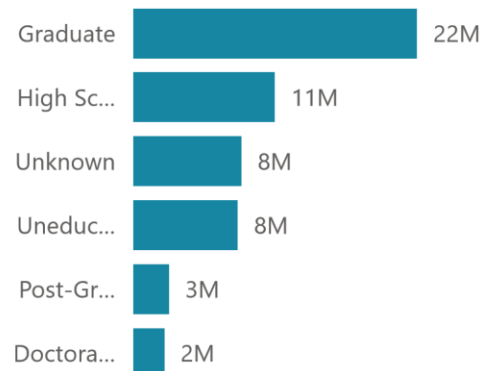
### Revenue by Use Chip



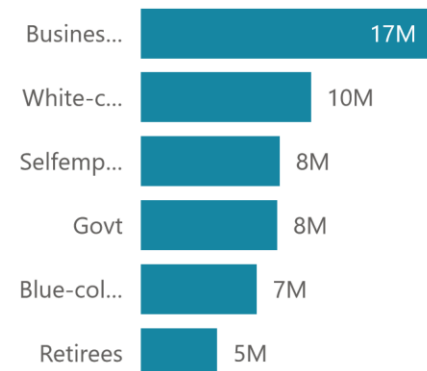
### Revenue by Expenditure Type



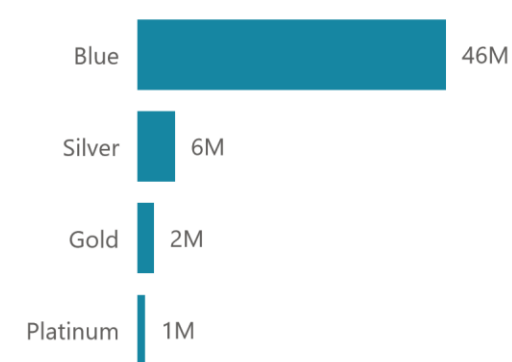
### Revenue by Education



### Revenue by Customer Job



### Revenue by Card Category



# Credit Card Customer Report

Revenue

55M

Income

576M

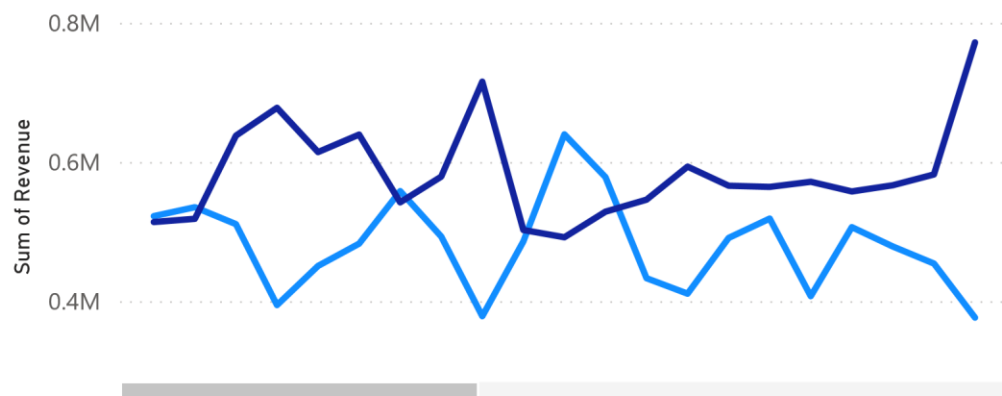
Total Intrest

8M

CSS

3.19

Revenue by Week



Q4

Q3

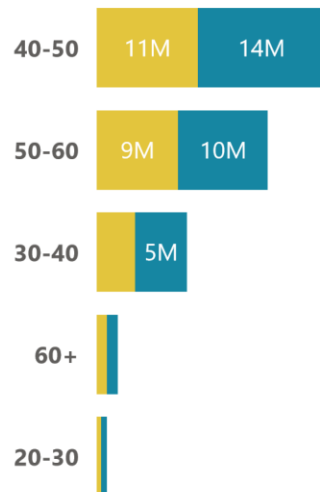
Q2

Q1

Week\_Start\_Date

All

Revenue by Age group



M

30M

F

25M

Silver

Blue

Gold

Platinum

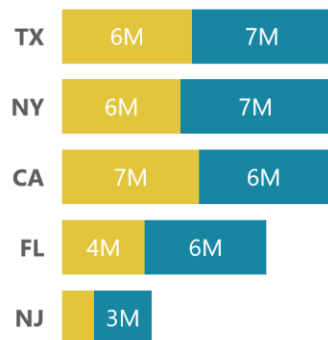
Swipe

Online

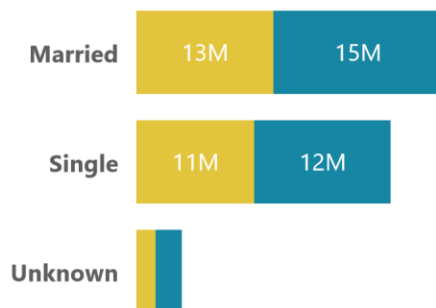
Chip

Customer_Job	Sum of Revenue	Sum of Interest_Earned	Sum of Income
Blue-collar	6904279	952801	72262158
Businessman	17387832	2539390	186959919
Govt	8111701	1160016	88773989
Retirees	4535184	630359	48675030
Selfemployeed	8261758	1119742	75313288
White-collar	10114656	1441074	103930055
<b>Total</b>	<b>55315410</b>	<b>7843382</b>	<b>575914439</b>

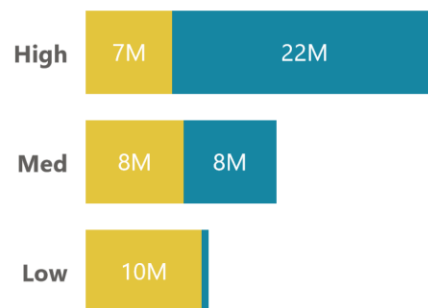
Top 5 States



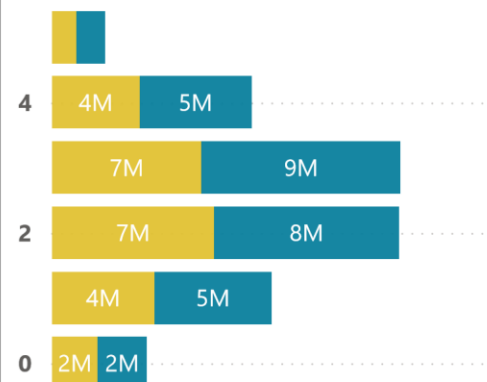
Revenue by Marital Status



Revenue by Income



Revenue by Dependent count



Revenue by Education Level

