

REAL ESTATE DASHBOARD

8

Count of city

40K

Sum of Total_Rooms

7038

Count of total location

10.19

Average of BHK

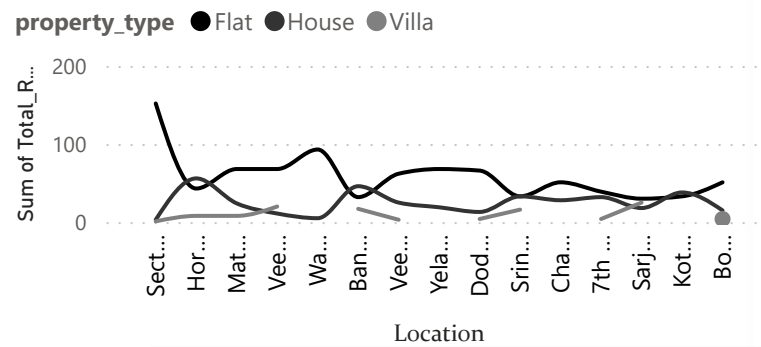
Property type

All

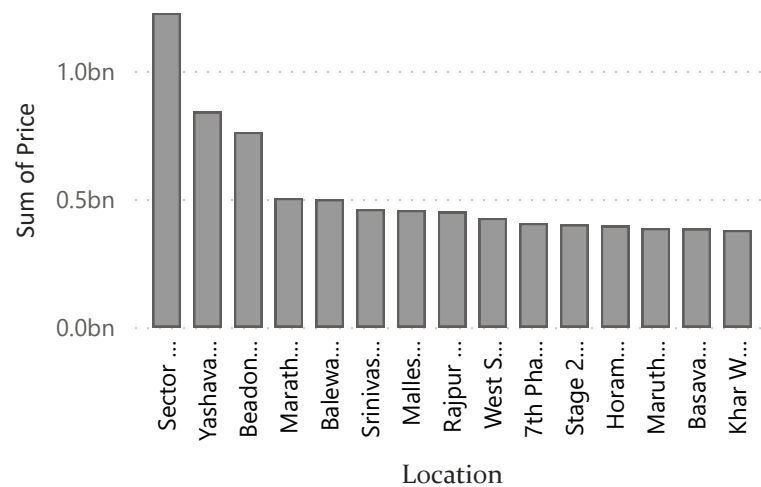
City

All

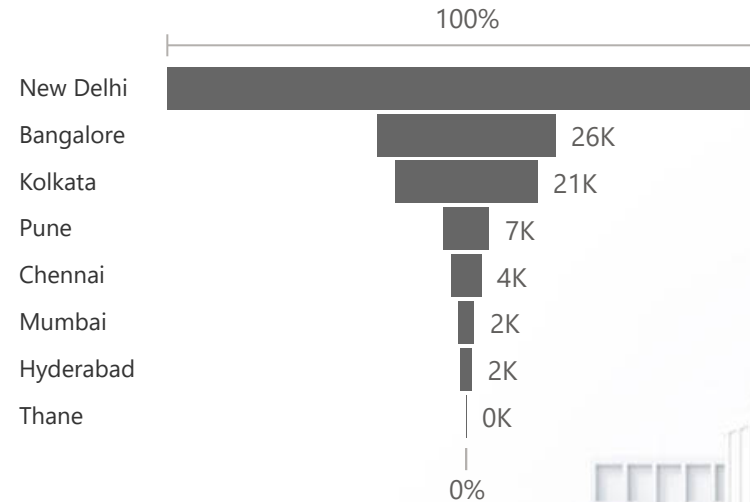
Sum of Total_Rooms by Location and property_type



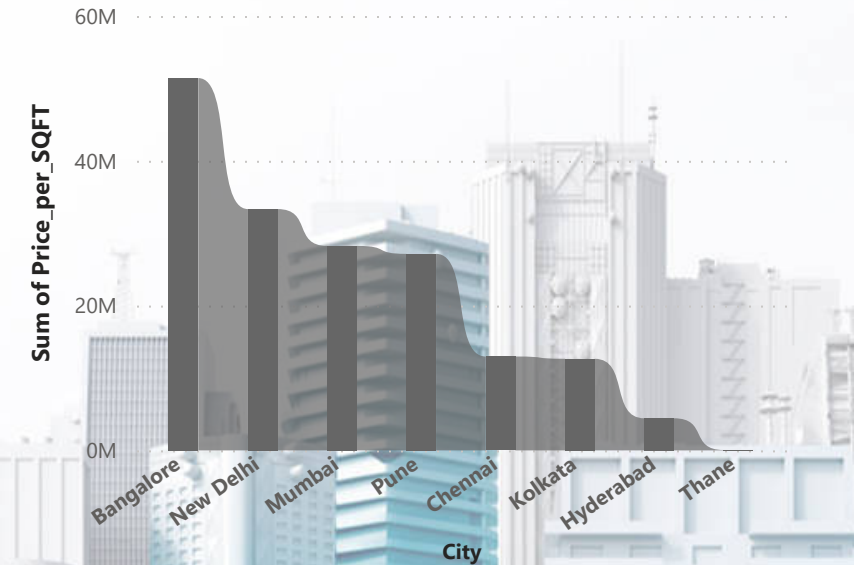
Sum of Price by Location



Sum of BHK by city



Sum of Price_per_SQFT by city



Few interesting points:-

At 51425000, Bangalore had the highest Sum of Price_per_SQFT and was 93,809.79% higher than Thane, which had the lowest Sum of Price_per_SQFT at 54760.

Bangalore accounted for 30.20% of Sum of Price_per_SQFT.

Across all 8 city, Sum of Price_per_SQFT ranged from 54760 to 51425000.

Flat had the highest total Sum of Total_Rooms at 25308, followed by House at 12229 and Villa at 2421.

Sector 12 Dwarka, New Delhi in property_type Flat made up 0.38% of Sum of Total_Rooms.

House had the highest average Sum of Total_Rooms at 5.67, followed by Villa at 4.72 and Flat at 4.57.