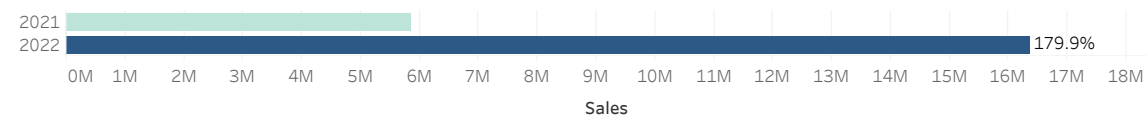


Bike Haven Overall Performance

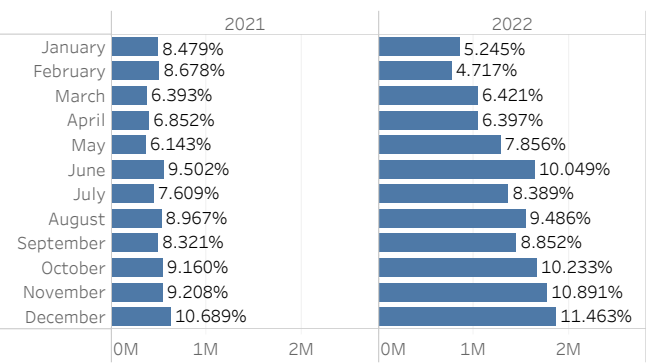
Sales Dashboard	Top 10 Products by Sales	Top 10 Customers by Sales	Sales Vs Budget	Sales by Region	Product Category Vs Sales	Region Wise Product Demand
-----------------	--------------------------	---------------------------	-----------------	-----------------	---------------------------	----------------------------

SALES REPORT DASHBOARD

Year Wise Sales

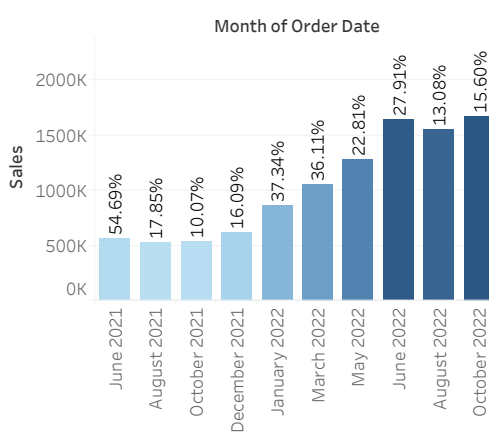


Contribution in total sales

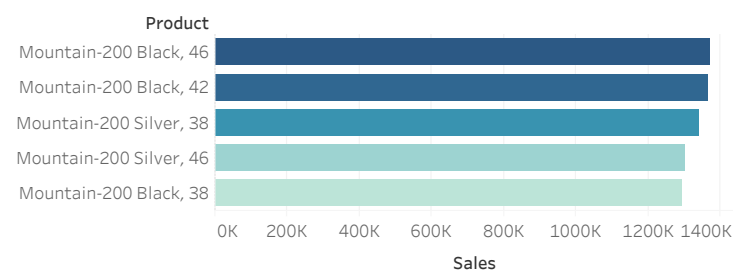


Top/Bottom N Products
5

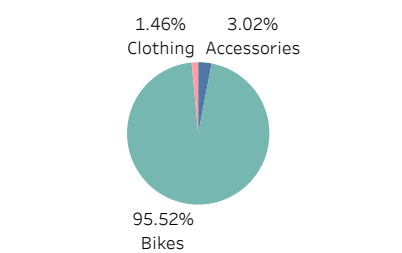
Most Successful Months



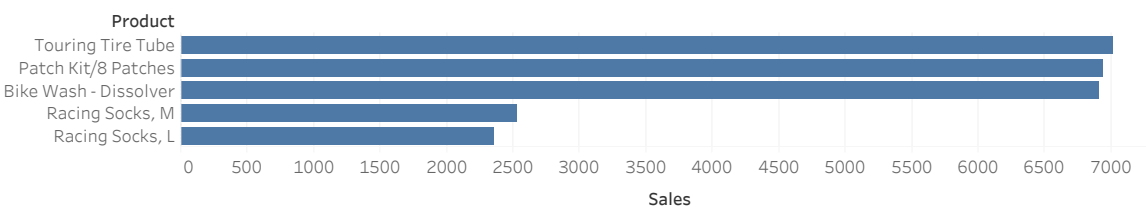
Top Product by Sales (Selling the most)



Category Wise Sales

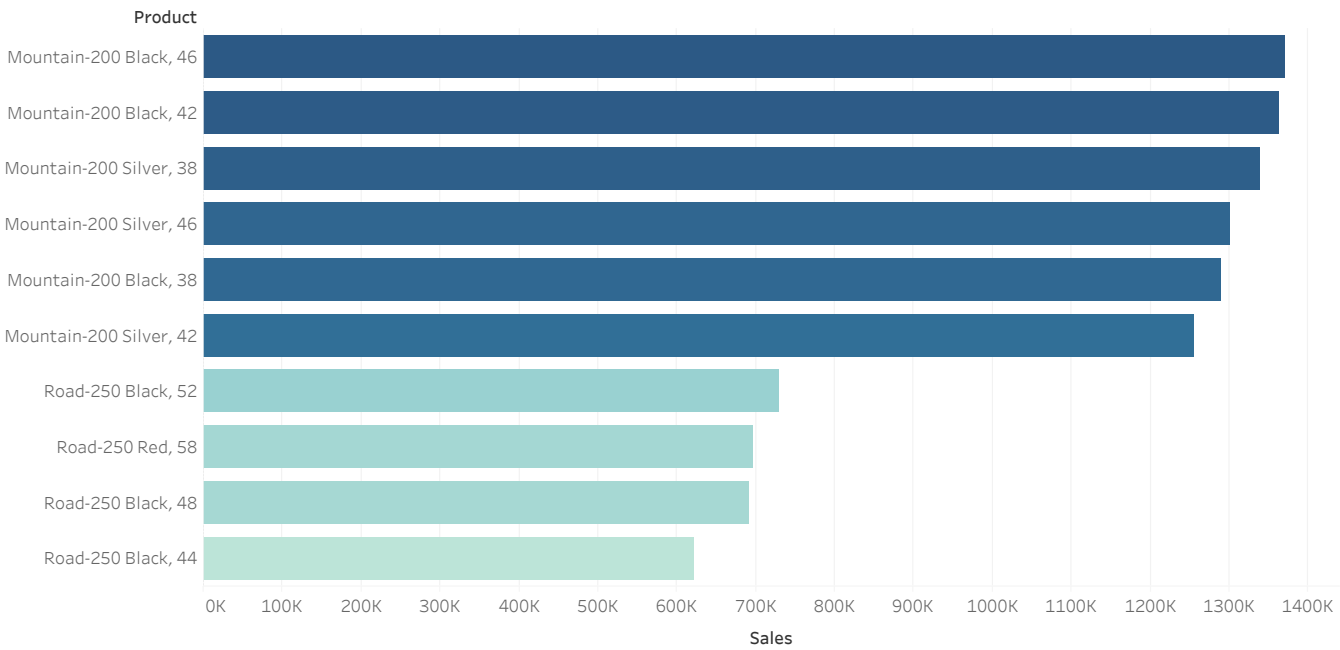


Bottom Products by Sales (Need more attention)



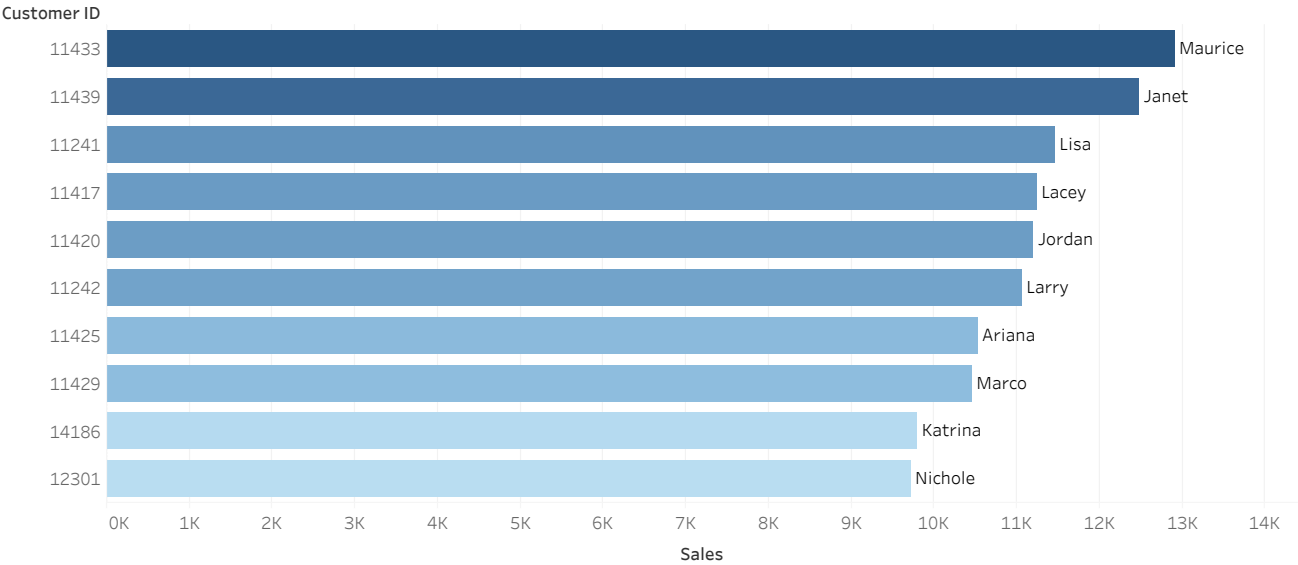
Bike Haven Overall Performance

Sales Dashboard	Top 10 Products by Sales	Top 10 Customers by Sales	Sales Vs Budget	Sales by Region	Product Category Vs Sales	Region Wise Product Demand
-----------------	--------------------------	---------------------------	-----------------	-----------------	---------------------------	----------------------------



Bike Haven Overall Performance

Sales Dashboard	Top 10 Products by Sales	Top 10 Customers by Sales	Sales Vs Budget	Sales by Region	Product Category Vs Sales	Region Wise Product Demand
-----------------	--------------------------	---------------------------	-----------------	-----------------	---------------------------	----------------------------

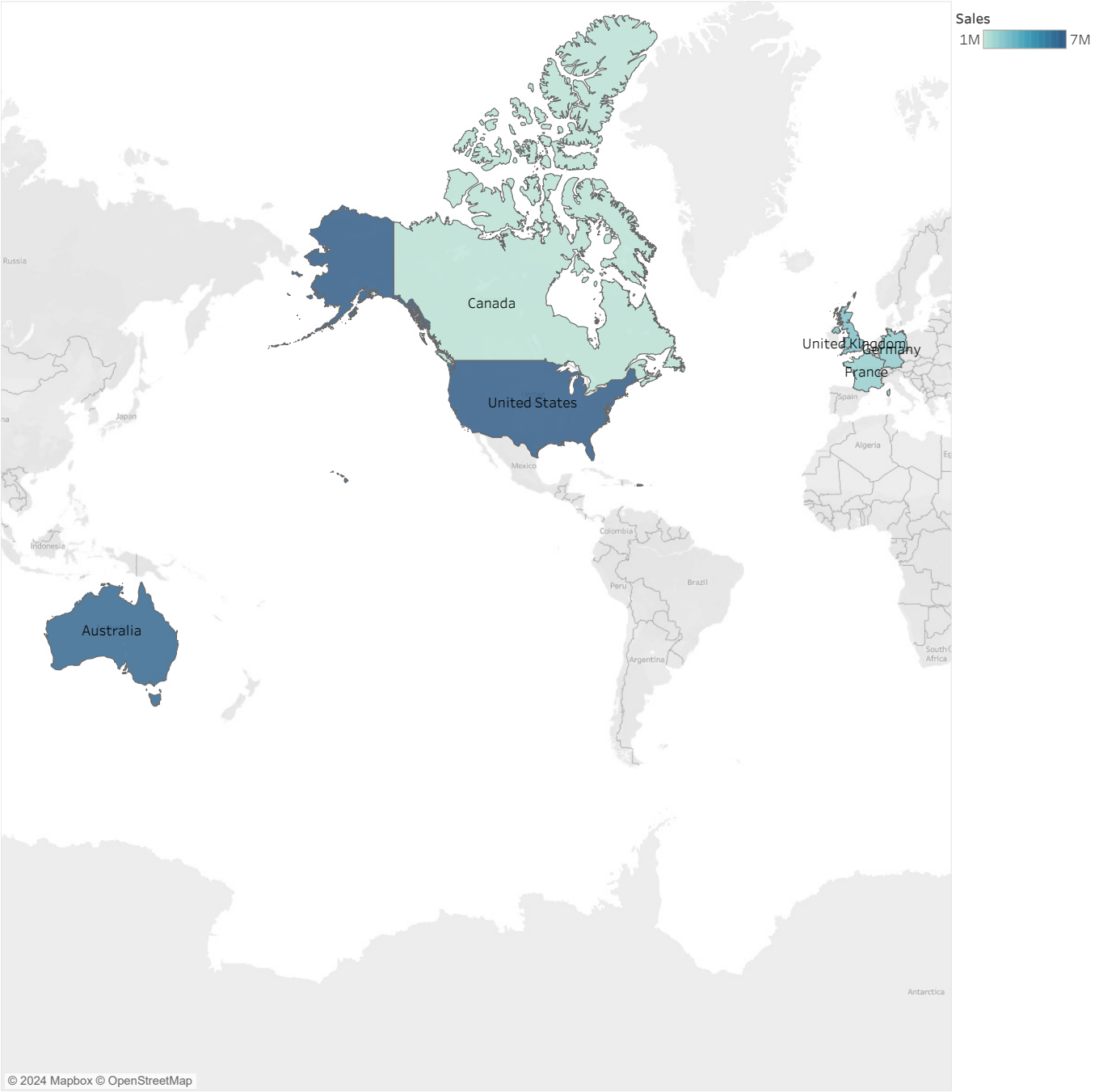


Bike Haven Overall Performance

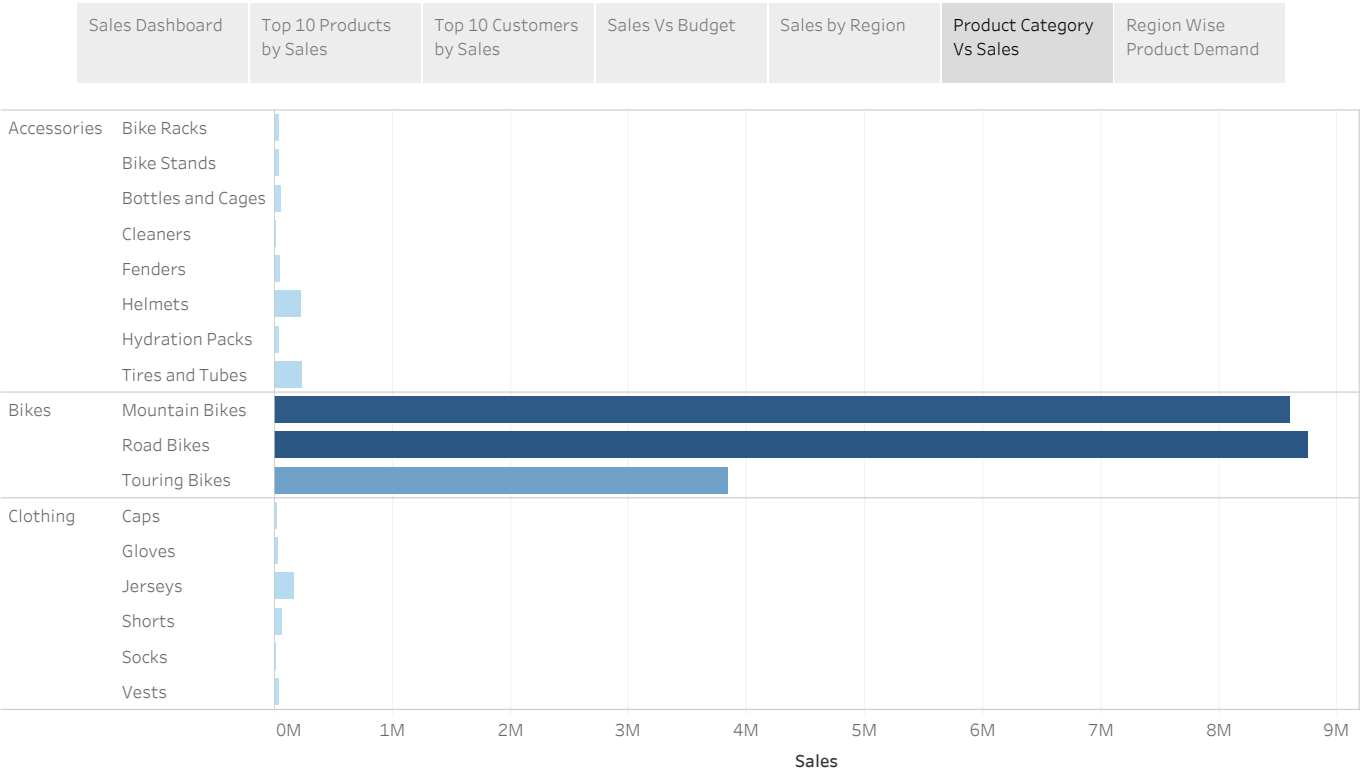
	Sales Dashboard		Top 10 Products by Sales		Top 10 Customers by Sales		Sales Vs Budget	Sales by Region		Product Category Vs Sales		Region Wise Product Demand
	January	February	March	April	May	June	July	August	September	October	November	December
2021	800,000	800,000	1,000,000	1,000,000	1,100,000	1,100,000	1,500,000	1,500,000	1,500,000	1,500,000	1,500,000	2,000,000
	495,364	506,994	373,483	400,336	358,878	555,160	444,558	523,917	486,178	535,160	537,956	624,502
	-38.1	-36.6	-62.7	-60.0	-67.4	-49.5	-70.4	-65.1	-67.6	-64.3	-64.1	-68.8
2022	800,000	800,000	1,000,000	1,000,000	1,100,000	1,100,000	220,000	1,500,000	1,100,000	500,000	700,000	900,000
	857,690	771,349	1,049,907	1,046,023	1,284,593	1,643,178	1,371,676	1,551,066	1,447,496	1,673,293	1,780,920	1,874,360
	7.2	-3.6	5.0	4.6	16.8	49.4	523.5	3.4	31.6	234.7	154.4	108.3

Bike Haven Overall Performance

Sales Dashboard	Top 10 Products by Sales	Top 10 Customers by Sales	Sales Vs Budget	Sales by Region	Product Category Vs Sales	Region Wise Product Demand
-----------------	--------------------------	---------------------------	-----------------	-----------------	---------------------------	----------------------------



Bike Haven Overall Performance



Sales

Bike Haven Overall Performance

Sales Dashboard	Top 10 Products by Sales	Top 10 Customers by Sales	Sales Vs Budget	Sales by Region	Product Category Vs Sales	Region Wise Product Demand
-----------------	--------------------------	---------------------------	-----------------	-----------------	---------------------------	----------------------------

