

Credit Card Customer Report

Total Revenue

55.3M

Total Interest

7.8M

Total Income

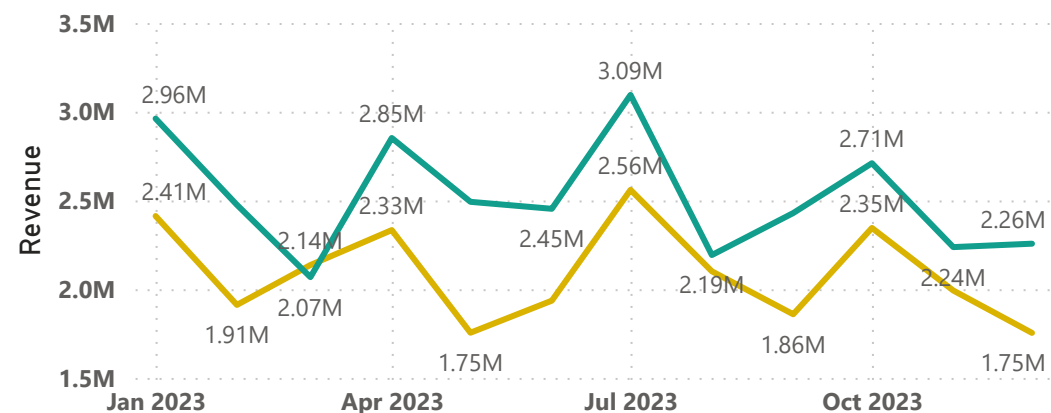
576M

CSS

3.19

Revenue Vs Gender

Gender ● F ● M



Q4

Q3

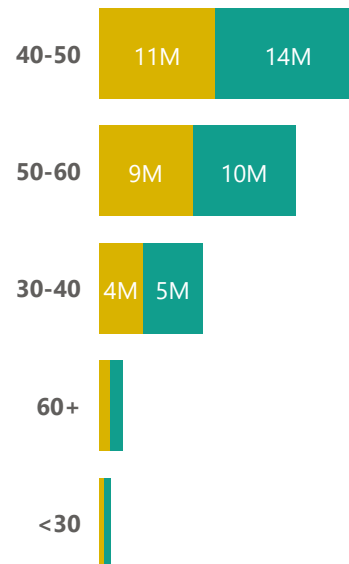
Q2

Q1

Week_Start_Date

All

Age Group



M

30M

F

25M

Medium

Low

High

Silver

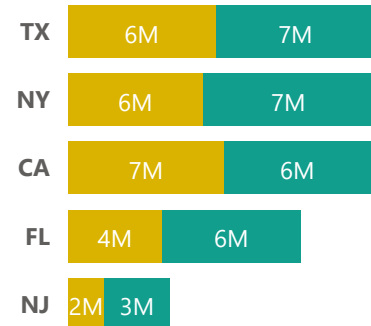
Blue

Gold

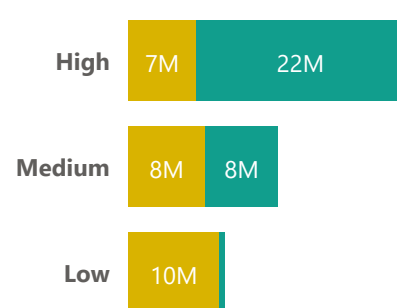
Platinum

Customer_Job	Revenue	Sum of Total_Trans_Amt	Sum of income
Businessman	17387832	14285412	186959919
White-collar	10114656	8221742	103930055
Selfemployeed	8261758	6395026	75313288
Govt	8111701	6507875	88773989
Blue-collar	6904279	5488838	72262158
Retirees	4535184	3623120	48675030
Total	55315410	44522013	575914439

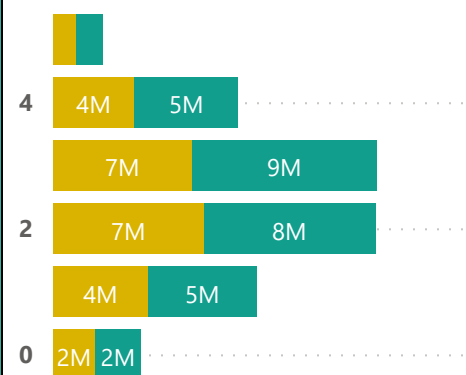
Top 5 States



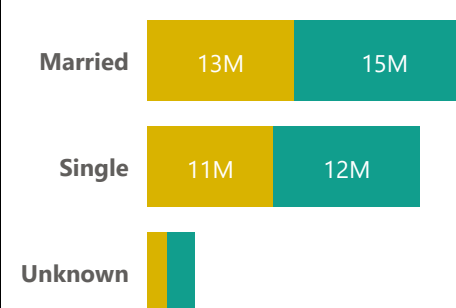
Salary Group



Dependent Count



Marital Status



Education Level

