

# Summary

31-01-2018

31-03-2021



Case\_Type

All

Specialty\_Na...

All

Average

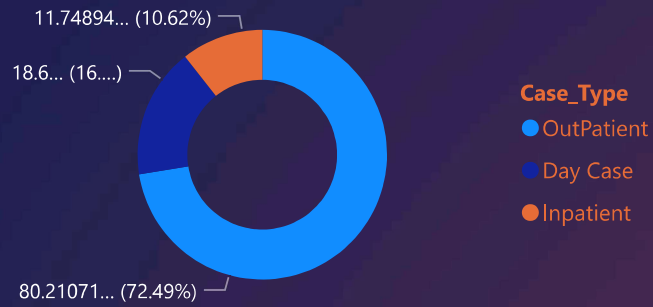
Median

709K

Latest Month wait List

640K

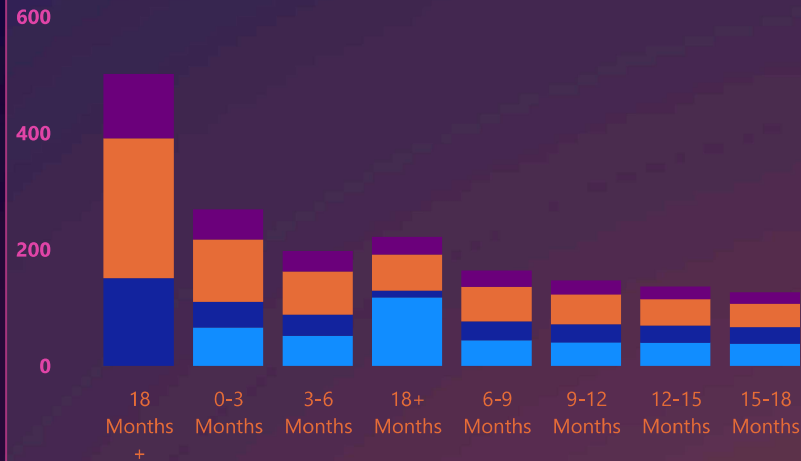
PY Latest Month Wait List



## Average Wait List by Time\_Bands and Age\_Profile

Age\_Profile

- 0-15
- 0-15
- 16-64
- 65+



Breast Surgery

118.55

Avg/Med Wait List

Accident & Emergency

111.19

Avg/Med Wait List

Anaesthetics

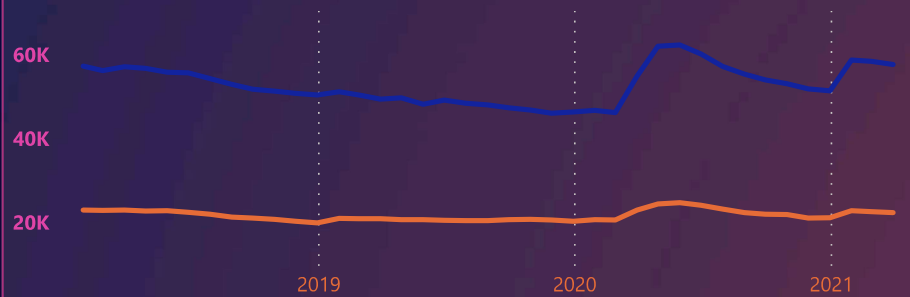
30.64

Avg/Med Wait List

## Sum of Total by Archive\_Date and Case\_Type

Case\_Type

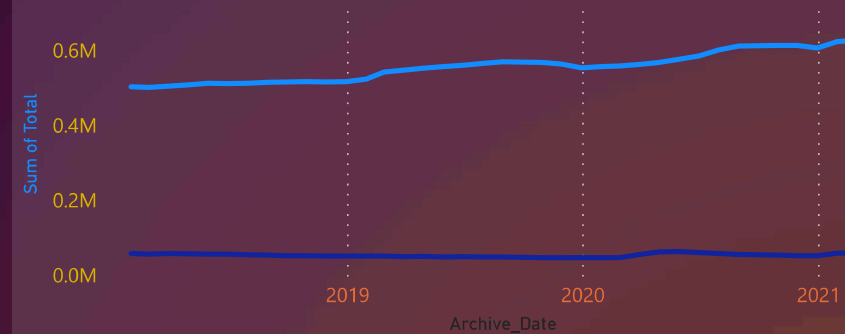
- Day Case
- Inpatient



## Sum of Total by Archive\_Date and Case\_Type

Case\_Type

- Day Case
- OutPatient



# Detailed View

Archive\_Date

31-01-2018

31-03-2021

Case\_Type

All

Specialty\_Name

All

Time\_Bands

All

Age\_Profile

All

Archive_Date	Day Case	Inpatient	OutPatient	Total
31 March 2021	57631	22342	628756	708729
28 February 2021	58378	22558	626895	707831
31 January 2021	58691	22765	622963	704419
			622963	622963
18 Months +			170983	170983
0-3 Months			140711	140711
3-6 Months			95109	95109
6-9 Months			58278	58278
9-12 Months			57305	57305
12-15 Months			54632	54632
15-18 Months			45945	45945
General Surgery	9651	3886		13537
0-3 Months	3749	1140		4889
3-6 Months	2377	733		3110
18+ Months	760	745		1505
6-9 Months	876	367		1243
9-12 Months	878	350		1228
12-15 Months	618	302		920
15-18 Months	393	249		642
Orthopaedics	5784	5302		11086
0-3 Months	2223	1611		3834
3-6 Months	1116	1243		2359
18+ Months	689	718		1407
9-12 Months	543	515		1058
12-15 Months	510	481		991
Total	2059882	845348	21735739	24640969