

Credit Card Transection Report

Week_Start_Date

All

Q4

Q3

Q2

Q1

Med

Low

High

F

M

Silver

Blue

Gold

Platinum

Revenue

55M

Interest Earned

7.8M

Tranx Amount

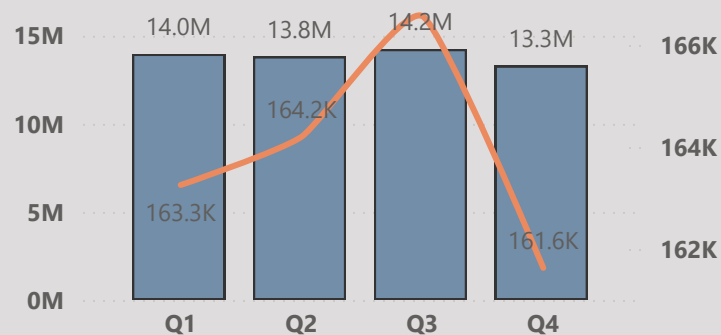
44.5M

Tranx Count

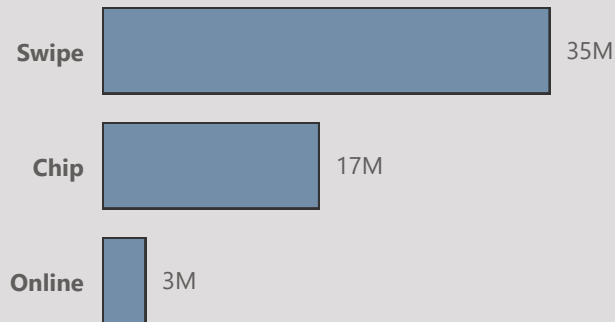
655.7K

Revenue and Sum of Total Trans by Qtr

Sum of Revenue Sum of Total_Trans_Vol

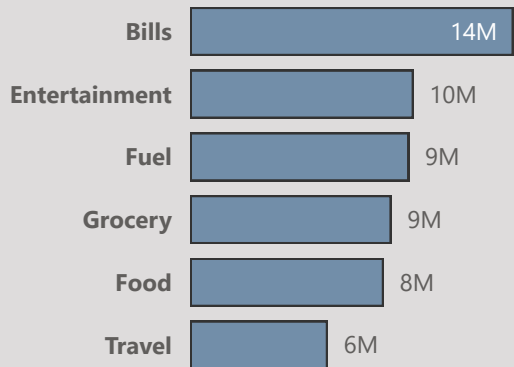


Revenue by Chip

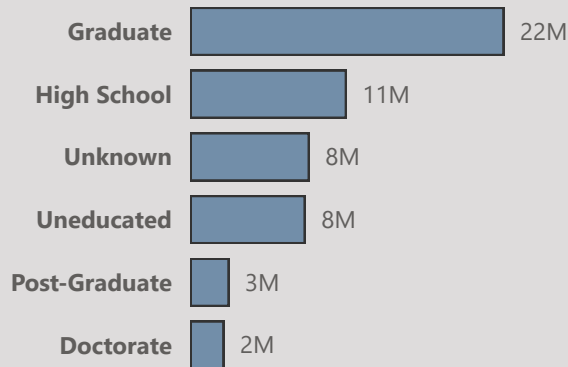


Card_Category	Sum of Revenue	Sum of Total_Trans_Amt	Sum of Interest_Earned
Blue	46139398	36957875	64,95,887.74
Gold	2454072	2024078	3,73,784.16
Platinum	1135608	953314	1,61,629.05
Silver	5586332	4586746	8,12,081.28
Total	55315410	44522013	78,43,382.23

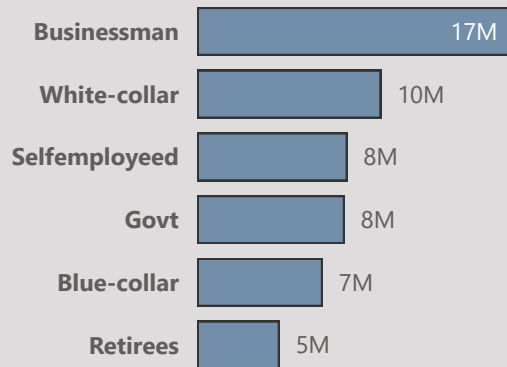
Revenue by Exp Type



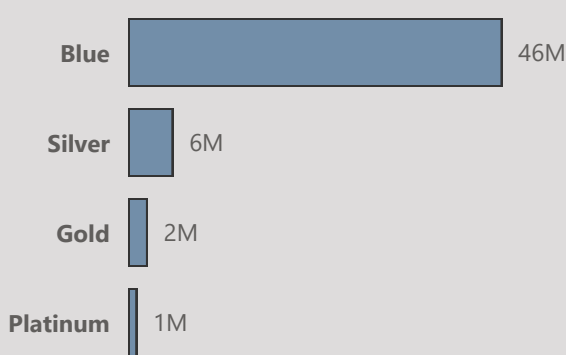
Revenue by Education



Revenue by Customer Job



Revenue by Cards



Credit Card Customer Report

Week_Start_Date

All

Q4

Q3

Q2

Q1

Revenue

55M

Interest Earned

7.8M

Total Income

576M

CS Score

3.19

M

30M

F

25M

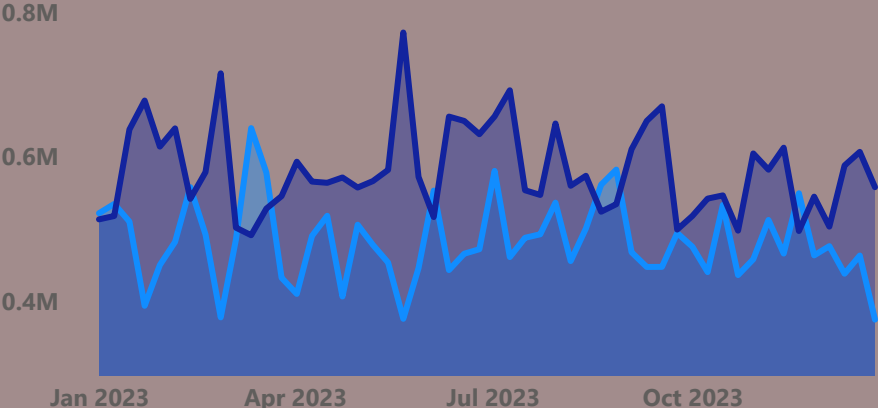
Silver

Blue

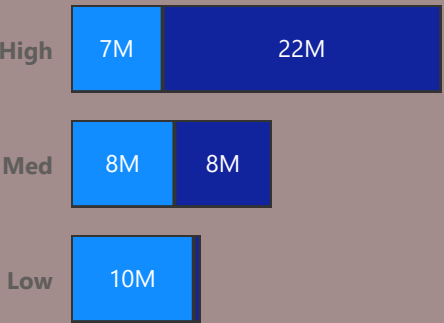
Gold

Platinum

Revenue by Week



Revenue by Income Group

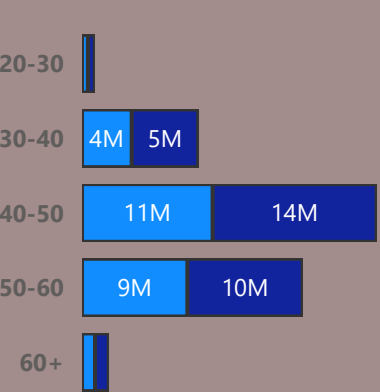


Customer_Job	Sum of Revenue	Sum of Interest_Earned	Sum of Income
White-collar	10114656	14,41,073.93	103930055
Selfemployeed	8261758	11,19,741.81	75313288
Retirees	4535184	6,30,359.24	48675030
Govt	8111701	11,60,016.37	88773989
Businessman	17387832	25,39,390.31	186959919
Blue-collar	6904279	9,52,800.57	72262158
Total	55315410	78,43,382.23	575914439

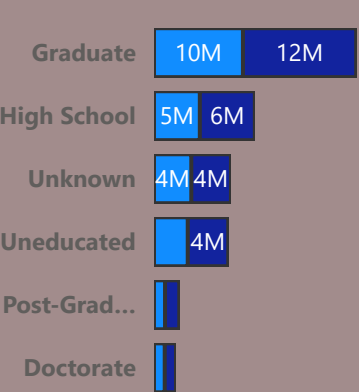
Revenue by Dependent



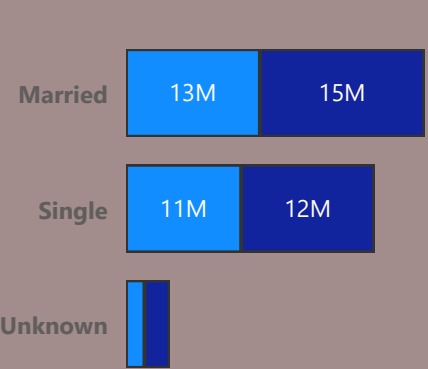
Revenue by Age Group



Revenue by Education



Revenue by Marital status



Revenue by Top 5 State

