

Global Superstore Sales Dashboard

Filter Report By Year

2011

2012

2013

2014

Select City

All

Select State

All

Select Region

All

Total Sales
12.64M

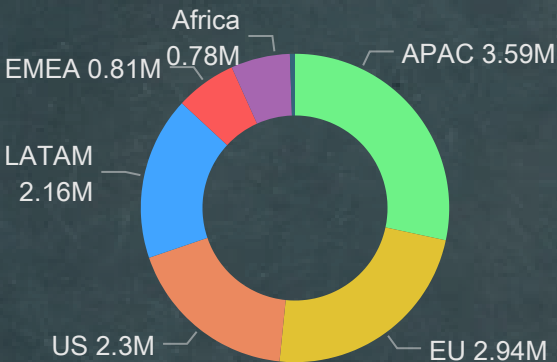
Total Profit
1.47M

Total Loss
-920.65K

Total Orders
51.29K

Avg Days Taken To Ship
4

Sales by Market



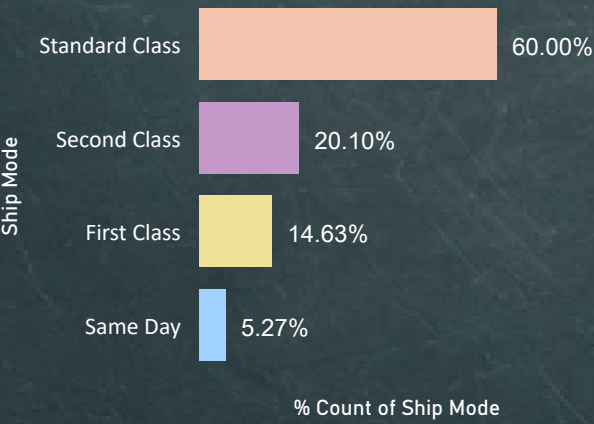
Profit and Sales by Year and Quarter



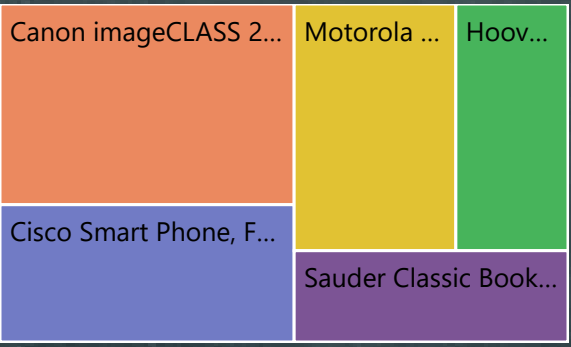
Sales and Profit by Country



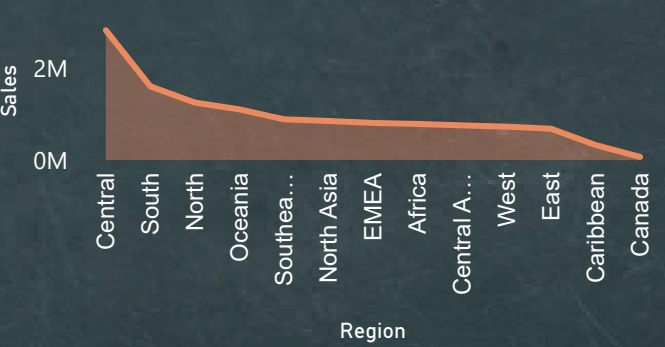
Shipping Based on Ship Mode



Top 5 Profit Product



Sales by Region



Sales by Category

