

Clement M. Narciso

IT231L

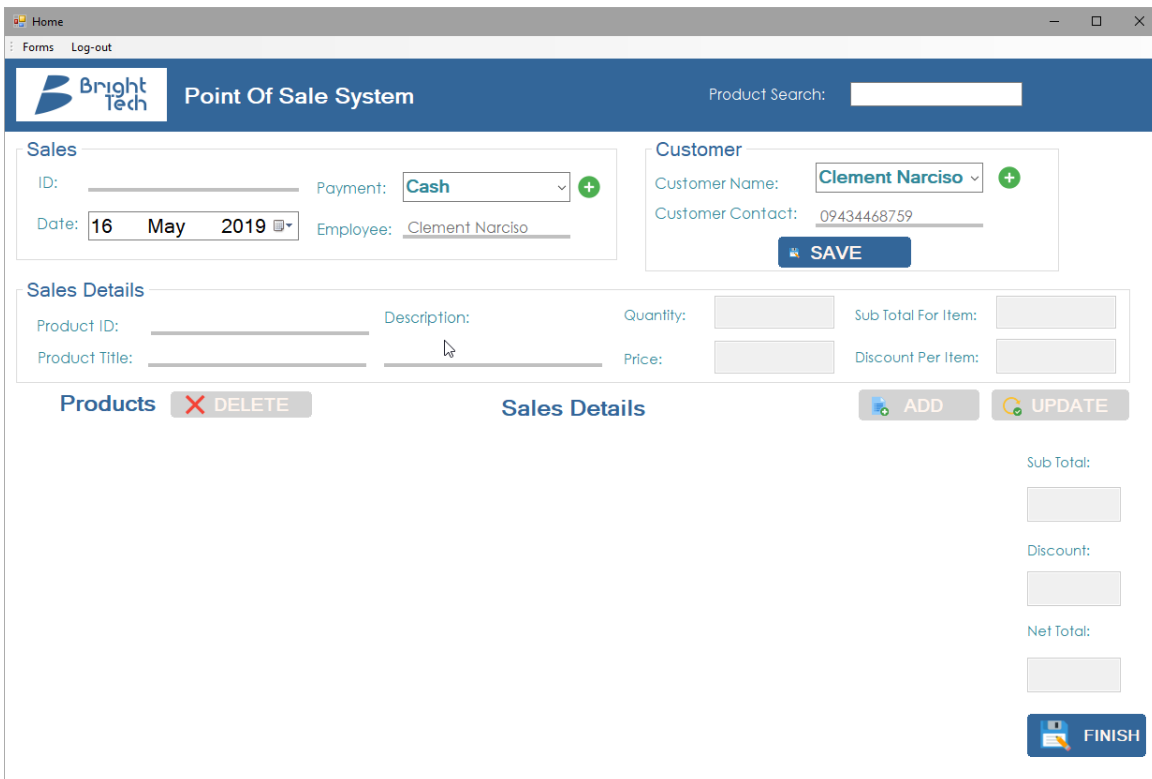
System Prototyping

The forms shown in the following figures are the forms of the Point of Sale (POS) System.

A screenshot of a web browser window titled "Employee Login". The page features the "Bright Tech" logo on the left and a login form on the right. The form includes a username field with the number "1" entered, a password field with dots, and a blue "LOGIN" button. The text "Employee Login" and "Point of Sale System" is displayed at the top of the form area.

Employee Login Form

For employees to Login into the system

A screenshot of a web browser window titled "Home" showing the "Point Of Sale System" interface. The page has a blue header with the "Bright Tech" logo, "Point Of Sale System" text, and a "Product Search:" field. Below the header, there are two main sections: "Sales" and "Customer". The "Sales" section includes fields for "ID:", "Payment:" (set to "Cash"), "Date:" (set to "16 May 2019"), and "Employee:" (set to "Clement Narciso"). The "Customer" section includes fields for "Customer Name:" (set to "Clement Narciso") and "Customer Contact:" (set to "09434468759"), with a "SAVE" button. Below these sections is a "Sales Details" table with columns for "Product ID:", "Description:", "Quantity:", "Sub Total For Item:", "Product Title:", "Price:", and "Discount Per Item:". At the bottom, there are buttons for "Products" (with a "DELETE" button), "Sales Details", "ADD", "UPDATE", and "FINISH". On the right side, there are summary fields for "Sub Total:", "Discount:", and "Net Total:", each with a corresponding input field.

Sales Form

This is where the transactions happen in terms of selling products.


frmPayment


Add Payment


Search:

ID:

Method:

 **SAVE**

 **CLEAR**

 **UPDATE**

Payment_ID	Payment_Method
1	Cash

Payment Form

Adding payment method

frmCustomer

Add Customer

Search:


ID:


Name:


Contact:

Gender:

Address:

 **SAVE**

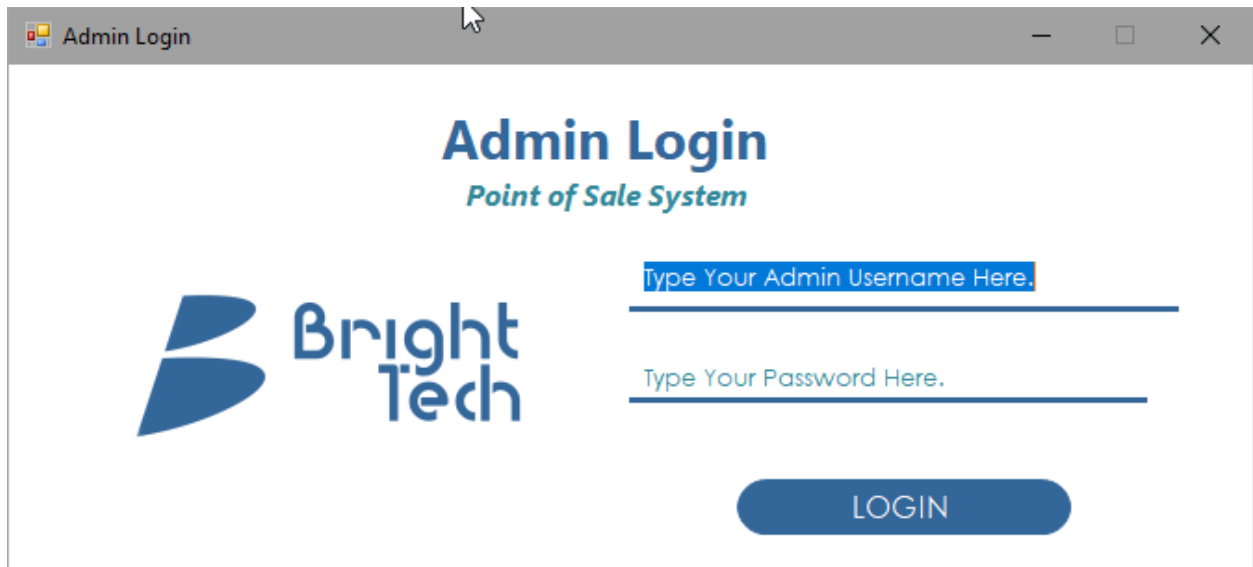
 **CLEAR**

 **UPDATE**

ID	Customer	Contact	Gender	Address
1	Clement Narciso	09434468759	Male	Maa Davao City
2	Mirage	0944563453	Female	Cabantian

Customer Form

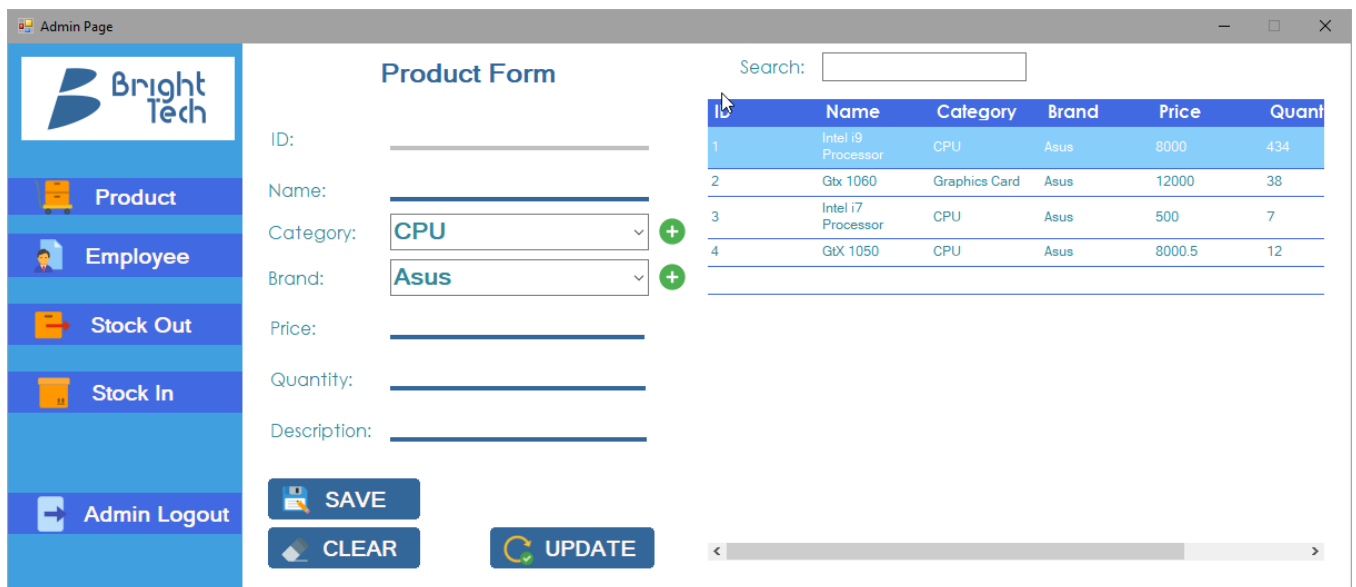
Adding customer and customer info



The image shows a web browser window titled "Admin Login". The page features the "Bright Tech" logo on the left, which consists of a stylized blue 'B' followed by the text "Bright Tech". In the center, the heading "Admin Login" is displayed in a large blue font, with the subtitle "Point of Sale System" in a smaller, italicized blue font below it. On the right side, there are two input fields: the top one is labeled "Type Your Admin Username Here." and the bottom one is labeled "Type Your Password Here.". Below these fields is a blue rounded rectangular button with the text "LOGIN" in white capital letters.

Admin Login Form

Login for admin to go to Admin Page.



The image shows a web browser window titled "Admin Page". On the left is a blue sidebar with the "Bright Tech" logo at the top and five menu items: "Product" (with a shopping cart icon), "Employee" (with a person icon), "Stock Out" (with a box and arrow icon), "Stock In" (with a box and arrow icon), and "Admin Logout" (with a door icon). The main content area is titled "Product Form" and contains several input fields: "ID:" (text), "Name:" (text), "Category:" (dropdown menu with "CPU" selected), "Brand:" (dropdown menu with "Asus" selected), "Price:" (text), "Quantity:" (text), and "Description:" (text). Below these fields are three buttons: "SAVE" (blue with a floppy disk icon), "CLEAR" (blue with a trash icon), and "UPDATE" (blue with a circular arrow icon). To the right of the form is a table with a search bar above it. The table has columns: "Id", "Name", "Category", "Brand", "Price", and "Quantity". It contains four rows of data. A mouse cursor is hovering over the first row.

Id	Name	Category	Brand	Price	Quantity
1	Intel i9 Processor	CPU	Asus	8000	434
2	Gtx 1060	Graphics Card	Asus	12000	38
3	Intel i7 Processor	CPU	Asus	500	7
4	Gtx 1050	CPU	Asus	8000.5	12

Admin Page Form - Product Panel

Adding new products for selling.

Bright Tech

Employee Form

Search:

Emp. ID:

Emp. Name:

Contact:

Gender:

Birth Date:

Address:

Employee	Name	Contact	Gender	Birthdate	Address
1	Clement Narciso	0943444687	Male	12 May 1997	Maa Davac
2	Lifeline Main	0943446875	Female	15 Jul 1991	Matine Davac

Admin Page Form - Employee Panel

Adding of new employees and their information.

Bright Tech

Stockout Form

Search:

ID:

Date:

Product ID:

Name:

Quantity:

Remarks:

Product Table

ID	Name	Category	Brand	Price	Quantity
1	Intel i9 Processor	CPU	Asus	8000	434
2	Gtx 1060	Graphics Card	Asus	12000	38
3	Intel i7 Processor	CPU	Asus	500	7
4	Gtx 1050	CPU	Asus	8000.5	12

Search:

Stockout Table

ID	Date	Product ID	Product Name	Employee Name	Quantity
----	------	------------	--------------	---------------	----------

Admin Page Form -Stockout Panel

Removing of quantities in products because of reasons such as Lost, Broken and etc.

Stockin Form

Supply

ID:

Date:

Supplier:

SAVE

Supply Details

Product ID:

Product Title:

Quantity:

Price:

Sub Total:

ADD
DELETE

CLEAR
UPDATE

Stockin Table

Search:

ID	Supply Date	Employee Name	Supplier

Search:

Product Table

Click on the table to select a product

ID	Name	Category	Brand	Price	Quantity	Desc
1	Intel i9 Processor	CPU	Asus	8000	434	16 co
2	Gtx 1060	Graphics Card	Asus	12000	38	8 GB
3	Intel i7 Processor	CPU	Asus	500	7	7th Ge
4	Gtx 1060	CPU	Asus	8000	12	ASUS

Search:

Stockin Details Table

Supply ID	Product ID	Product Title	Quantity	Price	Sub Total

CLOSE

Stock-in Form

Adding or stocking up of quantities in products for reselling.

Add Supplier

ID:

Name:

Contact:

Address:

Email:

SAVE

CLEAR
UPDATE

Search:

ID	Name	Contact	Address	Email
1	Davao Computer	0942445986	Nicasio Torres Street	dcomp@yahoo.com
2	Manila Computers	0943445678	Manila Manila	manilacomputer
3	Digos Suppliers	0943452342	Digos	DigosSuppliers@gmail.com

Supplier Form

Adding of supplier and their information.

frmSalesRecord

Search:

ID	Customer	Payment	Employee	Date Time	Net Total
1	Clement Narciso	Cash	Clement Narciso	16 May 2019 10:06 AM	86400

Sales ID	Product ID	Product	Description	Quantity	Price	Sub Total	Discount
1	1	Intel i9 Processor	16 cores processor	5	8000	40000	1600
1	2	Gtx 1060	8 GB	4	12000	48000	0

Sales Record Form

Viewing of sales information made from sales in sales form.