

PAYMENT TUTORIAL

Quark 2020 – Phasing through Eons



Important:

Please follow the instructions given below.

Do not press the 'Back' or 'Refresh' button at any point during the procedure.

Please pay the correct amount.

You will not be refunded if you make an incorrect payment.

For any difficulties, contact

Pulaksh Khimesara: 7999112779 or

Aditya S Rathore: 9799393011

The payments for Quark'20 can be made using Net banking and Google Pay

- **For Net banking refer to Page 3**
- **For Google Pay refer to Page 14**

NET BANKING

STEP 1

Head over to <https://www.onlinesbi.com/>

Click on the 'State Bank Collect' button on the page.



Click on the check box and press “PROCEED”.



Alternatively, you can go on

<https://www.onlinesbi.com/sbcollect/icollecthome.htm>



STEP 2

Read the terms and conditions once and then check the box at the bottom left

Then Click on Proceed



Products & Services Know Moreहिंदी



STATE BANK COLLECT
A MULTI-MODAL PAYMENT PORTAL

DISCLAIMER CLAUSE

[Terms Used](#)

- > **Corporate Customer:** Firm/Company/Institution (F/C/I) collecting payment from their beneficiaries.
- > **User:** The beneficiary making a payment to F/C/I for the services/goods availed.
- > Bank shall not be responsible, in any way, for the quality or merchantability of any product/merchandise or any of the services related thereto, whatsoever, offered to the User by the Corporate Customer. Any disputes regarding the same or delivery of the Service or otherwise will be settled between Corporate Customer and the User and Bank shall not be a party to any such dispute. Any request for refund by the User on any grounds whatsoever should be taken up directly with the Corporate Customer and the Bank will not be concerned with such a request.
- > Bank takes no responsibility in respect of the services provided and User shall not be entitled to make any claim against the Bank for deficiency in the services provided by the Corporate Customer.
- > The User shall not publish, display, upload or transmit any information prohibited under Rule 3(2) of the Information Technology (Intermediaries guidelines) Rules, 2011.
- > In case of non-compliance of the terms and conditions of usage by the User, the Bank has the right to immediately terminate the access or usage rights of the User to the computer resource of the Bank and remove the non-compliant information.

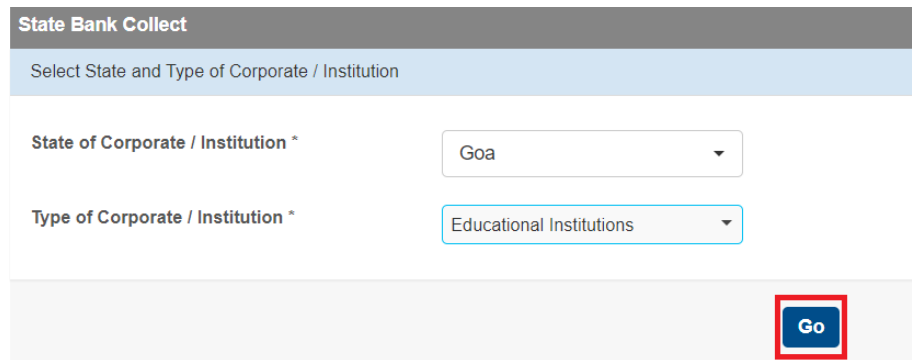
☒ I have read and accepted the terms and conditions stated above.
(Click Check Box to proceed for payment.)

Proceed

© State Bank of IndiaPrivacy Statement | Disclosure | Terms of Use

STEP 3

Select “Goa” as the State and “Educational Institutions” as the Type and click Go



State Bank Collect

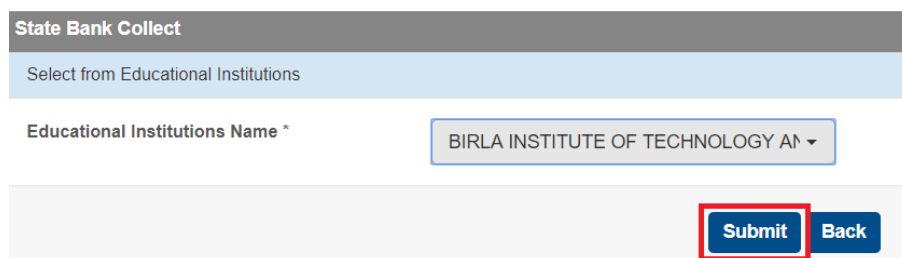
Select State and Type of Corporate / Institution

State of Corporate / Institution *

Type of Corporate / Institution *

Go

For Educational Institute’s name, select “BIRLA INSTITUTE OF TECHNOLOGY AND SCIENCE” and submit



State Bank Collect

Select from Educational Institutions

Educational Institutions Name *

Submit **Back**

STEP 4

For paying for On Campus Accommodation (which includes Events Registration fees, Pro Nights passes and Accommodation charges), select **“QUARK 20 – ACCOMODATION 3 days”** (for 3 days’ accommodation).

“QUARK 20 – ACCOMODATION 4 days” (for 4 days’ accommodation).

“QUARK 20 – REGISTRATION” (for events only or Workshop only passes)

In case of doubts, please ask someone in the PR team to tell you which category to pay in.

Select only one of the 3 above mentioned payment categories for QUARK 20 Payments. Please consult our PR team in case of any doubts or queries.

The screenshot shows the 'State Bank Collect' payment interface. At the top, it displays the Birla Institute of Technology and Science logo and address: 'BIRLA INSTITUTE OF TECHNOLOGY AND SCIENCE, NH 17B, Zuarinagar, BITS PILANI, Zuarinagar-403726'. Below this, there's a section titled 'Provide details of payment'. A dropdown menu labeled 'Select Payment Category *' is open, showing a list of categories. The categories listed are: '-- Select Category --', 'BITS MUN 2020 Registration', 'BITS MUN 2020 Accommodation', 'Best Teaching Practices (TLC) BITS Goa', 'Migration Certificate fees', 'Quark 20-Accommodation 3 days', 'Quark 20-Accommodation 4 days', 'Quark 20-Registration', 'SCSC 2020-Faculty', 'SCSC 2020-Foreign Participants', 'SCSC 2020-Student', and 'Sample Analysis Charges'. The first three 'Quark 20' options are highlighted with a red box. At the bottom of the page, there are links for 'Privacy Statement', 'Disclosure', and 'Terms of Use'.

You can pay for multiple people in one transaction. Please make sure you mention the amount per person, and the number of people in the remarks box so that your payment can be verified more easily.

For On-campus accommodation:

Quark 20 -3 days ON campus

(1299 INR per participant which includes the Events Registration, On Campus Accommodation charges and Pro Nights Passes)

Use this option only if instructed by someone from our PR team.

Please mention that you're paying for on-campus, the number of nights you'll be staying, the amount per person, the number of people you are paying for and the number of boys and girls in your team (so that we can take care of their accommodation separately) in the remarks box.

For example, if you're paying 15588 (1299 per participant) for 3 nights on campus accommodation for 12 people (7 boys and 5 girls), then write **"On3-1299x12(7B5G)"**

Quark 20 -4 days ON campus

(1499 INR per participant which includes the Events Registration, On Campus Accommodation charges and Pro Nights Passes)

Use this option only if instructed by someone from our PR team.

Please mention that you're paying for on-campus, the number of nights you'll be staying, the amount per person and the number of people you are paying for in the remarks box.

For example, if you're paying 17988 (1499 per participant) for 4 nights on campus accommodation for 12 people (7 boys and 5 girls), then write **"On4-1499x12(7B5G)".**

For ONLY Events Passes:

Quark 20 Events Registration Passes –

(399 INR per participant which includes only the Events Registration)

Select “QUARK 20 – REGISTRATION” option for this.

Use this option only if instructed by someone from our PR team.

Please mention that you're paying for events only pass, the number of nights you are registering for, the amount per person and the number of people you are paying for in the remarks box.

For example, if you're paying 4788 (399 per participant) for events only passes for 12 people (7 boys and 5 girls), then write
“Evts-399x12(7B5G) <Event name>”.

For WORKSHOP Passes:

Quark'20 Workshop <Workshop Name> -

(Note: If workshop participants need accommodation, then they need to pay for the same separately as mentioned above.)

Select “QUARK 20 – REGISTRATION” option for this.

The price of each workshop is mentioned below (per person):

Autodesk	: 1199 INR (Au)
Amazon Alexa	: 899 INR (AA)
Citi	: 799 INR (CT)
Microsoft	: 1449 INR (Mi)
Oracle	: 1449 INR (O)
Texas Instruments	: 1299 INR (Ti)

Please mention that you're paying for Workshop only pass, the number of WS, you are registering for, the amount per person and the number of people you are paying for in the remarks box.


For example, if you're paying 5295 (2 people for 1299 (TI Workshop per participant) and 3 people for 899 (AA WS per participant) for WS passes for 5 people, then write **“WS-5295x5(2TI 3AA)”**.

For different WS, use the short forms given next to them.

If you are taking accommodation along with the workshop passes, enter the total amount to be paid by adding both the workshop and accommodation charges and then in the remarks column write the accommodation remark and the WS remark separately (as mentioned above)

You will not be refunded if you make an incorrect payment. Therefore, be careful while entering numbers and making payments.

State Bank Collect
19-Nov-2019 [06:54 PM IST]



BIRLA INSTITUTE OF TECHNOLOGY AND SCIENCE
NH 17B, Zuarinagar , BITS PILANI , Zuarinagar-403726

Provide details of payment

Select Payment Category *
Quark 20-Accommodation 4 ▼

Name *

Name of the college *

Mobile no. *


Email ID *

Amount *

Remarks

Please enter your Name, Date of Birth (For Personal Banking) / Incorporation (For Corporate Banking) & Mobile Number.
This is required to reprint your e-receipt / remittance(PAP) form, if the need arises.

Name *

Date Of Birth / Incorporation *


Mobile Number *

Email Id

Enter the text as shown in the image *

A4B10

Submit
Reset
Back

Fill in the mandatory details on the sheet and confirm them on the next page.
Do not fill any punctuation marks (like comma or full stop etc) between
College and City.



BIRLA INSTITUTE OF TECHNOLOGY AND SCIENCE
NH 17B, Zuarinagar , BITS PILANI , Zuarinagar-403726

Verify details and confirm this transaction

Category	Quark 20-Accommodation 4 days
Name	AsR
Name of the college	sample New Delhi
Mobile no.	1111111111
Email ID	a@gmail.com
Amount	1499
Total Amount	INR 1,499.00
Remarks	On4-1499x1(1B)

▪ Please ensure that you are making the payment to the correct payee.

Confirm

Cancel

Press on Confirm to continue

STEP 5

Select any mode for payment

- Debit Card
- Net Banking
- Credit Card
- UPI

The screenshot displays the State Bank MOPS (Multi Option Payment System) interface. At the top, the logo 'State Bank MOPS' and 'Multi Option Payment System' are on the left, and 'State Bank Collect' is on the right. The interface is divided into three main sections: 'Net Banking', 'Card Payments', and 'Other Payments Modes'.
Net Banking: Contains two options: 'State Bank of India' with bank charges of Rs 11.8 and a 'Click Here' button, and 'Other Banks Internet Banking' with bank charges of Rs 17.7 and a 'Click Here' button.
Card Payments: A banner at the top states 'This payment mode is not available between 23:30 hours IST and 00:30 hours IST'. Below are six options: 'State Bank ATM-cum-Debit Card' (Not Enabled), 'Other Banks Debit Cards' (Not Enabled), 'Credit Cards' (Rs 129.8, Click Here), 'Prepaid Card' (Rs 129.8, Click Here), 'Foreign Card' (Not Enabled), and 'Credit Cards' (Rs 129.8, Click Here).
Other Payments Modes: Contains three options: 'SBI Branch' (Rs 59.0, Click Here), 'NEFT/RTGS' (Rs 15.0, Click Here), and 'UPI' (Not Enabled). A banner above the UPI option states 'UPI is not available between 22:30 hours IST and 23:30 hours IST'.

STEP 6: Continue to pay as per your chosen option

STEP 7: Select your preferred bank

STEP 8: Enter your user ID and password and complete the payment.

STEP 9:

Mail the fee receipt at the end of the process to:

pulaksh.khimesara@bits-quark.org

To be on a safer side, you can also send the transaction details in the mail body. Also send the fee receipt to the PR team member you are in contact with.

STEP 10:

Once the payment is successfully submitted, make a note of the transaction ID and save the screenshot/printout of the transaction ticket, and **get a printout/softcopy of it during Quark. Showing it at the gate during Quark is necessary to confirm your identity.**

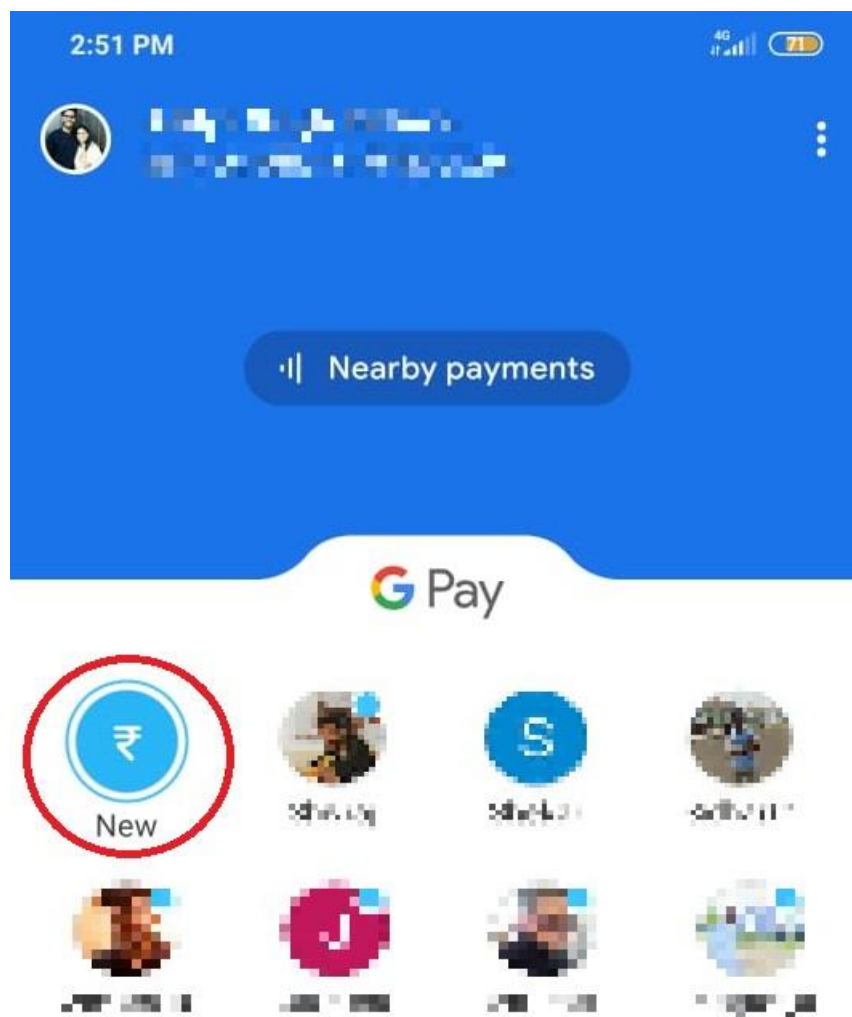
For any Queries Contact –
Pulaksh Khimesara (7999112779) and
Aditya Singh Rathore (97993 93011)

Google Pay

STEP 1

Open Google Pay Application on your Phone

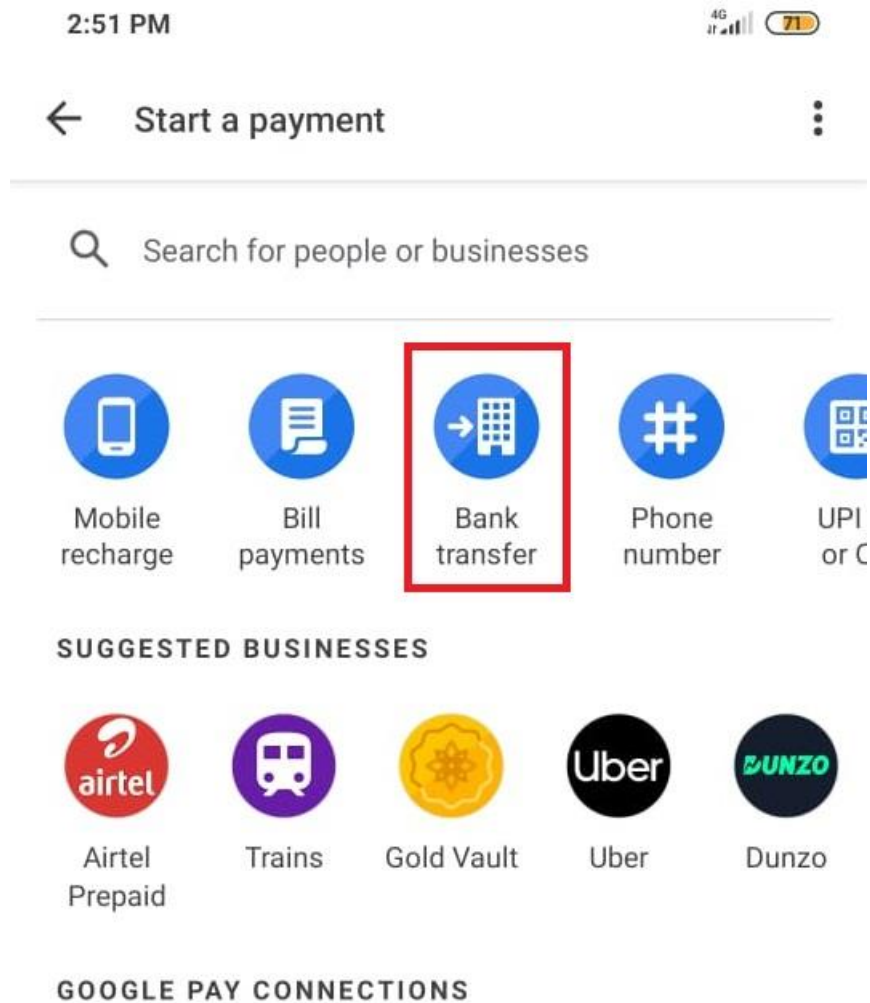
After entering your Google Pin or Phone password, you will see the following screen.



Click "New" option as shown above.

STEP 2

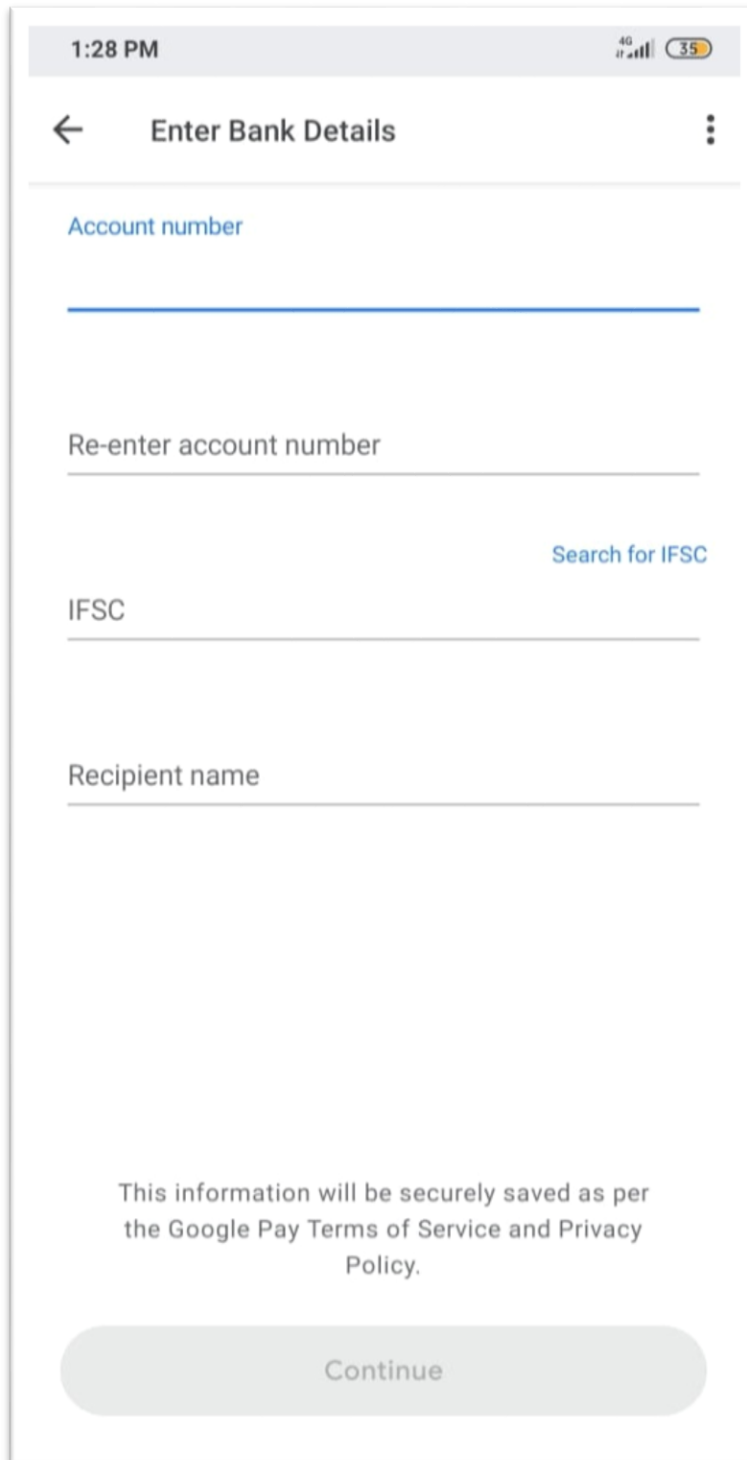
After clicking the “New” Option you will see the following screen



Now select “Bank Transfer” option as shown above.

STEP 3

On clicking the “Bank Transfer” option, you will see the following screen.



The screenshot shows a mobile application interface for entering bank details. At the top, the status bar displays the time as 1:28 PM, 4G LTE signal strength, and a battery level of 35%. The app's header bar is light gray with a back arrow on the left, the title "Enter Bank Details" in the center, and a three-dot menu icon on the right. Below the header, there are four input fields: "Account number" (with a blue underline), "Re-enter account number" (with a gray underline), "IFSC" (with a gray underline), and "Recipient name" (with a gray underline). To the right of the "IFSC" field, there is a blue link that says "Search for IFSC". At the bottom of the screen, there is a gray rounded rectangular button labeled "Continue". Above this button, a disclaimer states: "This information will be securely saved as per the Google Pay Terms of Service and Privacy Policy."

Enter the following Bank details of BITS KK Birla Goa Campus, in the above screen to proceed for the payment screen.

Details for electronic transfer:

PAN: AAATB2599R

Name on PAN card: BITS Pilani KK Birla Goa Campus

Bank Account No.: 30803684122

Bank Name: State Bank of India

Branch: Shop No 12, N H 17B, Zuarinagar Goa 403726

IFSC Code: SBIN0010720

After entering the details, your screen should look like the following image

1:34 PM 4G 34

← Enter Bank Details ⋮

Account number
30803684122

Re-enter account number
30803684122

IFSC [Search for IFSC](#)
SBIN0010720

Bits Pilani(Goa), North Goa
[Recipient name](#)
BITS Pilani KK Birla Goa Campus

This information will be securely saved as per the Google Pay Terms of Service and Privacy Policy.

Continue

STEP 4

For paying for On Campus Accommodation (which includes Events Registration fees, Pro Nights passes and Accommodation charges), Workshops (only includes the workshop passes, doesn't include accommodation) and Events only passes, go through the following options.

In case of doubts, please ask someone in the PR team to tell you which category to pay in.

You can pay for multiple people in one transaction. Please make sure you mention the amount per person, and the number of people in the remarks box so that your payment can be verified more easily.

For On-campus accommodation:

Quark 20 -3 days ON campus

(1299 INR per participant which includes the Events Registration, On Campus Accommodation charges and Pro Nights Passes)

Use this option only if instructed by someone from our PR team.

Please mention that you're paying for on-campus, the number of nights you'll be staying, the amount per person, the number of people you are paying for and the number of boys and girls in your team (so that we can take care of their accommodation separately) in the remarks box.

For example, if you're paying 15588 (1299 per participant) for 3 nights on campus accommodation for 12 people (7 boys and 5 girls), then write in the "What's this for?"

"On3-1299x12(7B5G)"

Quark 20 -4 days ON campus

(1499 INR per participant which includes the Events Registration, On Campus Accommodation charges and Pro Nights Passes)

Use this option only if instructed by someone from our PR team.

Please mention that you're paying for on-campus, the number of nights you'll be staying, the amount per person and the number of people you are paying for in the remarks box.

For example, if you're paying 17988 (1499 per participant) for 4 nights on campus accommodation for 12 people (7 boys and 5 girls), then write in the "What's this for?" **"On4-1499x12(7B5G)"**.

For ONLY Events Passes:

Quark 20 Events Registration Passes –

(399 INR per participant which includes only the Events Registration)

Use this option only if instructed by someone from our PR team.

Please mention that you're paying for events only pass, the number of nights you are registering for, the amount per person and the number of people you are paying for in the remarks box.

For example, if you're paying 4788 (399 per participant) for events only passes for 12 people (7 boys and 5 girls), then write in the "What's this for?"

"Evts-399x12(7B5G) <Event name>".

For WORKSHOP Passes:

Quark'20 Workshop <Workshop Name> -

(Note: If workshop participants need accommodation, then they need to pay for the same separately as mentioned above.)

The price of each workshop is mentioned below (per person):

Autodesk	: 1199 INR (Au)
Amazon Alexa	: 899 INR (AA)
Citi	: 799 INR (CT)
Microsoft	: 1449 INR (Mi)
Oracle	: 1449 INR (O)
Texas Instruments	: 1299 INR (Ti)

Please mention that you're paying for Workshop only pass, the number of WS, you are registering for, the amount per person and the number of people you are paying for in the remarks box.

For example, if you're paying 5295 (2 people for 1299 (TI Workshop per participant) and 3 people for 899 (AA WS per participant) for WS passes for 5 people, then write in the "What's this for?" **"WS-5295x5(2TI 3AA)"**. For different WS, use the short forms given next to them.

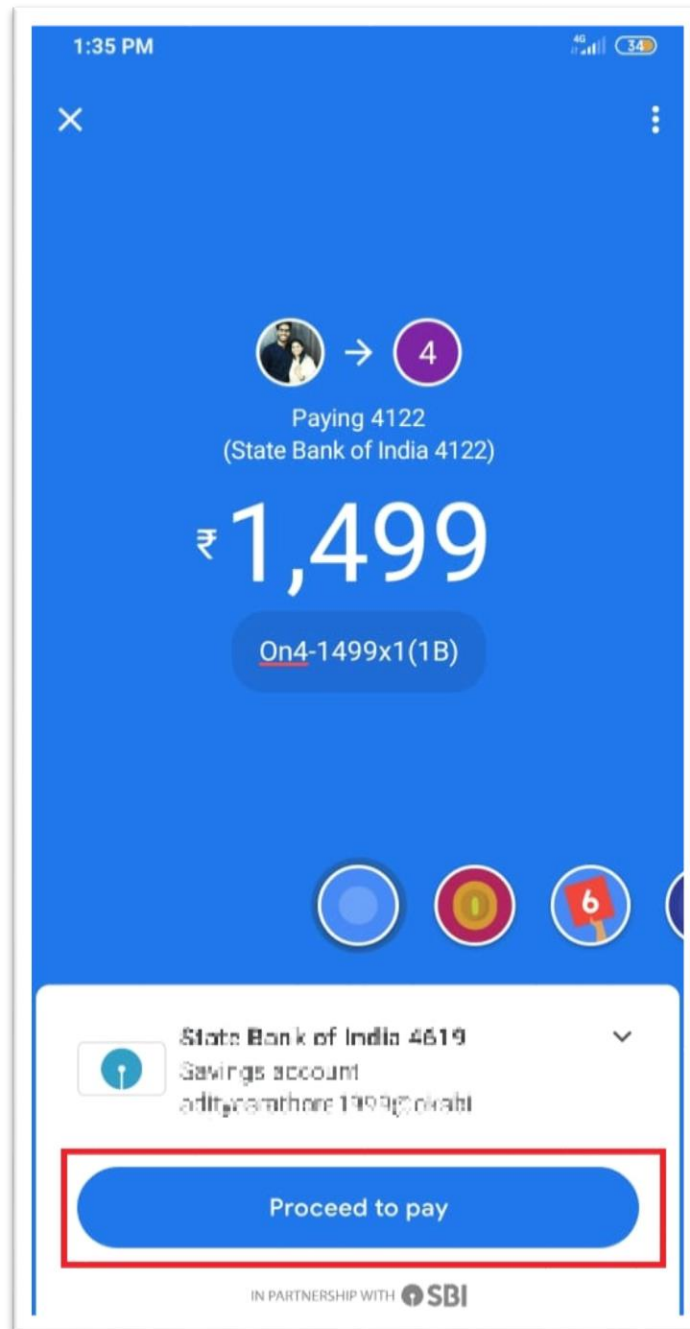
If you are taking accommodation along with the workshop passes, enter the total amount to be paid by adding both the workshop and accommodation charges and then in the remarks column write the accommodation remark and the WS remark separately (as mentioned above)

IN CASE OF ANY DOUBTS CONTACT THE PR PERSON INCHARGE

You will not be refunded if you make an incorrect payment. Therefore, be careful while entering numbers and making payments.

STEP 5

After deciding the amount to be paid, enter the amount and enter the remarks in “What’s this for?” as shown in Step 4.



STEP 6: After entering details your screen should look like the above shown screenshot, then click “Proceed to pay” button and ENTER your UPI ID. Confirm your payment.

STEP 7:

Mail the fee receipt at the end of the process to:

pulakshkhimesara@gmail.com

Also, send the receipt to your PR manager to be on a safer side, you can also send the transaction details in the mail body. Also send the fee receipt to the PR team member you are in contact with.

STEP 8:

Once the payment is successfully submitted, make a note of the transaction ID and save the screenshot/printout of the transaction ticket, and **get a printout/softcopy of it during Quark. Showing it at the gate during Quark is necessary to confirm your identity.**

BITS Pilani KK Birla Goa Campus is not responsible for any incomplete payments and payments that are done partially. A payment would be considered successful only if we get a payment receipt.