

DEPARTMENT OF ORAL PATHOLOGY, MICROBIOLOGY & FORENSIC ODONTOLOGY
DENTAL INSTITUTE, RIMS, RANCHI

Topic: Scanning Electron Microscope (SEM)

Presented by:
Amrit Rashmi
Roll Number: 49
BDS 22-23 BATCH

Guided By:
Dr. Neha Gupta (BDS)

DENTAL INSTITUTE, RIMS, RANCHI

DEPARTMENT OF ORAL PATHOLOGY, MICROBIOLOGY AND FORENSIC ODONTOLOGY



TOPIC: CONTACT AREA AND EMBRASURES

Presented by
Name: ASHISH EKKA
Roll no: 06
BDS 2022

Mentored by
DR. ANKITA TANDON
(Associate professor)


DENTAL INSTITUTE, RIMS RANCHI

DEPARTMENT OF ORAL PATHOLOGY, MICROBIOLOGY & FORENSIC ODONTOLOGY

ENDODONTIC ANATOMY OF DECIDUOUS MANDIBULAR TEETH

PRESENTED BY:
NAME: ARSHYAARIYAN
ROLL NO.: 05
BATCH: BDS -2022-23

MENTORED BY:
DR. ANKITA TANDON MAM
Associate Professor



DEPARTMENT OF ORAL PATHOLOGY, MICROBIOLOGY & FORENSIC ODONTOLOGY
DENTAL INSTITUTE, RAJENDRA INSTITUTE OF MEDICAL SCIENCES, RANCHI

TOPIC : ENDODONTIC ANATOMY OF MANDIBULAR MOLARS

PRESENTED BY:
SAGARAKA KUMARI LAL
ROLL NO -48
SESSION: 2022-23

MOTIVATED BY:
DR. NEHA GUPTA



Development Of Placenta

Varun Dev Tiwary (BDS 2K22 Batch RIMS,RANCHI)


DENTAL INSTITUTE, RIMS, RANCHI

DEPARTMENT OF ORAL PATHOLOGY, MICROBIOLOGY AND FORENSIC ODONTOLOGY

TOPIC: BASIC ANATOMY OF LARYNX AND VOCAL CORDS


Presented by:
Name: SURESH KUMAR DAS
Roll no: 31
BDS 2022

Mentored by:
DR. SONAL SAIGAL



Dental Institute, RIMS Ranchi

Department of Oral Pathology, Microbiology And Forensic Odontology



DENTINOGENESIS

Presented By:
Surjeet Kumar Ranjan
Roll no:- 32
Batch :- 2022

Mentored By:
Dr. Sonal Saigal
(Associate professor)

DENTAL INSTITUTE, RIMS, RANCHI

DEPARTMENT OF ORAL PATHOLOGY, MICROBIOLOGY AND FORENSIC ODONTOLOGY

TOPIC :- TRAITS OF CANINE

Presented by :-
Name - Nuna Ram Mammu
Roll No. - 18
BDS 2022

Guided by :- Dr Ankita Tandon
(Associate professor)

Department of Oral Pathology, Microbiology and Forensic Odontology

Dental Institute, RIMS Ranchi

DEVELOPMENT OF OCCLUSION

Presented by : SHALINI KUMARI
Roll No: 26
Batch: 2022

Guided by: Dr SONAL SAIGAL
(Associate Professor)




DENTAL INSTITUTE, RIMS, RANCHI

DEPARTMENT OF ORAL PATHOLOGY, MICROBIOLOGY AND FORENSIC ODONTOLOGY


PRESENTED BY:
NAME: AISHWARYA
ROLL NO. 46
BATCH: 2022-23

MOTIVATED BY:
DR. NEHA GUPTA(MDS)



Dental College,Rims, Ranchi


Department of oral Pathology, Microbiology Forensic Odontology



Calcium Metabolism

Presented By:
Varun Dev Tiwary

Mentored By:
Dr. Neha Gupta




Dental Institute,RIMS Ranchi

Department of Oral Pathology, Microbiology and Forensic Odontology

TRAITS OF INCISORS

Presented by:
Nishant Manglam



Mentored by:
DR. ANKITA TANDON
(Associate Professor)


DEPARTMENT OF ORAL PATHOLOGY, ORAL MICROBIOLOGY & FORENSIC ODONTOLOGY

DENTAL INSTITUTE, RIMS, RANCHI

TOPIC: CENTRIC RELATION & OCCLUSION


Presented by
Name: REHAN DAUD FAZAL
Roll : 24
BDS 2022

GUIDED BY:
DR. SONAL SAIGAL MAM
(Associate Professor)




General Embryology

Varun Dev Tiwary (BDS 2K22 Batch RIMS,RANCHI)




DEPARTMENT OF ORAL PATHOLOGY AND MICROBIOLOGY FORENSIC ODONTOLOGY.

NOTATION SYSTEM

PRESENTED BY ANJULI TOPPO
ROLL NO. - 03
BATCH. - BDS'2022

IN GUIDANCE OF:
DR. ANKITA TANDON



Dental College, Rims Ranchi

Department of oral Pathology, Microbiology Forensic Odontology

SEROUS AND MUCOUS ACINI

Presented By:
Mrityunjanay Kumar Mandal

Mentored By:
Dr. Neha Gupta

DEPARTMENT OF ORAL PATHOLOGY, MICROBIOLOGY AND FORENSIC ODONTOLOGY

DENTAL INSTITUTE, RIMS, RANCHI

INTERCELLULAR JUNCTION

Presented by : VANEE KUMARI
Roll no : 38
Batch : 2022

Guided by : Dr. Sonal Saigal
(Associate Professor)

DEPARTMENT OF PATHOLOGY MICROBIOLOGY AND FORENSIC ODONTOLOGY


DENTAL INSTITUTE, RIMS RANCHI

ENDODONTIC ANATOMY OF MANDIBULAR ANTERIOR TEETH



PRESENTED BY : SHIVANI KUMARI
BATCH : BDS 2022
ROLL NO :- 35

GUIDED BY : DR. SONAL SAIGAL
(Associate professor)



DEPARTMENT OF ORAL PATHOLOGY, MICROBIOLOGY AND FORENSIC ODONTOLOGY

DENTAL INSTITUTE, RIMS, RANCHI

TOPIC : HYPOMINERALISED STRUCTURES OF ENAMEL

PRESENTED BY:
AKSHAY RAJ
ROLL NO - 4
BATCH - 2022

GUIDED BY: DR. ANKITA TANDON ASSOCIATE PROFESSOR)



DENTAL INSTITUTE, RIMS, RANCHI

DEPARTMENT OF ORAL PATHOLOGY, MICROBIOLOGY AND FORENSIC ODONTOLOGY

COLLAGEN

MENTORED BY:
DR. SONAL SAIGAL
(ASSOCIATE PROFESSOR)

PRESENTED BY:
VIVEK KUMAR
(BDS FIRST YEAR)