



# Walmart



568.534K

Total Sales

101.61M

Total Revenue

Category

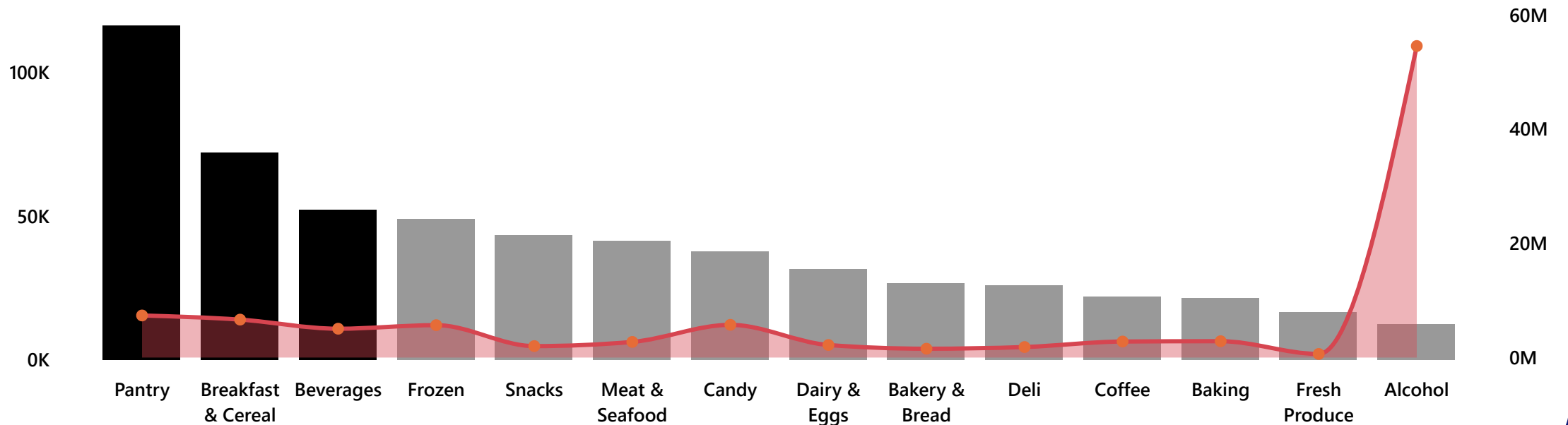
All

Brands

All

Index and Total Revenue by department

● Count of index ● Total Revenue





Minimum Sales

0

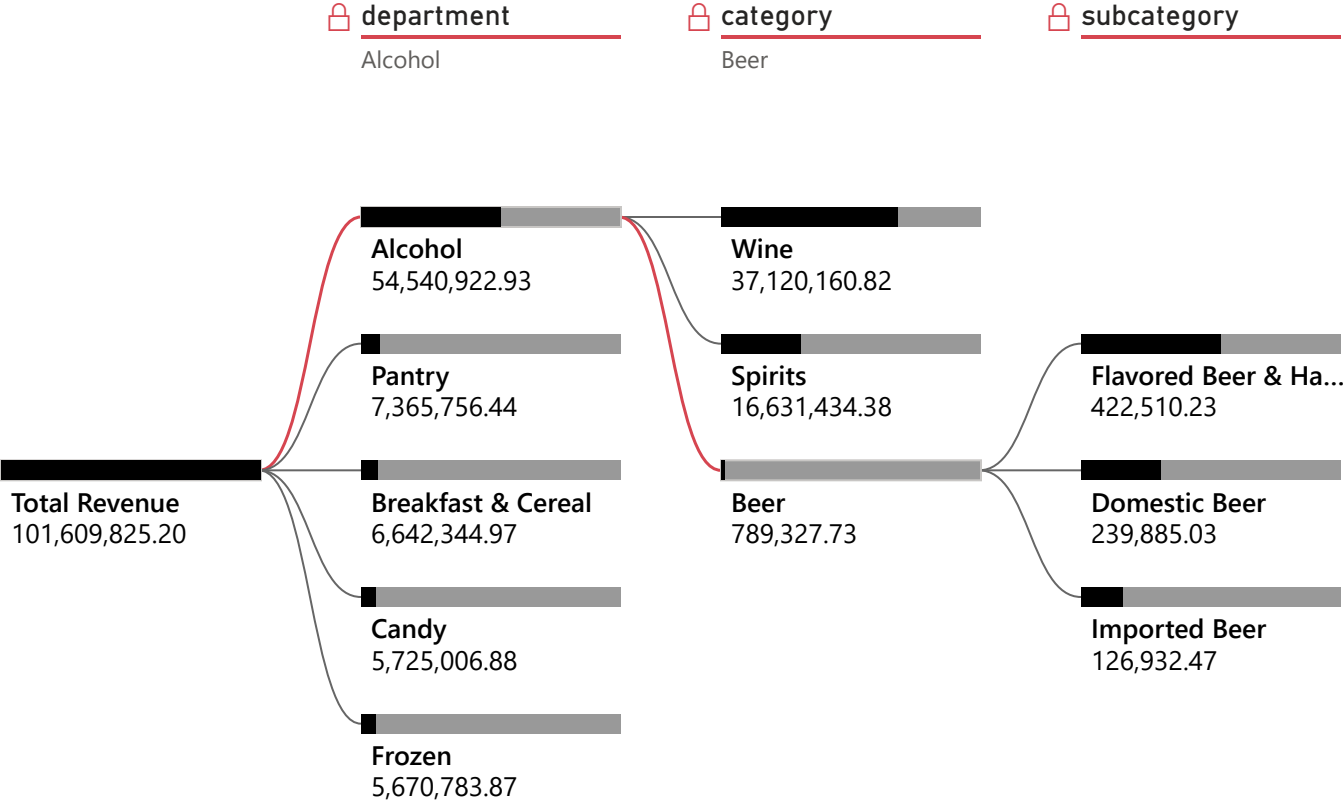
Maximum Sales

569K

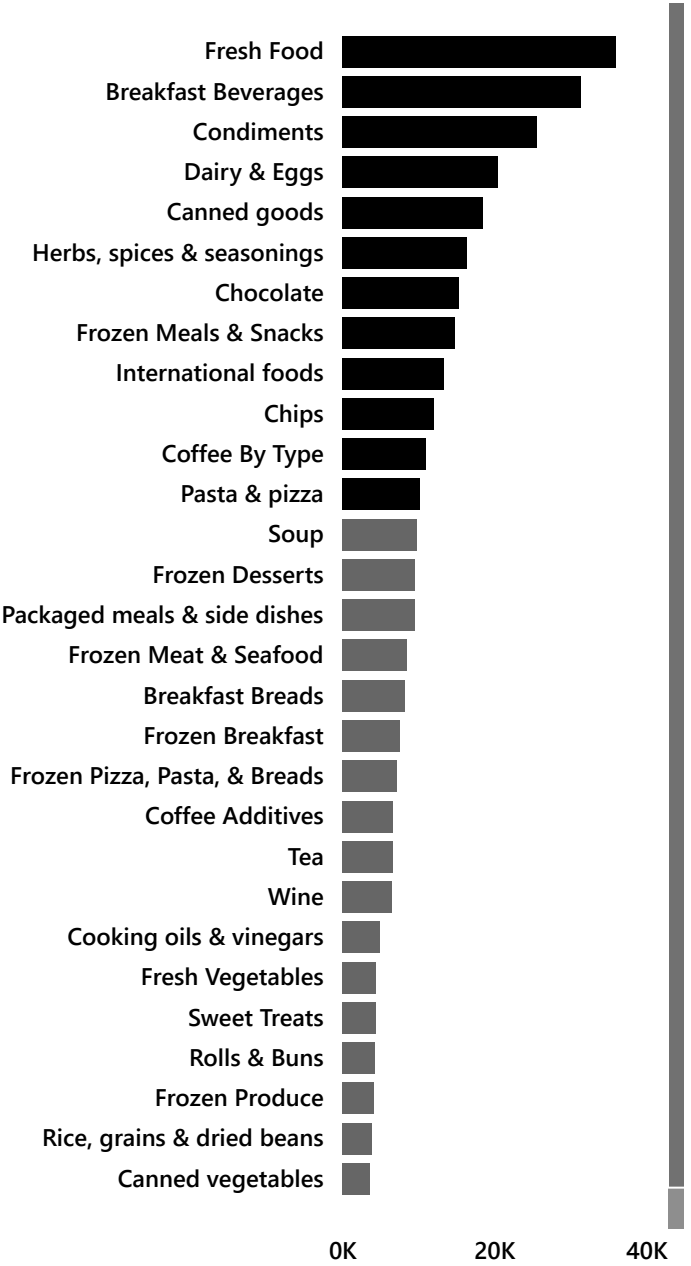
Average Sales

284.27K

Revenue by DT, CT and subCT



Top 30 Sales by Category





Highest Sales and Revenue by Top 20 Brands

Brand	Department	Category	Total Product size	Count of tid	Total Revenue
PETER VELLA	Alcohol	Wine	40000	8	679300
Mixed	Candy	Halloween candy	18340	57	444363
Mixed	Candy	Chocolate	17970	56	436231
VEUVE CLICQUOT	Alcohol	Wine	7500	10	435285
Lionne Royale	Alcohol	Wine	10500	14	371775
Baileys Irish Cream	Alcohol	Spirits	13500	18	351488
Tequila Rose	Alcohol	Spirits	15750	21	334208
Bartenura	Alcohol	Wine	24000	32	332168
LA MARCA	Alcohol	Wine	20250	27	292470
CupcakeÂ® Vineyards	Alcohol	Wine	25500	34	289830
Mixed	Candy	Multipacks & bags	12720	43	279586
KahlÃ°a	Alcohol	Spirits	12750	17	277268
RUFFINO	Alcohol	Wine	18750	25	268508
Meiomi	Alcohol	Wine	12750	17	258210
Barefoot	Alcohol	Wine	27000	36	253913
Josh	Alcohol	Wine	18000	24	250155
Francis Ford Coppola Winery	Alcohol	Wine	15750	21	244215
Total			379170	603	6791557