

Sales Summary



93M

Sum of Sale

49.86M

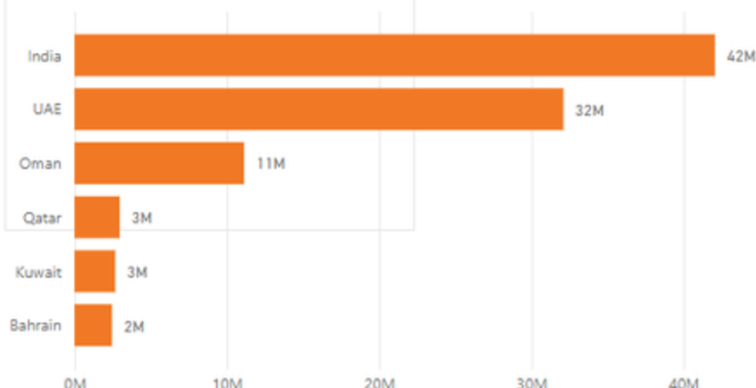
Sum of Profit



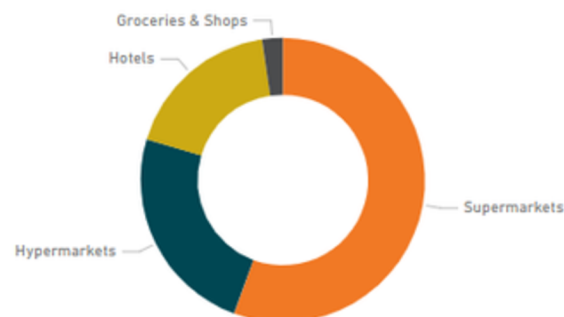
99

Unique Customer

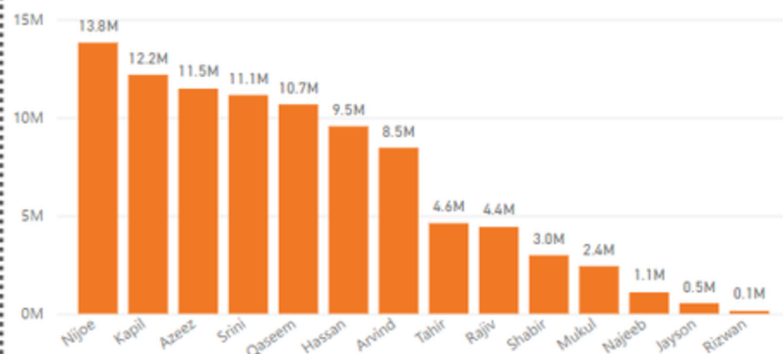
Sum of Sale by Country



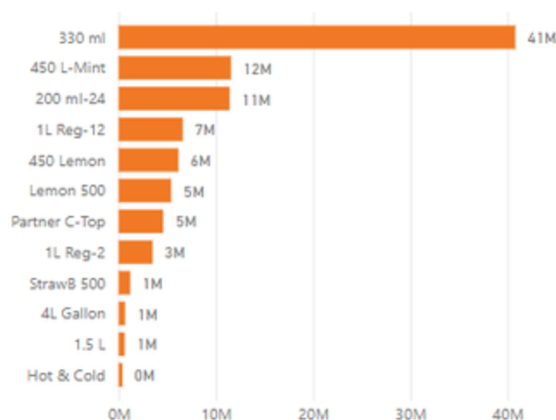
Sum of Sale by Cust_Type



Sum of Sale by Sales_Manager



Sum of Sale by Product



Customer	Sum of Sale	
Abela	11475	6,770.25
Admiral	37388	12,110.38
Al Ahli	1417559	8,32,469.02
Al Hadeer	83527	46,253.50
Al Madina	5653720	28,82,115.27
Al Manama	2733293	14,82,848.15
Al Manara	36400	20,878.00
Al Maya SM	3344939	16,80,988.31
Al-Ahli	65731	31,852.75
Al-Ain CoOp	1544206	8,14,130.78
Al-Ain SM	74059	44,904.58
Alam	143110	69,465.27
Alam SM	59015	30,652.93
Al-Madeena	5625	4,106.25
Al-Wafa	718945	3,91,969.82
Amber	109725	69,557.40
Ansar Mall	313421	1,51,485.63
Arabian	718957	3,61,767.24
Army Coop	192712	1,15,030.38
Astoria	134400	74,486.25
Aswaaq	784949	4,10,311.28
Ayoob	27359	16,953.88
Baniyas	29452	18,063.63
Big Mart	103735	42,186.50
Blue Mars	6750	3,510.00
Buatan	6050	3,388.00
Total	93415103	4,98,61,898.53

Sales Trends



93M

Sales

50M

Profit



99

Unique Customer

Country

- ☐ Bahrain
- ☐ India
- ☐ Kuwait
- ☐ Oman
- ☐ Qatar
- ☐ UAE

Cust_Type

- ☐ Groceries & Shops
- ☐ Hotels
- ☐ Hypermarkets
- ☐ Supermarkets

Sales_Manager

- ☐ Arvind
- ☐ Azeez
- ☐ Hassan
- ☐ Jayson
- ☐ Kapil
- ☐ Mukul
- ☐ Najeeb
- ☐ Nijoe
- ☐ Qaseem
- ☐ Rajiv
- ☐ Rizwan
- ☐ Shabir
- ☐ Srin

Sum of Profit by Year and Quarter

