

2.30M

Total Sales

286.40K

Total Profit

0.12

Profit Margin

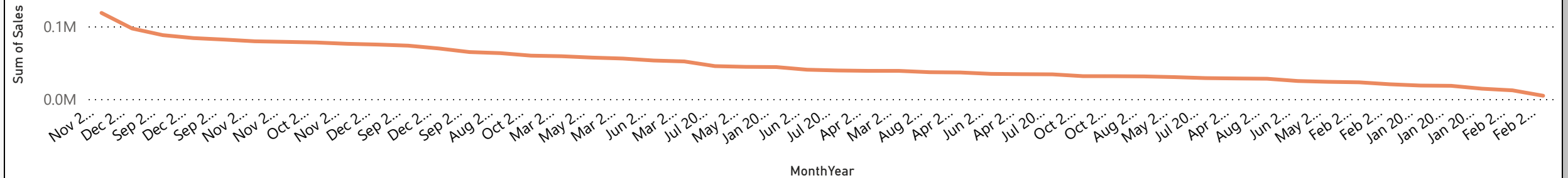
5009

Total Orders

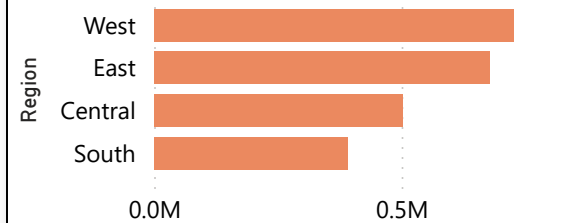
38K

Sum of Quantity

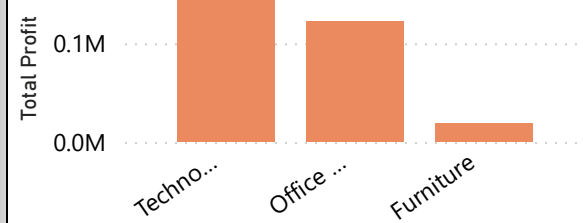
Sales Trend Over Time



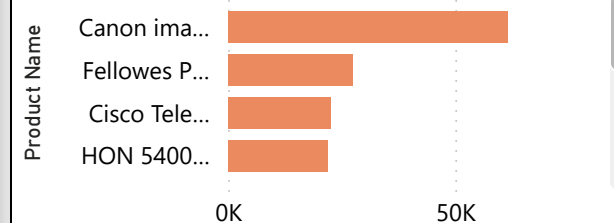
Sales by Region



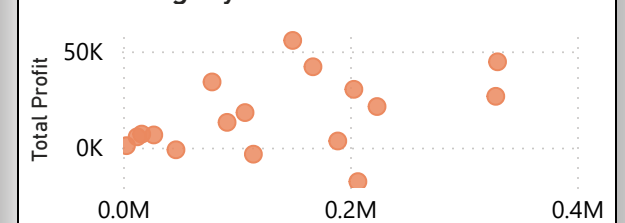
Profit by Category



Top 10 Products by Sales



Total Sales and Total Profit by Sub-Category



MonthYear

Apr 2014

Apr 2015

Apr 2016

Apr 2017

Aug 2014

Aug 2015

Region

☐ Central

☐ East

☐ South

☐ West

Segment

☐ Consumer

☐ Corporate

☐ Home Office

Category

☐ Furniture

☐ Office Supplies

☐ Technology

Sub-Category

☐ Accessories

☐ Appliances

☐ Art

☐ Binders

☐ Business Cards