



Home



Date



Refresh



# Finance Dashboard

Jun-21

Select all

2021

2022

2023

2024

## Expenses by Date

Expenses

Income

Savings

Target



\$2.8M

Income

-1.6%

Monthly Growth



45.5%

Expenses

5.1%

Monthly Growth



63.9%

Savings

140.5%

Exp\_vs\_Sav



\$1.8M

Total Savings

-4%

Monthly Growth

## Spendings



### Component

- House Rent
- Groceries ...
- EMIs
- Health
- Leisure
- Shopping
- Trevel
- Other

## Savings



### Component

- Liquid Cash
- Mutual funds
- Emergency ...
- Fixed Depo...

### Type

2021

2022

Expense	\$303,333.00	\$364,318.00
EMIs	\$44,800.00	\$78,000.00
Groceries & Food	\$74,000.00	\$91,000.00
Health	\$12,000.00	\$22,000.00
House Rent	\$132,000.00	\$152,000.00
Leisure	\$17,600.00	\$12,600.00
Other	\$3,733.00	\$2,218.00
Shopping	\$13,000.00	\$5,000.00
Trevel	\$6,200.00	\$1,500.00
Income	\$771,000.00	\$896,000.00
Freelancig	\$27,000.00	\$56,000.00
Total	\$1,618,736.00	\$1,871,221.60



Home



Date



Refresh



# Finance Dashboard

Jun-21

Select all

2021

2022

2023

2024

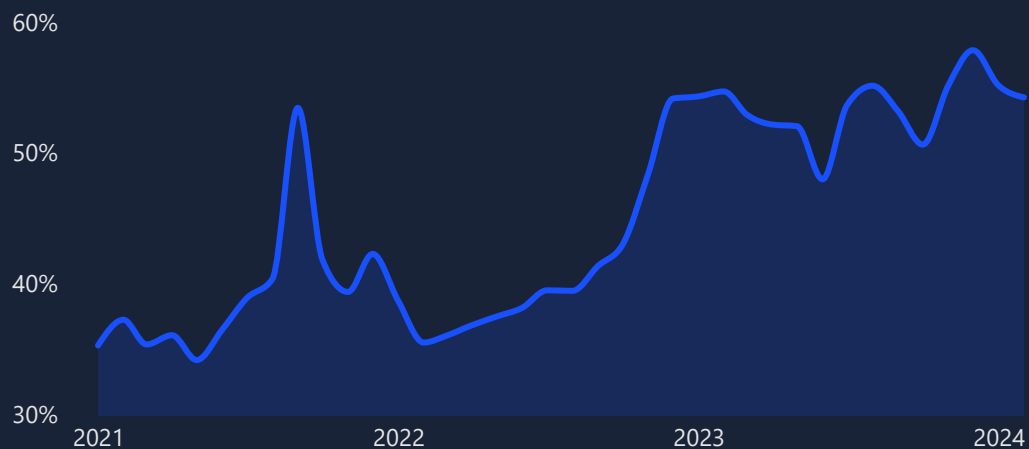
## Expenses by Date

Expenses

Income

Savings

Target



\$2.8M

Income

-1.6%

Monthly Growth



45.5%

Expenses

5.1%

Monthly Growth



63.9%

Savings

140.5%

Exp\_vs\_Sav



\$1.8M

Total Savings

-4%

Monthly Growth

## Spendings



### Component

- House Rent
- Groceries ...
- EMIs
- Health
- Leisure
- Shopping
- Trevel
- Other

## Savings



### Component

- Liquid Cash
- Mutual funds
- Emergency ...
- Fixed Depo...

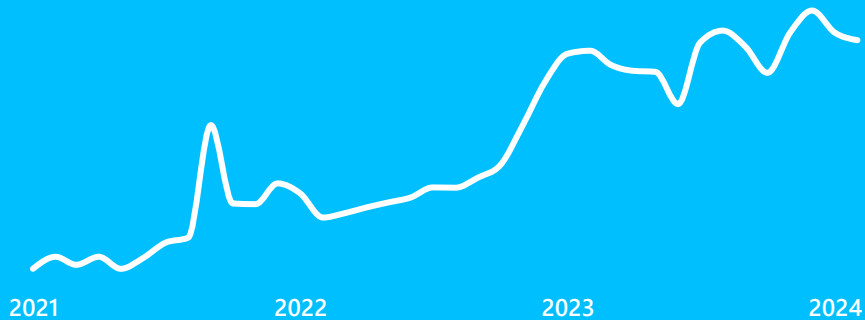
### Type

2021

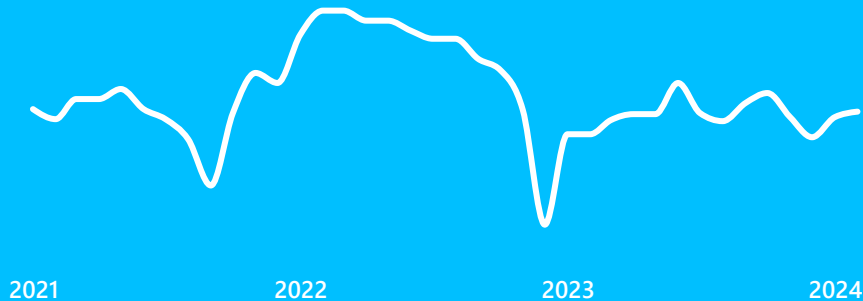
2022

Expense	\$303,333.00	\$364,318.00
EMIs	\$44,800.00	\$78,000.00
Groceries & Food	\$74,000.00	\$91,000.00
Health	\$12,000.00	\$22,000.00
House Rent	\$132,000.00	\$152,000.00
Leisure	\$17,600.00	\$12,600.00
Other	\$3,733.00	\$2,218.00
Shopping	\$13,000.00	\$5,000.00
Trevel	\$6,200.00	\$1,500.00
Income	\$771,000.00	\$896,000.00
Freelancig	\$27,000.00	\$56,000.00
Total	\$1,618,736.00	\$1,871,221.60

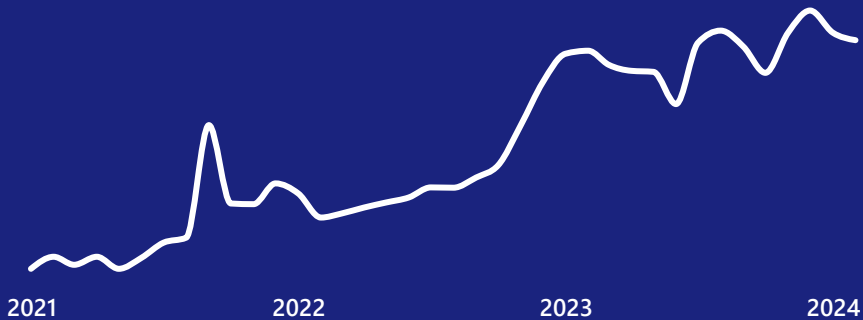
**Component:**



**Component:**



**Component:**



**Component:**

