

Blinkit

India's Last Minute App

\$1.2M

TOTAL SALES



8523

NO. OF ITEMS



3.9

Avg. RATING



\$141

AVG. SALES



Outlet Location Type

All

Outlet Size

All

Item Type

All

Total Sales

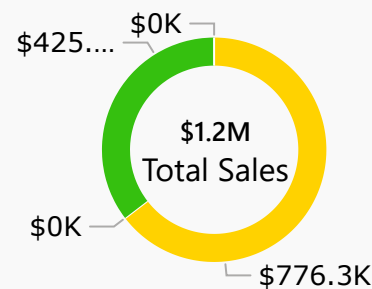
Avg Sales

No. of Items

Avg. Rating

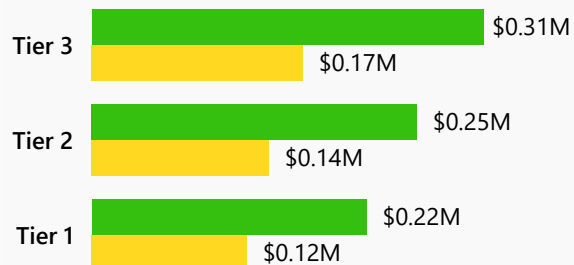
Fat Content

- Low Fat
- Regular

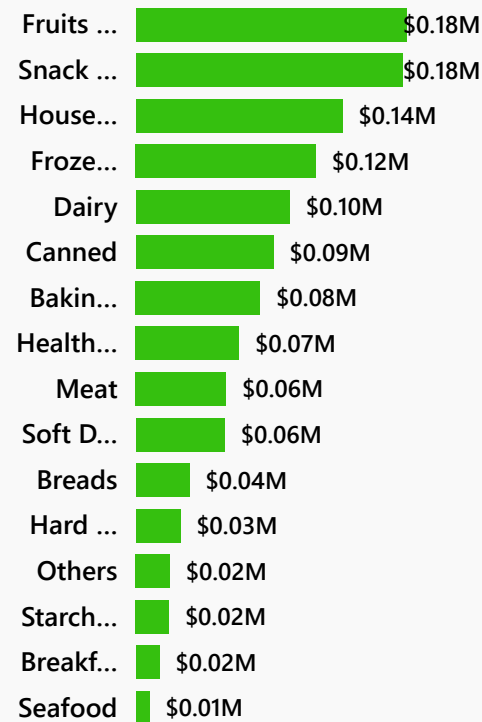


Fat By Outlet

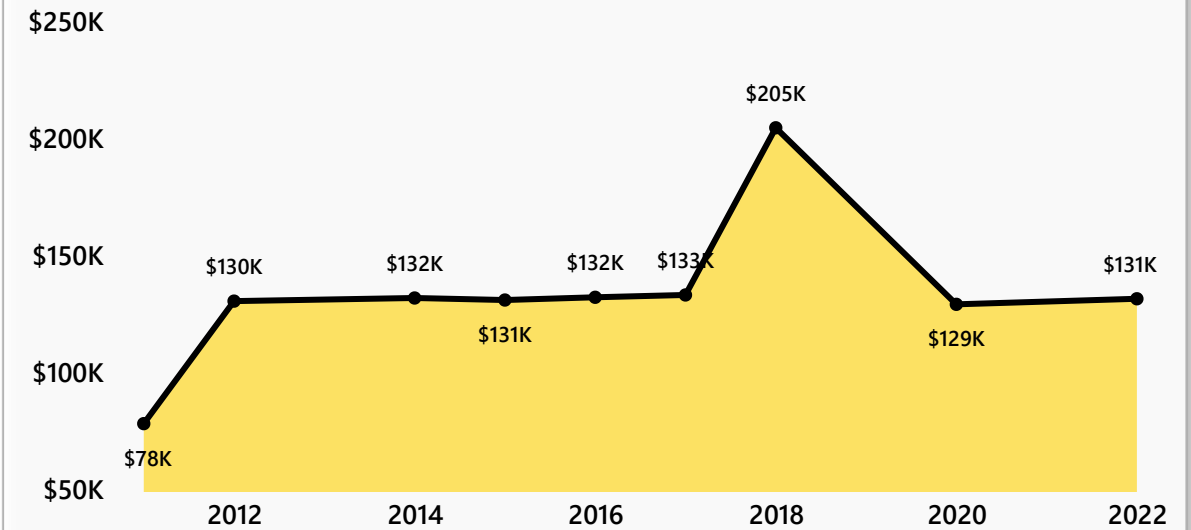
- Low Fat
- Regular



Item Type

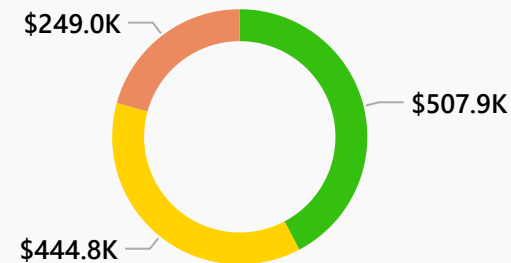


Outlet Establishment

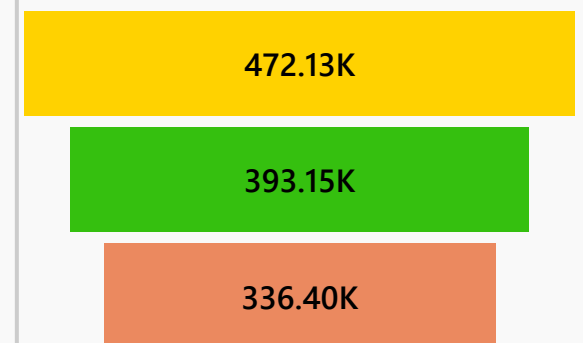


Outlet Size

- Medium
- Small
- High



Outlet Location



Outlet Type

Outlet Type	Total Sales	No. of Items	Avg Sales	Avg. Rating	Item Visibility
Grocery Store	\$151.9K	1083	\$140	4	113.57
Supermarket Type1	\$787.5K	5577	\$141	4	338.65
Supermarket Type2	\$131.5K	928	\$142	4	56.62
Supermarket Type3	\$130.7K	935	\$140	4	54.80