

Credit Card Customer Report

Q4

Q3

Q2

Q1

Week_Start_Date

All

Total Revenue

55.3M

Total Interest

7.8M

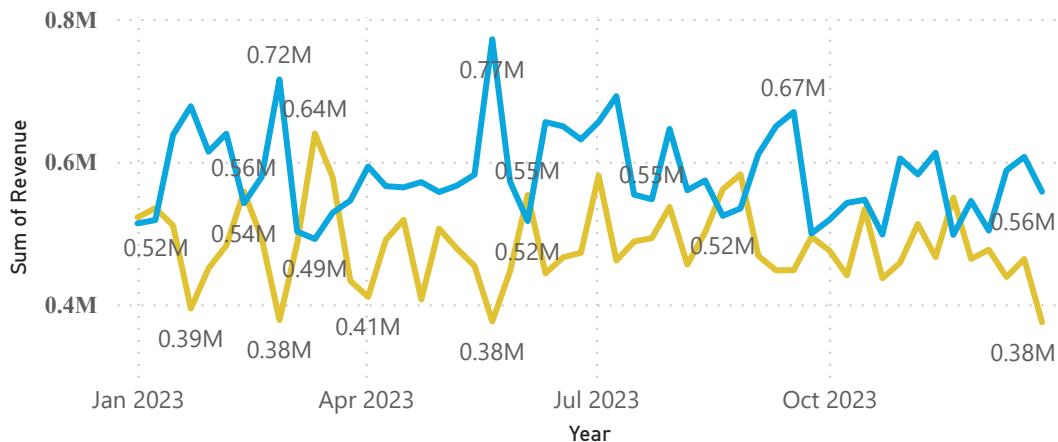
Total Income

576M

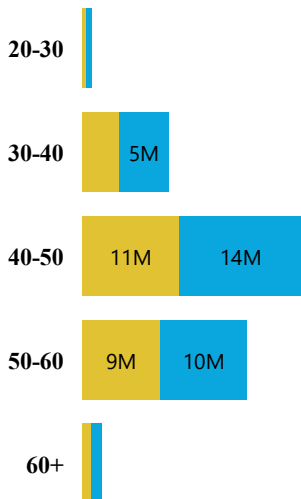
CSS

3.19

Revenue vs Gender



AgeGroup



M

30M

F

25M

Silver

Blue

Gold

Plati...

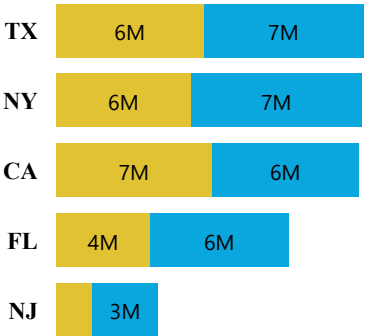
Swipe

Online

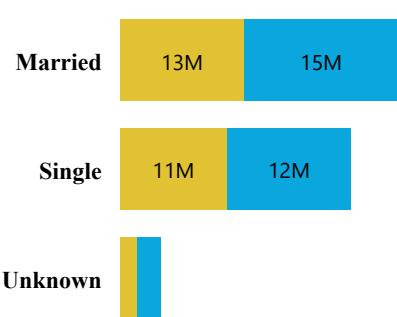
Chip

Customer_Job	Sum of Revenue	Sum of Interest_Earned	Sum of Income
Businessman	17387832	25,39,390.31	186959919
White-collar	10114656	14,41,073.93	103930055
Selfemployeed	8261758	11,19,741.81	75313288
Govt	8111701	11,60,016.37	88773989
Blue-collar	6904279	9,52,800.57	72262158
Retirees	4535184	6,30,359.24	48675030
Total	55315410	78,43,382.23	575914439


Top 5 State



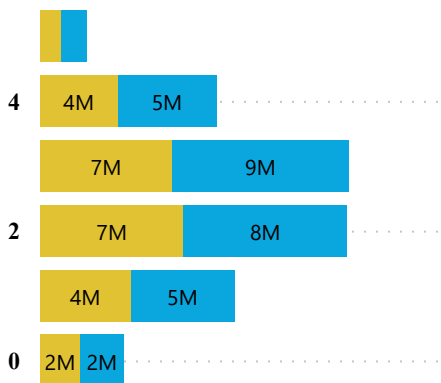
Marital Status



Salary Group



Dependent Count



Education Level

