



COFFEE SHOP SALES

Sales Report

FILTER PANEL

Month

May 2023

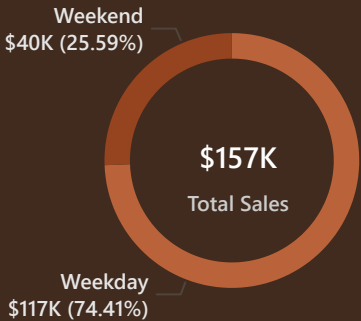
May 2023

Mon Tue Wed Thu Fri Sat Sun

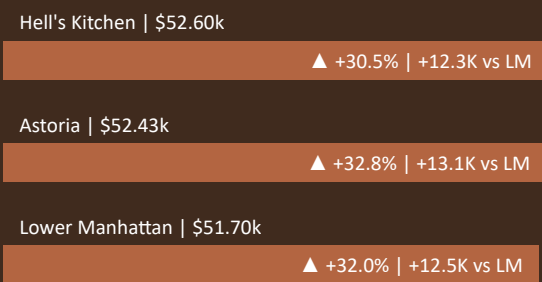
1	2	3	4	5	6	7
8	9	10	11	12	13	14
15	16	17	18	19	20	21
22	23	24	25	26	27	28
29	30	31				

Hover on this visual to see details

Sales by Weekday / Weekend



Sales by Store Location



Total Sales

\$157K

▲ +31.8% | +37.8K vs LM



Total Orders

33527

▲ +32.3% | +8.2K vs LM



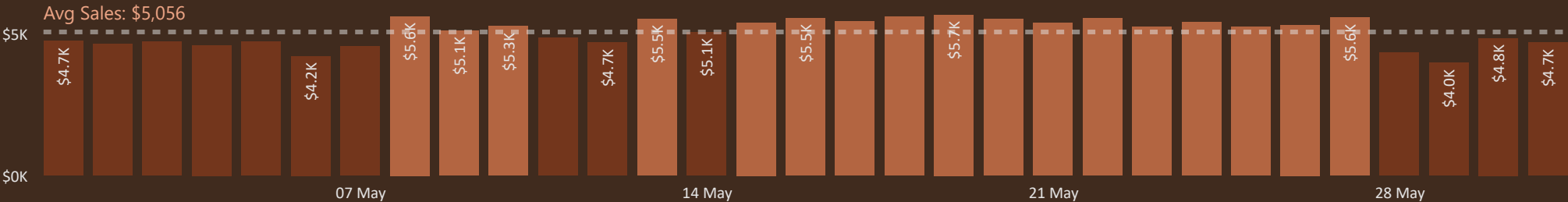
Total Quantity

48233

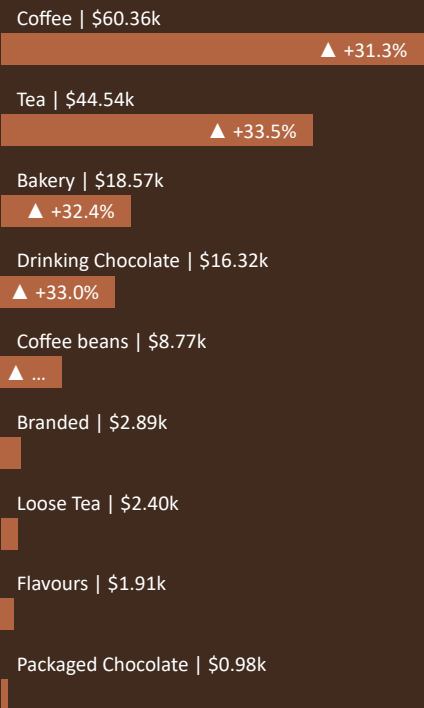
▲ +32.3% | +11.8K vs LM



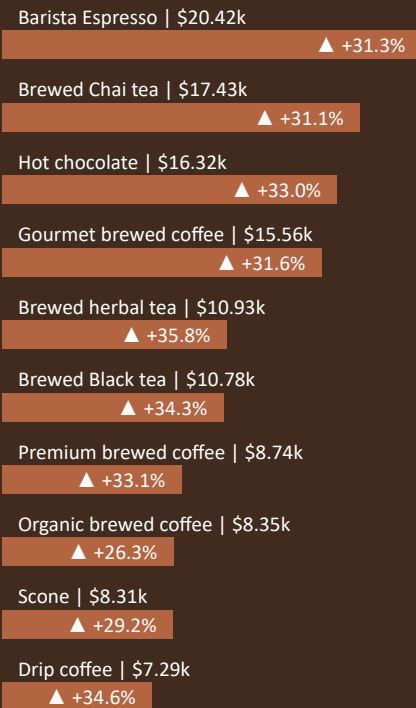
Sales Trend Over The Period



Sales by Product Category



Sales by Product | top 10



Sales by Day | Hour

