

# HR ANALYTICS BY ATTRITION

Average year

7.0

Average salary

7K

Count of Attrition

237

Count of Employee

1470

Attrition rate

16%

Average Age Count

37

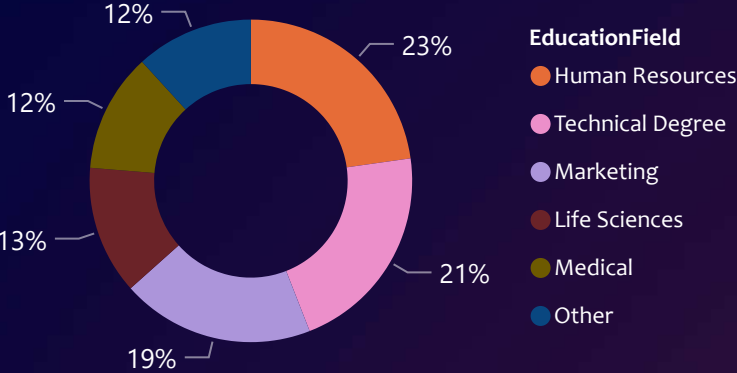
Department

Human Resources

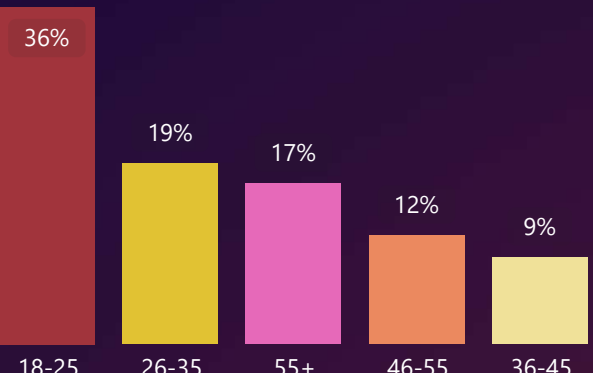
Research Scientist

Sales

AttritionRate by EducationField



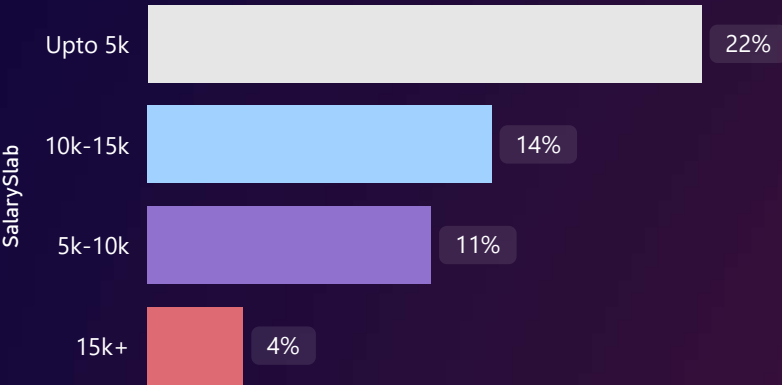
AttritionRate by AgeGroup



Attrition By Job Role

| JobRole                   | 1     | 2     | 3     | 4     | Total  |
|---------------------------|-------|-------|-------|-------|--------|
| Sales Representative      | 7.00  | 10.00 | 9.00  | 7.00  | 33.00  |
| Sales Executive           | 16.00 | 9.00  | 18.00 | 14.00 | 57.00  |
| Research Scientist        | 13.00 | 10.00 | 15.00 | 9.00  | 47.00  |
| Research Director         | 0.00  | 1.00  | 1.00  | 0.00  | 2.00   |
| Manufacturing Director    | 2.00  | 2.00  | 4.00  | 2.00  | 10.00  |
| Manager                   | 1.00  | 2.00  | 1.00  | 1.00  | 5.00   |
| Laboratory Technician     | 20.00 | 8.00  | 21.00 | 13.00 | 62.00  |
| Human Resources           | 5.00  | 2.00  | 3.00  | 2.00  | 12.00  |
| Healthcare Representative | 2.00  | 2.00  | 1.00  | 4.00  | 9.00   |
| Total                     | 66.00 | 46.00 | 73.00 | 52.00 | 237.00 |

AttritionRate by SalarySlab



AttritionRate by SalarySlab



AttritionRate by Age

