



INSTITUTE FOR ADVANCED
COMPUTING AND
SOFTWARE DEVELOPMENT
AKURDI, PUNE

Documentation On

“ONLINE PARKING SYSTEM”
e-DAC MAY 2021

Submitted By:
Group No: 43

**Names: Dhanshree Mohan Sangle Roll no-1050 &
Prachi Pradip Kendrekar Roll no -1091**

**Mr.Prashant Karhale
Centre Coordinator**

**Mr.Kashinath Patil
Project Guide**

Table of Contents

1. Introduction.....	1
Document Purpose	2
Problem Statement	2
Product Scope.....	2
Aim & Objectives.....	2
2. Overall Description.....	3
Product Perspective	3
User and Characteristics.....	3
Operating Environment	3
Design and Implementation Constraints	3
3. Requirements Specification	4
External Interface Requirements	4
3.3 Non-Functional Requirements	12
4. System Diagram	11
Activity Diagram	11
Data Flow Diagram	13
Use Case Diagram.....	15
ER Diagram.....	16
5. Table Structure	17
User	17
Parking	17
Booking	17
6. Conclusion	19
Future Scope.....	19
7. References.....	20

List of Figures

Figure 1 Admin Activity Diagram	11
Figure 2 User Activity Diagram	12
Figure 4 Level 0 Data Flow Diagram.....	13
Figure 5 Level 1 Data Flow Diagram.....	13
Figure 6 Level 2 Data Flow Diagram for Admin	14
Figure 7 Level 2 Data Flow Diagram for User.....	14
Figure 10 Use Case Diagram.....	16
Figure 11 ER Diagram	16

1. Introduction

In Metropolitan areas, most vehicle drivers have the daily concern of finding a vacant parking space especially during Rush hours hence the proposed solution is Online Parking System

It offers a reservation system where user can view various parking spaces and select specific area of their choice to view whether space is available or not. If the booking space is available, then user can book it for specific time slot. User can also view previous parking booking details using the website.

Document Purpose

The advancement in Information Technology and internet penetration has greatly enhanced various business processes and communication between society owners and their customers who are purchasing the flats. This Society Management System is developed to provide the following services:

Enhance Business Processes:

To be able to use internet technology to project to the global world instead of limiting their services to their local domain alone, thus increase their return on investment (ROI).

Online Parking System:

It offers a reservation system where user can view various parking spaces and select specific area of their choice to view whether space is available or not. If the booking space is available, then user can book it for specific time slot. User can also view previous parking booking details using the website.

Problem Statement

In Metropolitan areas, most vehicle drivers have the daily concern of finding a vacant parking Space especially during Rush hours. It takes a lot of time in search of parking space availability So we proposed the solution of Online Parking system.

Product Scope

It offers a reservation system where user can view various parking spaces and select specific area of their choice to view whether space is available or not.

If the booking space is available, then user can book it for specific time slot.

User can also view previous parking booking details using the website.

- Users/Drivers can book parking spaces according to specific city,area,location
- J2EE Technology used for the development of the application.
- Web-platform means that the system will be available for access 24/7 except when there is a temporary server issue which is expected to be minimal.

Aims & Objectives

Specific goals are: -

- To produce a web-based system that allow the admin to add User and provide functionalities to its role.
- To ease User by providing different functionalities to it.
- Admin can add Parking spaces

Overall Description

- **III. PROPOSED SYSTEM**

Product functionality:

Online Parking System provides the features for User, Admin. It includes several functionalities

describes as below:

User:

It provides facility to Create new user, Sign In,, Login, Logout and book parking spaces as per availability. User can see booking history also User can book parking spaces before arriving.

Admin:

The admin can add parking spaces according to city, area and location. Admin can view customer details, view parking, view booking.

Advantages of Online Parking System

- User can view various parking spaces and select specific area of their choice
- It saves user time in search of parking space available in specific area.

Disdvantages of Online Parking System

- It requires Internet connection

Users and Characteristics:

Admin:

- Admin can login to the system.
- View the list customers/users.
- Add new parking location.
- View parking details
- View booking details

User:

- User can login to the system.
- User can create new user.
- User can change password.
- User can book parking spaces.
- Payment.
- User can update profile.
- User can see parking history.

Operating Environment:

Server Side:

Processor: Intel® Xeon® processor 3500 series

HDD: Minimum 500GB Disk Space

RAM: Minimum 2GB

OS: Windows 10

Database: Mysql

Client Side (minimum requirement):

Processor: Intel Dual Core

HDD: Minimum 80GB Disk Space

RAM: Minimum 1GB

OS: Windows 7, Linux

Design and Implementation Constraints:

- The application will use React as Frontend and Spring boot ,MySQL as backend
- HTTP and FTP protocols are used as communication protocols. FTP is used to upload the web application in live domain and the client can access it via HTTP protocol.
- Several types of validations make this web application a secured one and SQL Injections can also be prevented.
- Since Online Parking system is a web-based application, internet connection must be established.
- The Online Parking System will be used on PCs and will function via internet or intranet in any web browser.

Specific Requirement

External Interface Requirements:

User Interfaces:

- All the users will see the same page when they enter in this website. This page asks the users a username and a password.
- After being authenticated by correct username and password, user will be redirect to their corresponding profile where they can do various activities.
- The user interface will be simple and consistence, using terminology commonly understood by intended users of the system. The system will have simple interface, consistence with standard interface, to eliminate need for user training of infrequent users.

Hardware Interfaces:

- No extra hardware interfaces are needed.
- The system will use the standard hardware and data communication resources.
- This includes, but not limited to, general network connection at the server/hosting site, network server and network management tools.

Application Interfaces:

OS: Windows 10

Web Browser:

The system is a web-based application; clients need a modern web browser such as Mozilla Firefox, Internet Explorer, Opera, and Chrome. The computer must have an Internet connection in order to be able to access the system.

Communications Interfaces:

- This system uses communication resources which includes but not limited to, HTTP protocol for communication with the web browser and web server and TCP/IP network protocol with HTTP protocol.
- This application will communicate with the database that holds all the booking information. Users can contact with server side through HTTP protocol by means of a function that is called HTTP Service. This function allows the application to use the data retrieved by server to fulfil the request fired by the user.

System Design

Activity Diagram

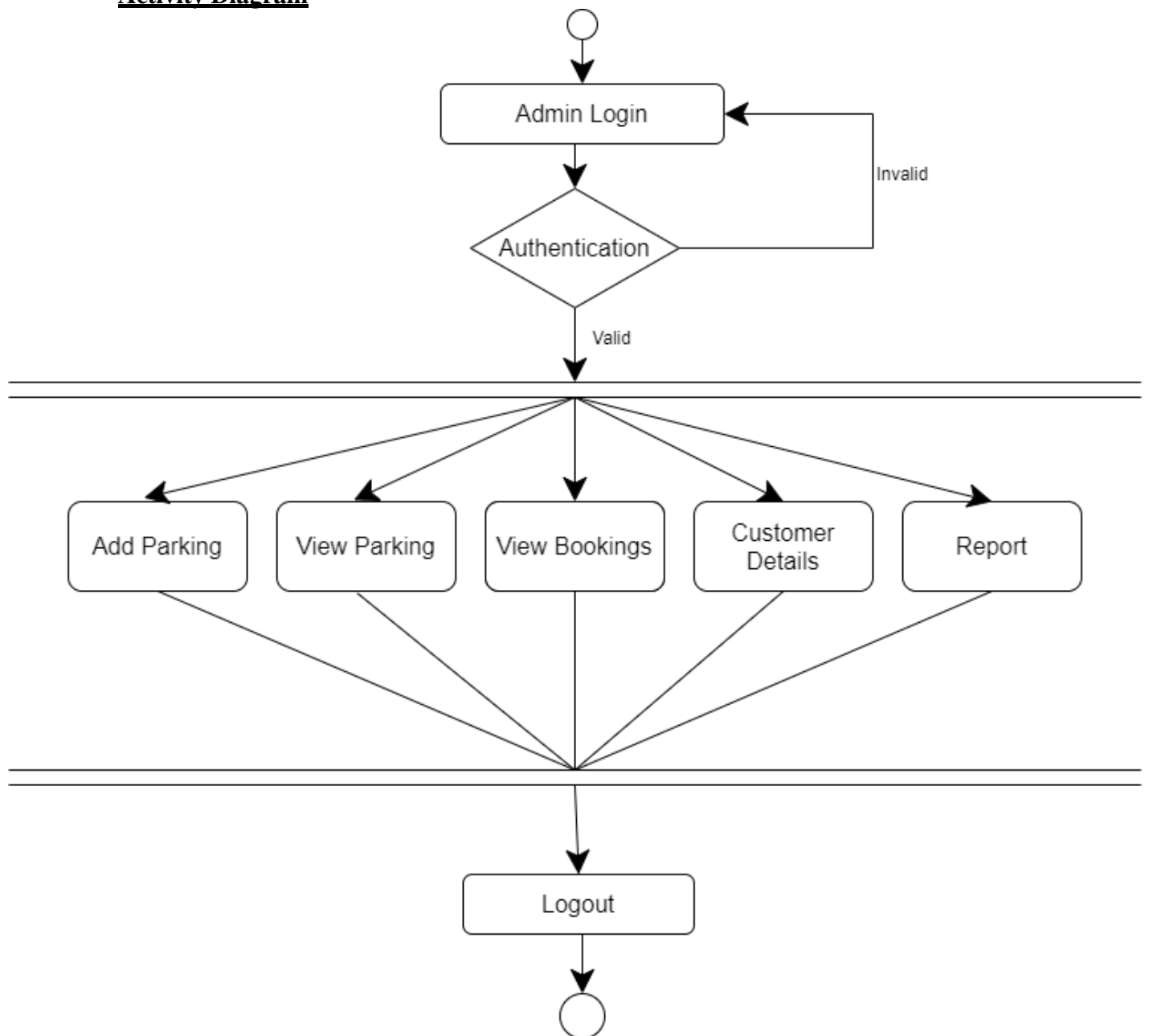
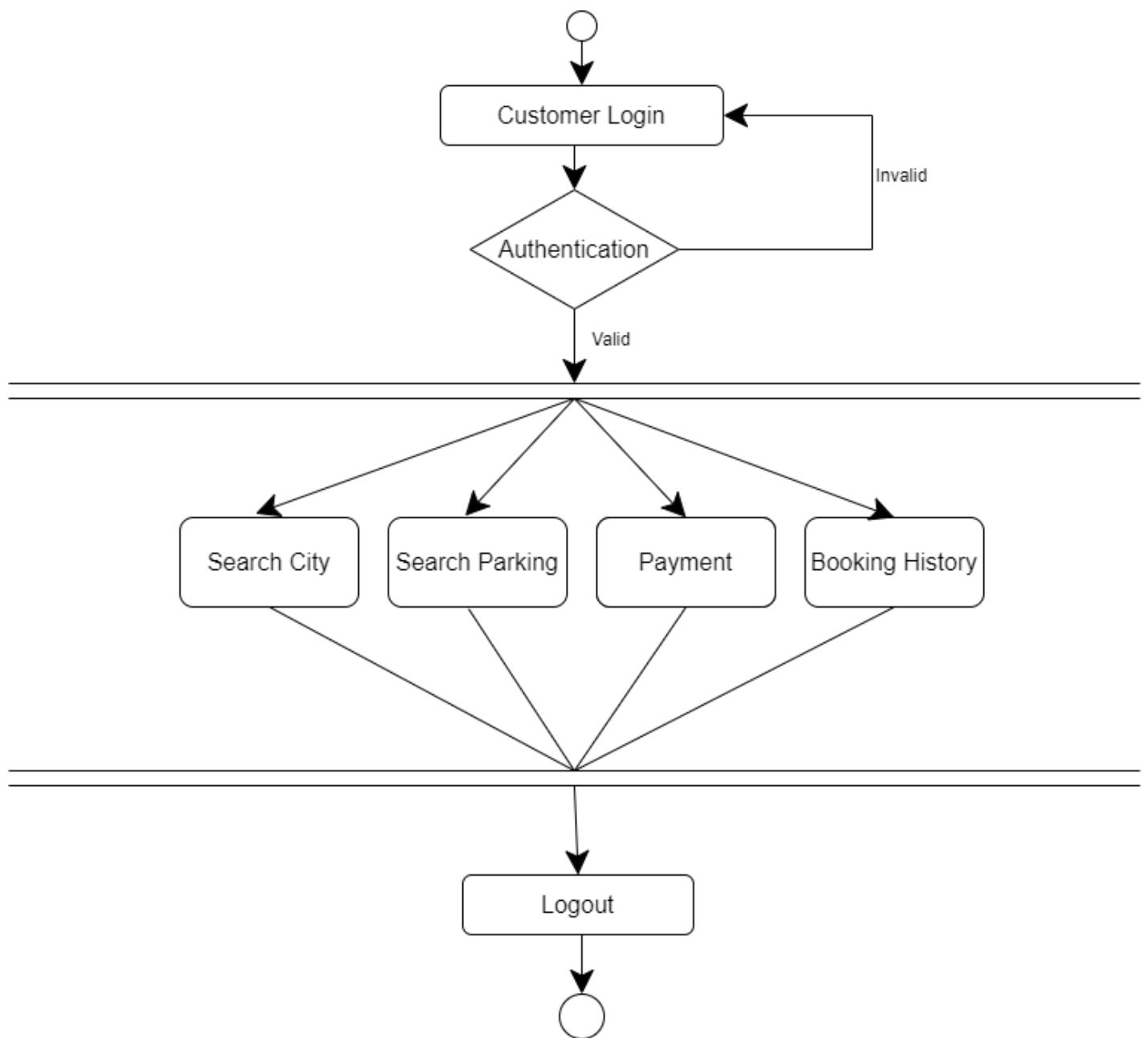
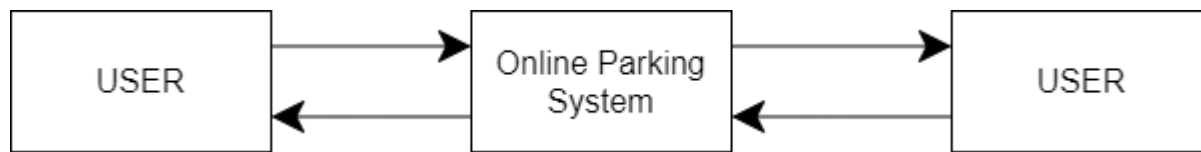
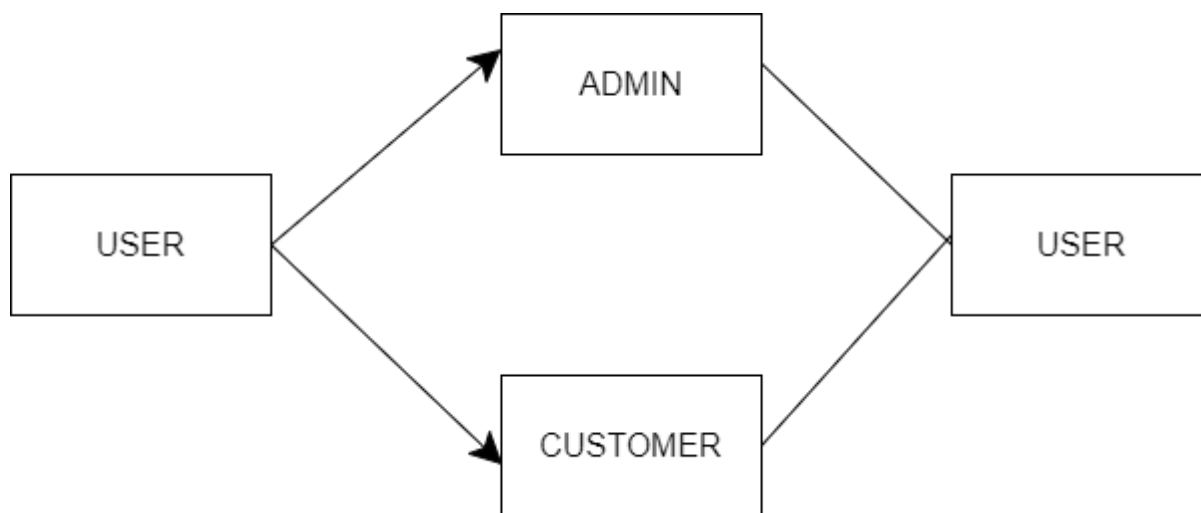


Figure 1: Admin Activity Diagram

**Figure 2**User Activity Diagram

Data Flow Diagram**Figure 4: Level 0 Data Flow Diagram****Figure 5: Level 1 Data Flow Diagram**

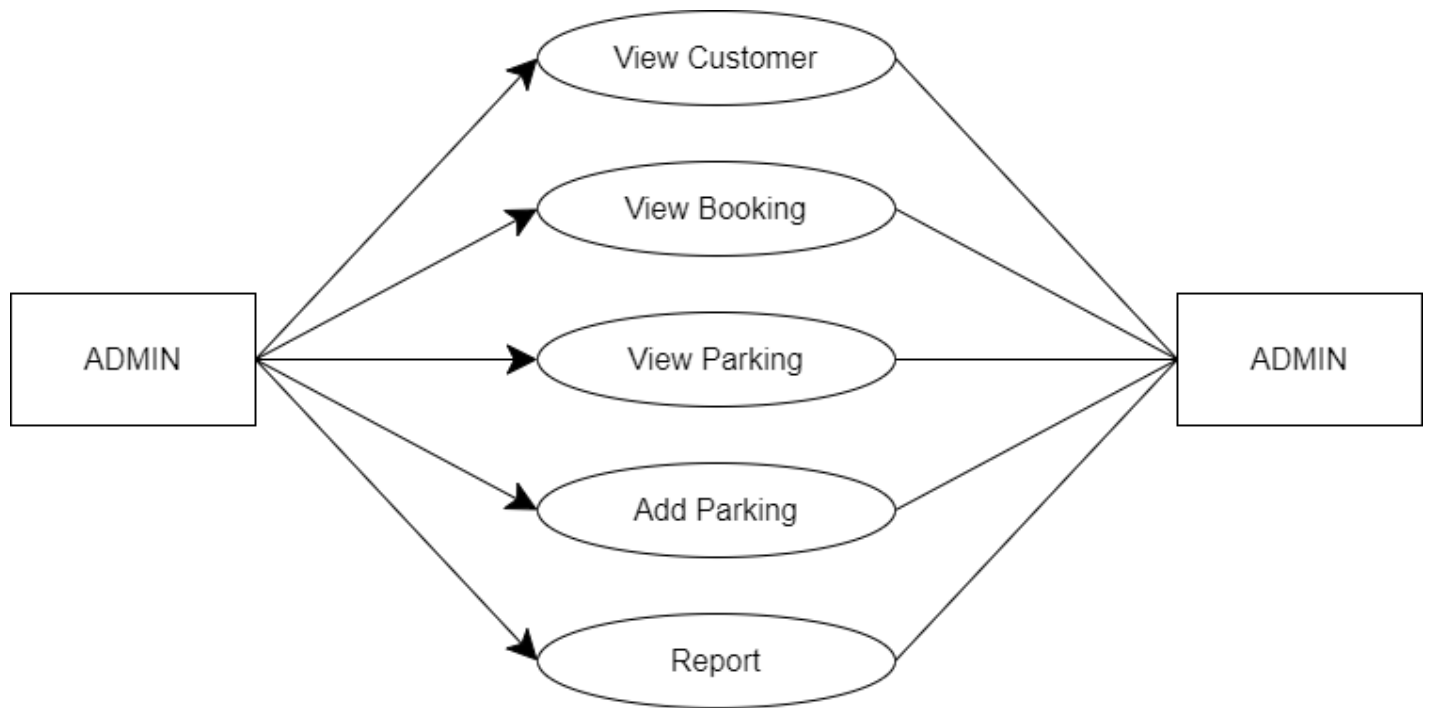


Figure 6: Level 2 Data Flow Diagram for Admin

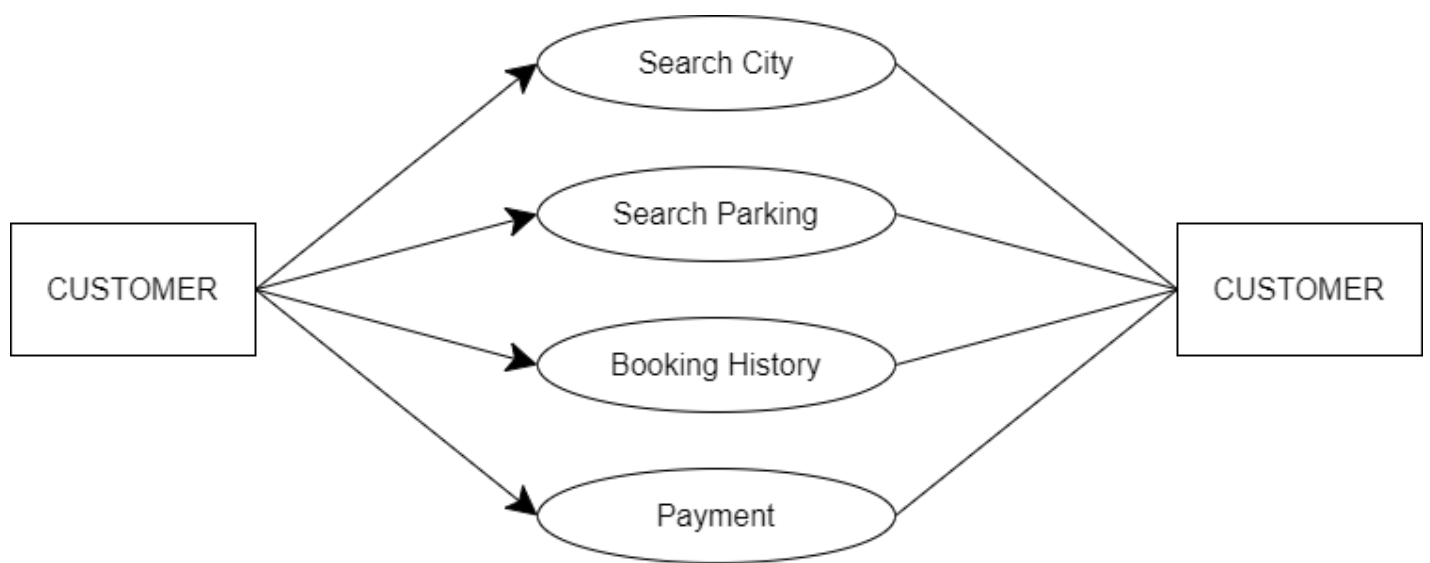
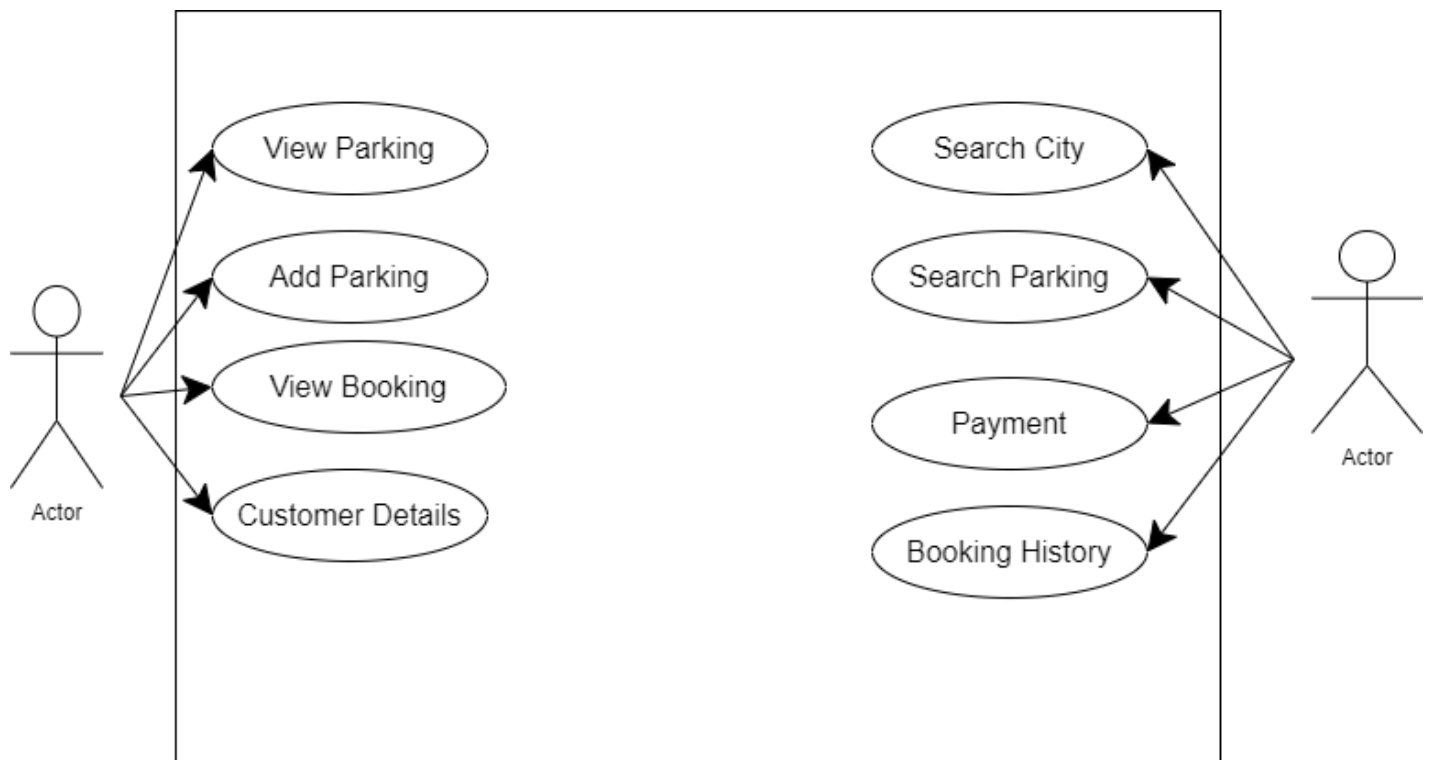


Figure 7: Level 2 Data Flow Diagram for Customer

Use Case Diagram**Figure 10: Use Case Diagram**

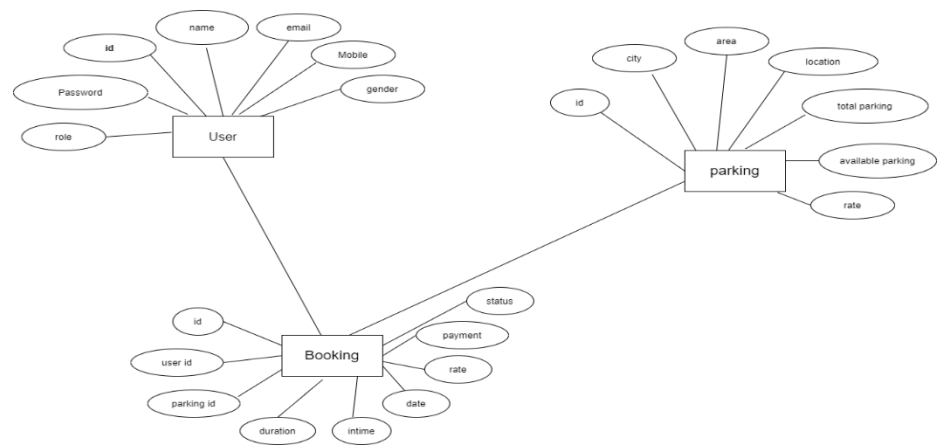
ER Diagram

Table Structure**User table:**

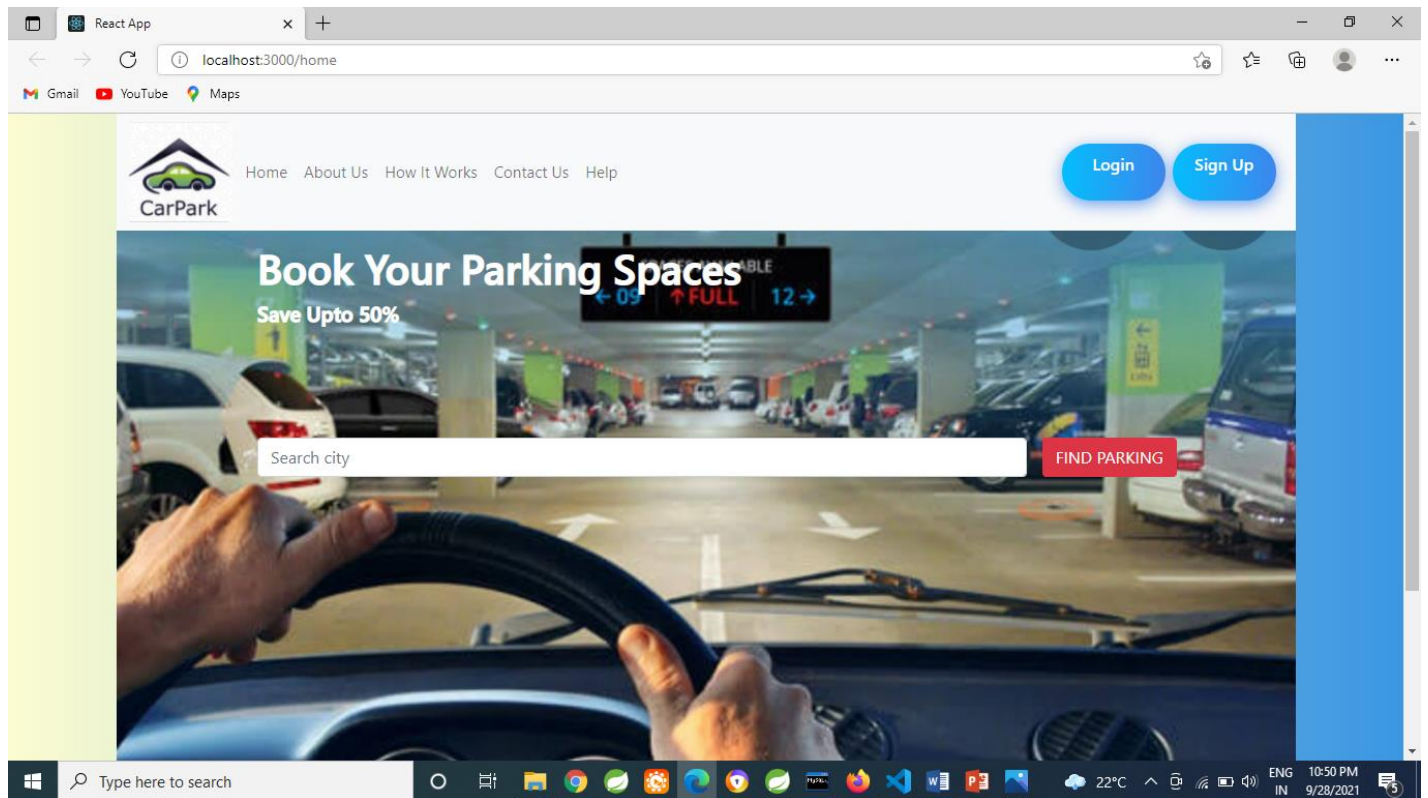
Field	Type	Null	Key	Default	Extra
U_id	Int	No	PRI	NULL	Auto_increment
Email	varchar(255)	Yes	UNI	NULL	
Gender	varchar(255)	Yes		NULL	
Mob	varchar(255)	Yes	UNI	NULL	
U_pass	varchar(255)	Yes		NULL	
pass	varchar(255)	Yes		NULL	
role	varchar(255)	yes		NULL	

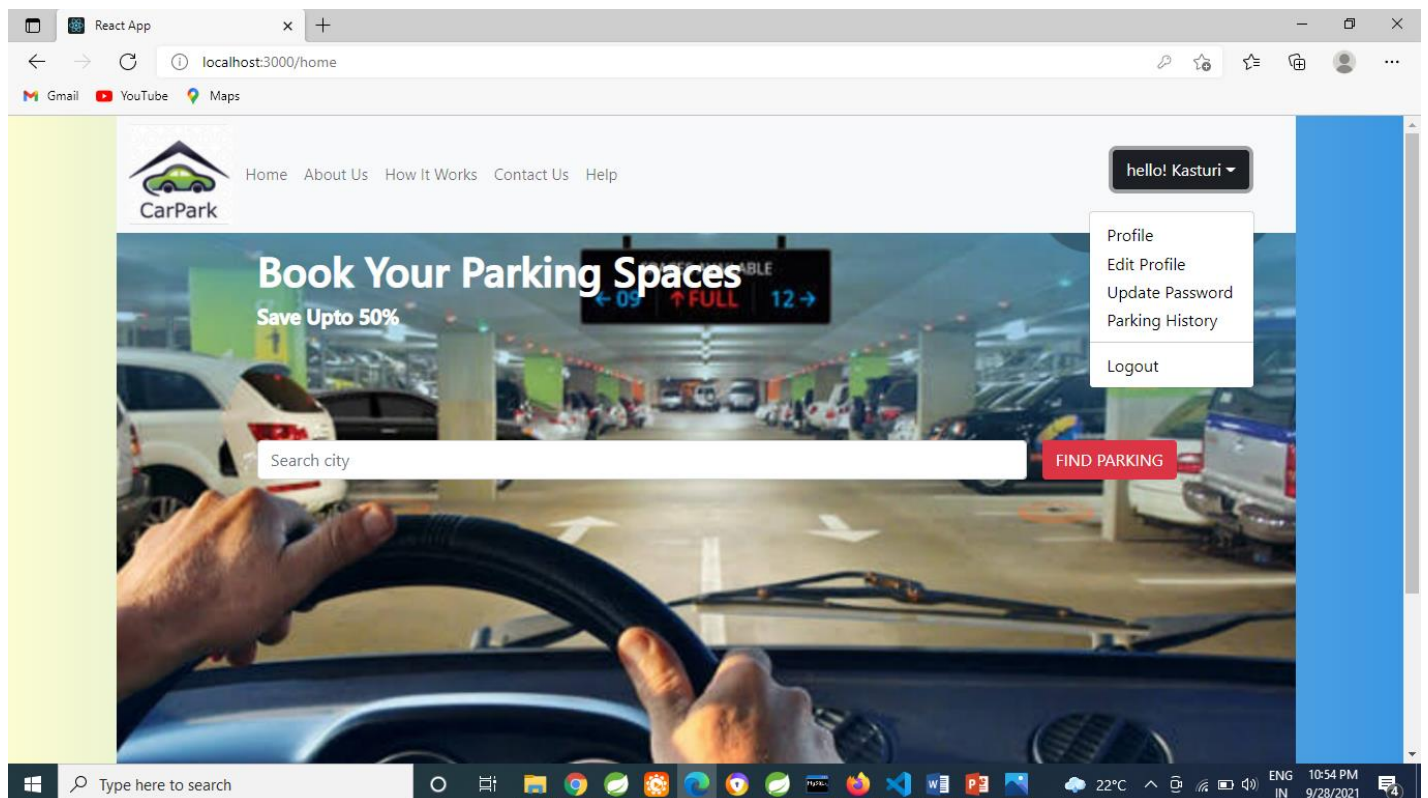
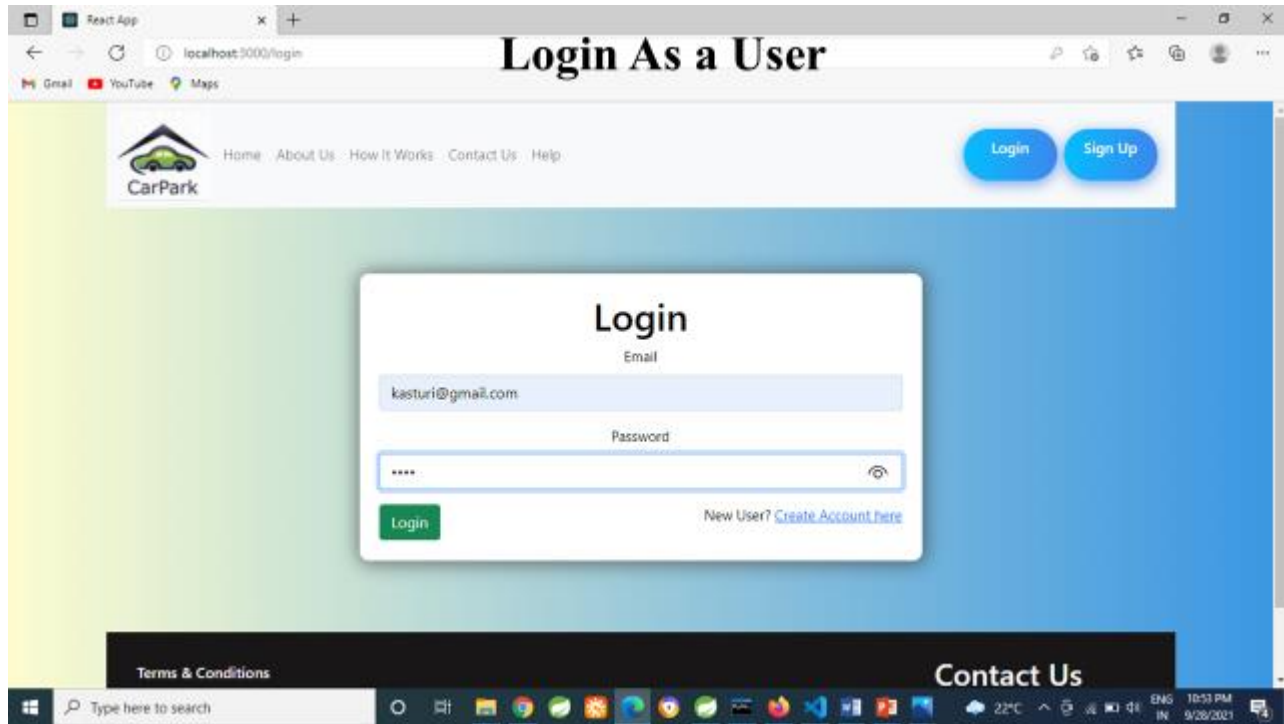
Parking Table

Fields	Type	Null	Key	Default	Extra
Park_id	Int	NO	PRI	NULL	Auto_increment
Area	Varchar(255)	YES		NULL	
Avail_parking	Int	NO		NULL	
City	Varchar(255)	YES		NULL	
Location	Varchar(255)	YES		NULL	
Rate	Double	NO		NULL	
Total_parking	int	NO		NULL	

Booking Details:

Fields	Type	Null	Key	Default	Extra
Booking_id	Int	NO	PRI	NULL	Auto_increment
Date	Date	YES		NULL	
Duration	Int	YES		NULL	
Intime	Time	YES		NULL	
Parkingid	Int	YES		NULL	
Payment	Int	YES		NULL	
Rate	Int	YES		NULL	
Status	Int	YES		NULL	
Userid	Int	YES		NULL	





React App

localhost:3000/show-search-parking

Gmail YouTube Maps

CITY :
Pune

AREA

Deccan

LOCATION

Mall

DURATION

1

DATE 09/29/2021

TIME 11:56 AM

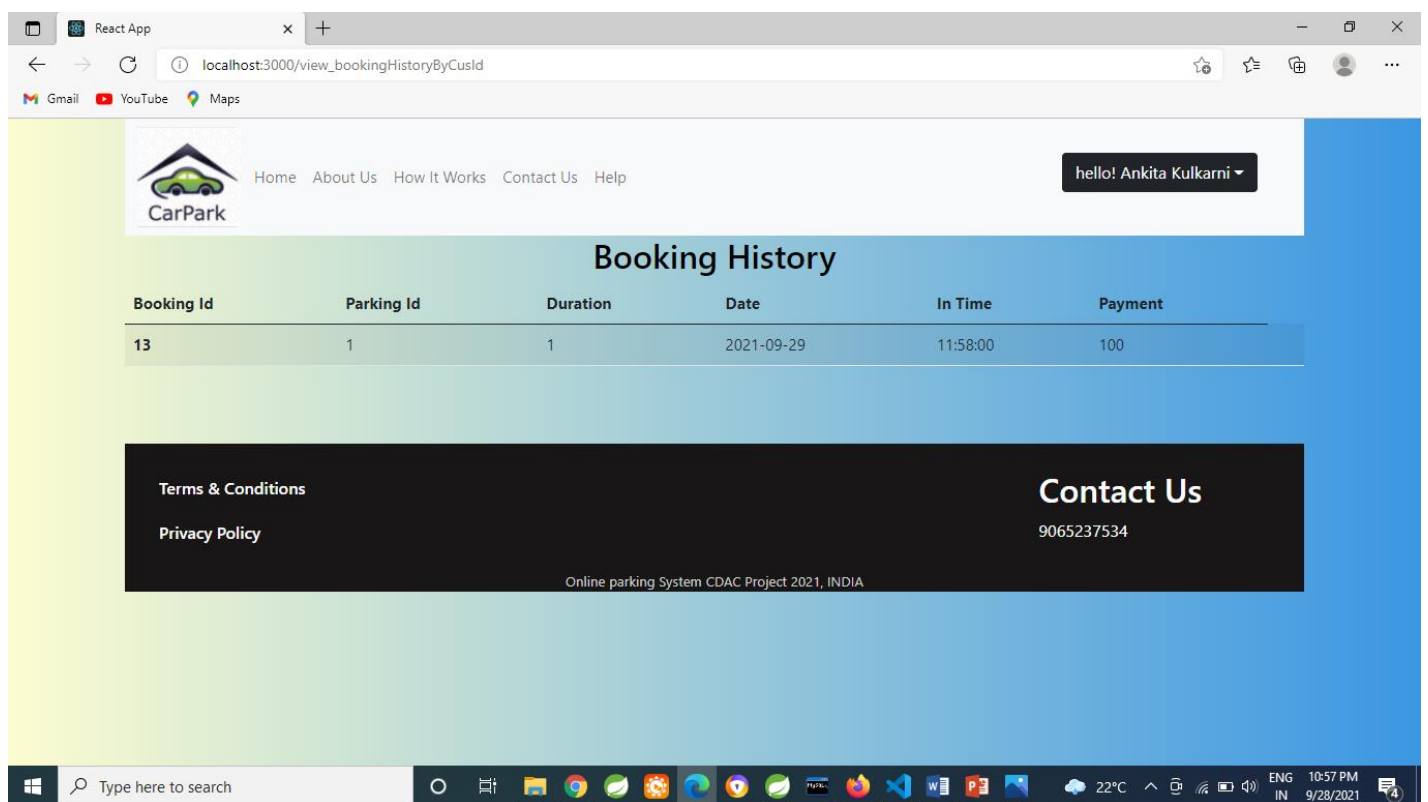
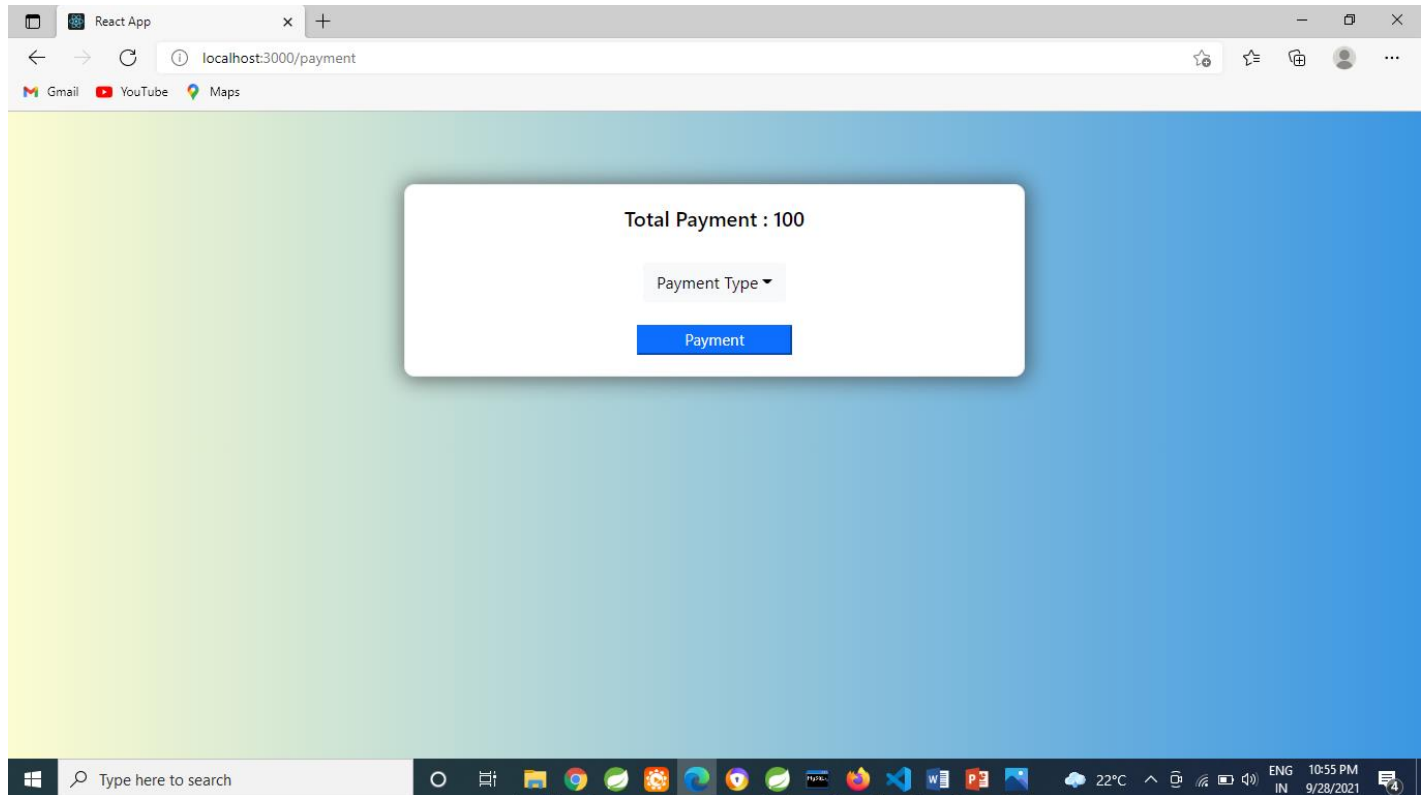
RATE /hr
:
100

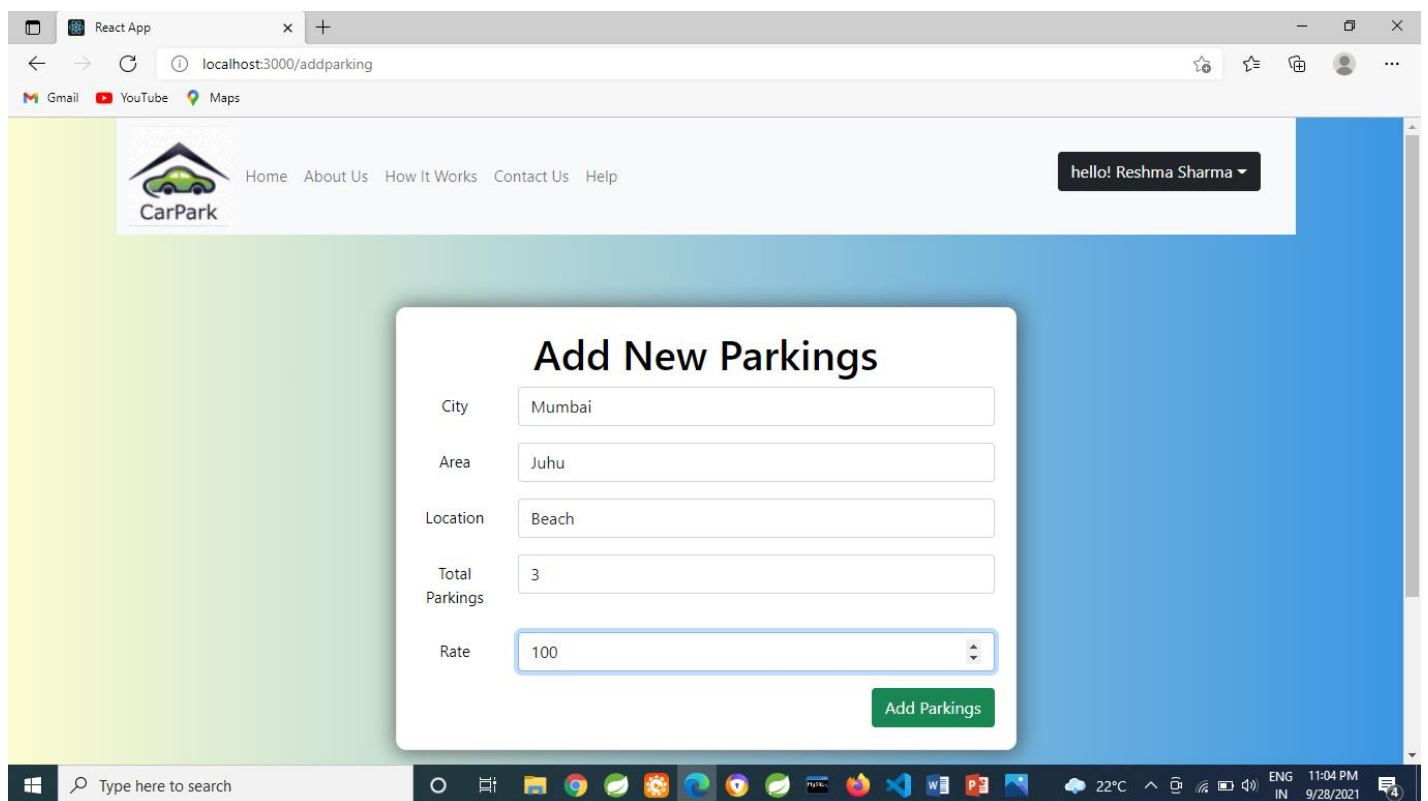
Book Now

Type here to search

22°C

ENG 10:55 PM
IN 9/28/2021





The screenshot shows a web browser window with the URL `localhost:3000/display_parkings`. The page features the CarPark logo and navigation links: Home, About Us, How It Works, Contact Us, and Help. A user greeting "hello! Reshma Sharma" is displayed in the top right. A search bar contains "Mumbai", and a red "Parkings" button is next to it. Below this, a section titled "Bookings" contains a table with the following data:

Parking Id	City	Area	Location	Rate	Available Parking	Total Parking
4	Mumbai	Juhu	Beach	100	3	3

At the bottom, there are links for "Terms & Conditions" and "Privacy Policy", and a "Contact Us" section with the phone number "9065237534". The Windows taskbar at the bottom shows the time as 11:06 PM on 9/28/2021.

The screenshot shows the CarPark application after an admin logout. The browser window title is "Logout of Admin". A green notification box in the top right corner says "Logout successfully. Have a good day". The main header includes the CarPark logo and navigation links. The main content area features a large image of a car's interior with a hand on the steering wheel. Overlaid on this image is the text "Book Your Parking Spaces" and "Save Upto 50%". Below this, there is a "Search city" input field and a red "FIND PARKING" button. The Windows taskbar at the bottom shows the time as 11:14 PM on 9/28/2021.

Conclusion

- The difficulty of searching available parking spaces has been completely eliminated by reserving Parking spaces via proposed system

Future Scope

This project can be enhanced further by adding notify available spaces, online payment options. The software is flexible enough to be modified and implemented as per future requirements.

ONLINE REFERENCE

[1] <https://w3schools.com/>

[2] <https://stackoverflow.com/questions/43665090>