



2016

2018

geolocation_state

All

10K

Total customers

\$1.53M

Total Revenue

254M

Total freight

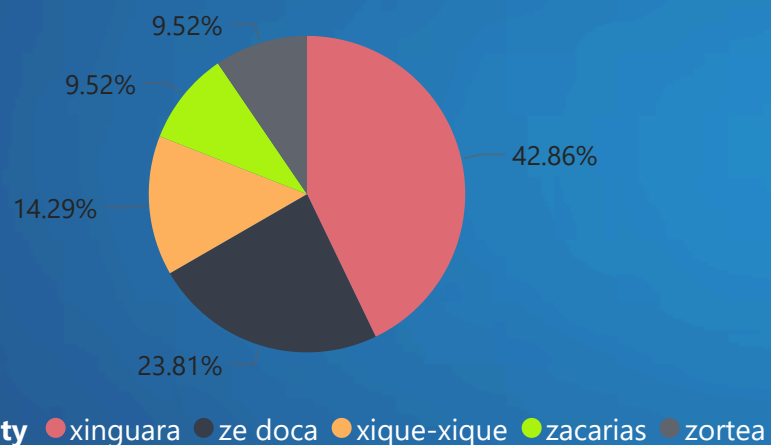
13M

Total order

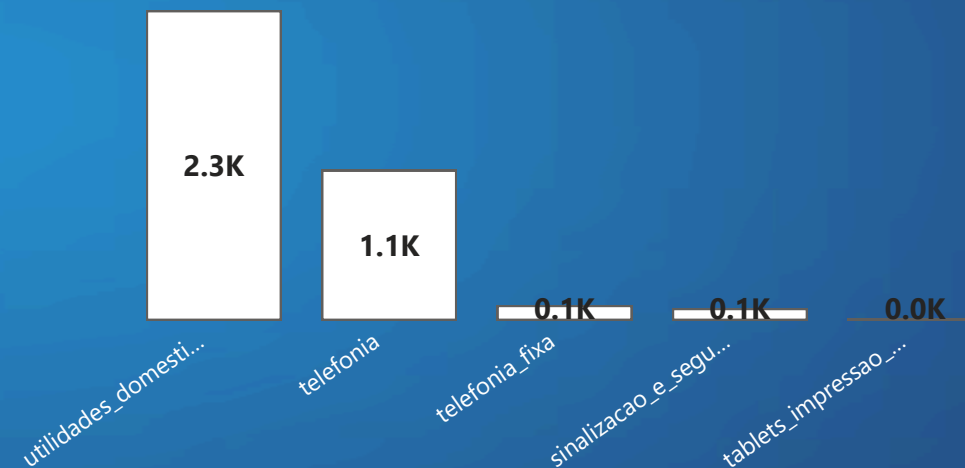
4.05

Customer Rating

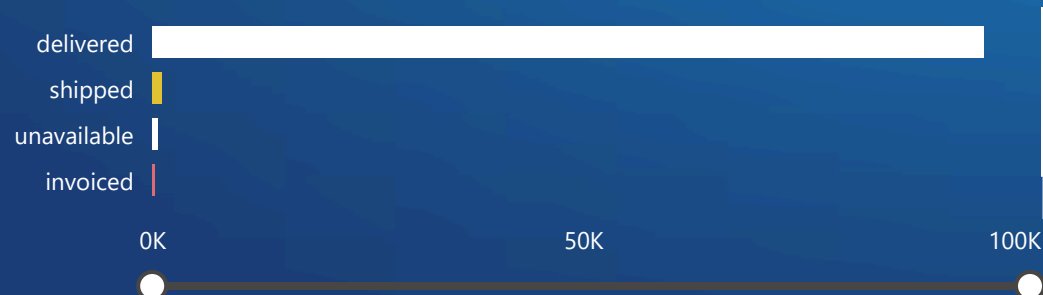
Top 5 Customers City



Top 5 Products Categories



Order Status



City With Most Customers

sao paulo

Most Selling Products

utilidades_domesticas



2016

2018

geolocation_state

All

10K

Total customers

\$1.53M

Total Revenue

254M

Total freight

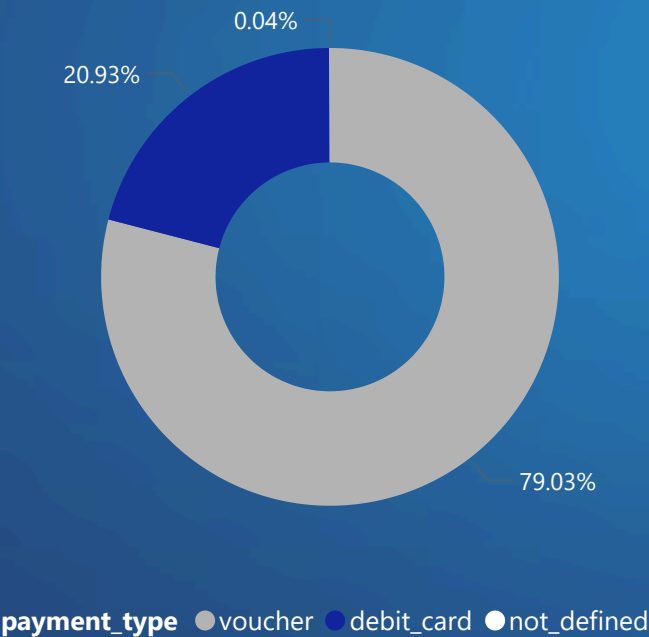
13M

Total order

4.05

Customer Rating

Payment Type



product_category_name	Count of Total order	Sum of Revenue	Sum of Customer Rating
	1	21787404851	5667
agro_industria_e_comercio	1	2881428464	732
alimentos	1	6931738287	1903
alimentos_bebidas	1	3778476949	1000
artes	1	2840653533	805
artes_e_artesanato	1	326199449	96
artigos_de_festas	1	584440679	156
artigos_de_natal	1	2079521486	511
audio	1	4947358307	1332
Total	1	1531098662805	405471



2016

2018

geolocation_state

All

10K

Total customers

\$1.53M

Total Revenue

254M

Total freight

13M

Total order

4.05

Customer Rating



geolocation_state	Count of Total order	Sum of Revenue	Sum of Total custo
Total	1	1531098662805	9888512
AC	1	2011563268	11932
AL	1	6021098159	40969
AM	1	2242621211	14717
AP	1	1114514783	6761
BA	1	51471554692	335215
CE	1	20006899526	132455
DF	1	30214223945	196296
ES	1	30581198325	201566
GO	1	31586979959	199975
MA	1	11145147834	73884
MG	1	178308773700	1155902