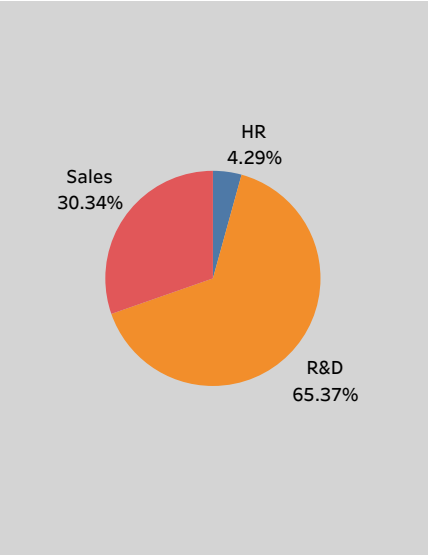
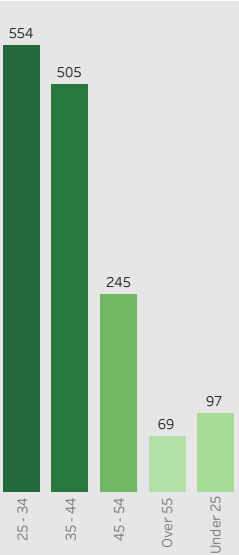


HR ANALYTICS DASHBOARD

Sheet 8



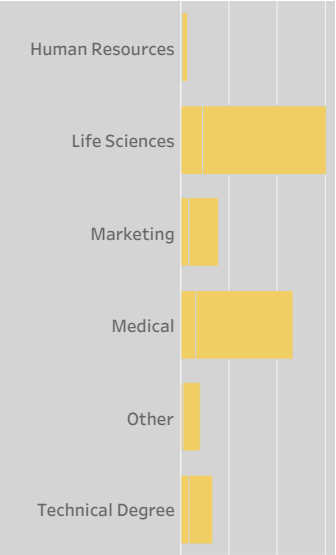
Sheet 9



Sheet 10

| Job Role                  | Employee Count | Job Satisfaction |
|---------------------------|----------------|------------------|
| Healthcare Representative | 131.0          | 365.0            |
| Human Resources           | 52.0           | 133.0            |
| Laboratory Technician     | 259.0          | 697.0            |
| Manager                   | 102.0          | 276.0            |
| Manufacturing Director    | 145.0          | 389.0            |
| Research Director         | 80.0           | 216.0            |
| Research Scientist        | 292.0          | 810.0            |
| Sales Executive           | 326.0          | 898.0            |
| Sales Representative      | 83.0           | 227.0            |

Sheet 7



De...  
E...  
65%