



HR Analytics Dashboard

Human
Resources

Research &
Development

Sales

Count of Employee

1470

Count of Attrition

237

Attrition Rate

16.12%

Average Age

37

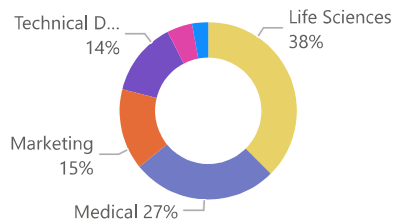
Average income

6.5K

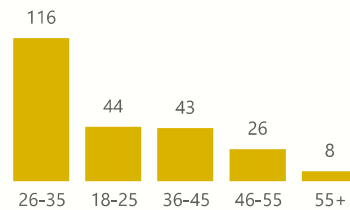
Average working Years

11.3

Attrition by Education




Attrition by Age Group



JobRole	1	2	3	4	Total
Healthcare Representative	2	2	1	4	9
Human Resources	5	2	3	2	12
Laboratory Technician	20	8	21	13	62
Manager	1	2	1	1	5
Manufacturing Director	2	2	4	2	10
Research Director	0	1	1	0	2
Research Scientist	13	10	15	9	47
Sales Executive	16	9	18	14	57
Sales Representative	7	10	9	7	33
Total	66	46	73	52	237

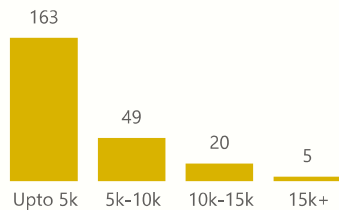
Attrition by Gender



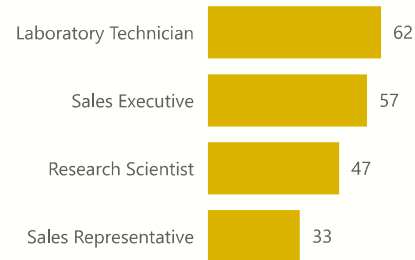
MaritalStatus

All

Attrition by Salary Slab



Attrition by Job Role



Attrition by Salary Slab

