



Overall



Vehicle Type



Revenue



Cancellation



Ratings

Date

01-07-2024

30-07-2024

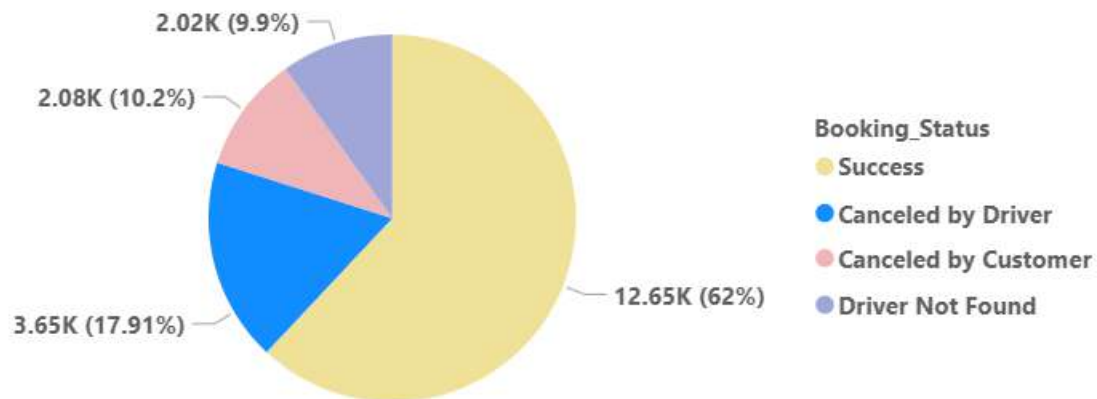
Total Booking Value

11M

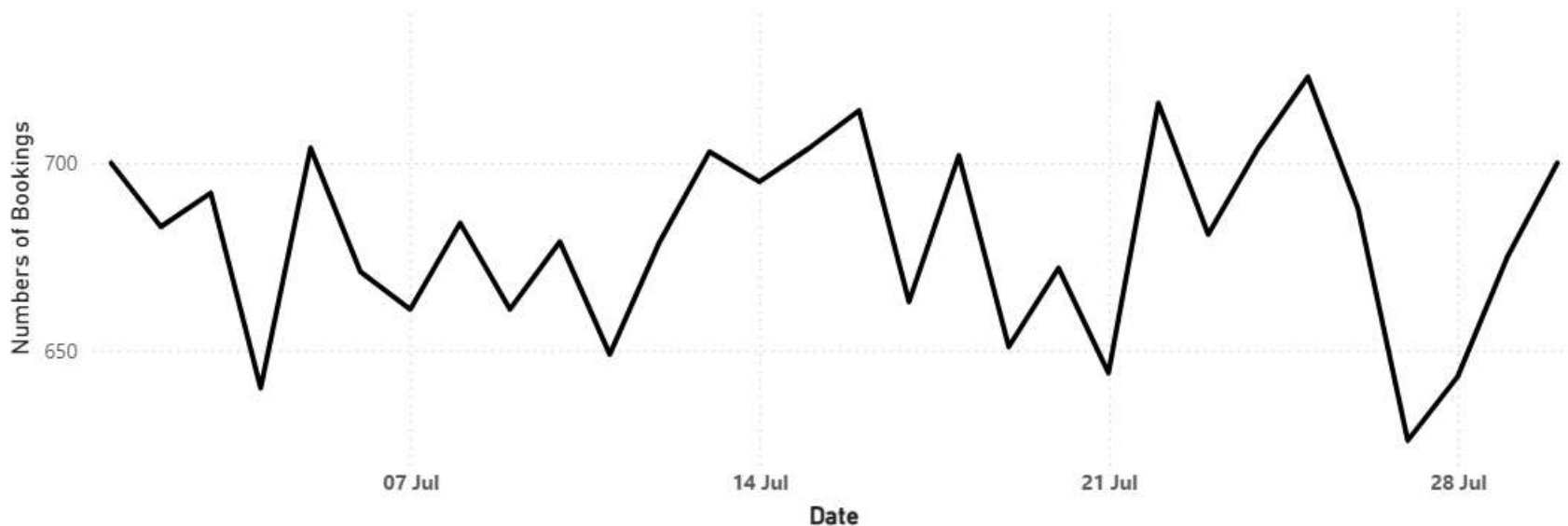
Total Booking

20,407

Bookings Status Overtime



Number of Bookings over Time





Overall

CTRL+click here to follow link



Vehicle Type



Revenue



Cancellation



Ratings

Vehicle Type	Total Booking Value	Success Booking Value	Avg. Distance Travelled	Total Distance Travelled
 Prime Sedan	1056843	1852	15.27	44971
 Prime SUV	962248	1784	15.19	44726
 Prime Plus	934879	1680	14.87	41461
 Mini	973646	1801	15.72	45055
 Auto	992781	1813	6.21	18122
 Bike	985073	1854	16.16	47644
 E-Bike	994764	1868	15.68	46992



Overall



Vehicle Type

CTRL+click here to follow link



Revenue

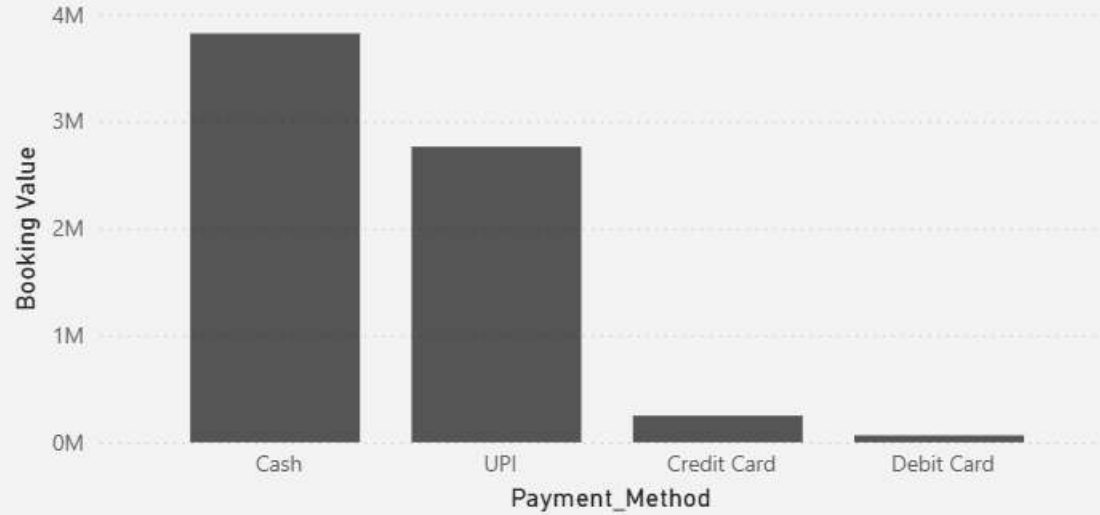


Cancellation



Ratings

Revenue by payment Method



Date

01-07-2024



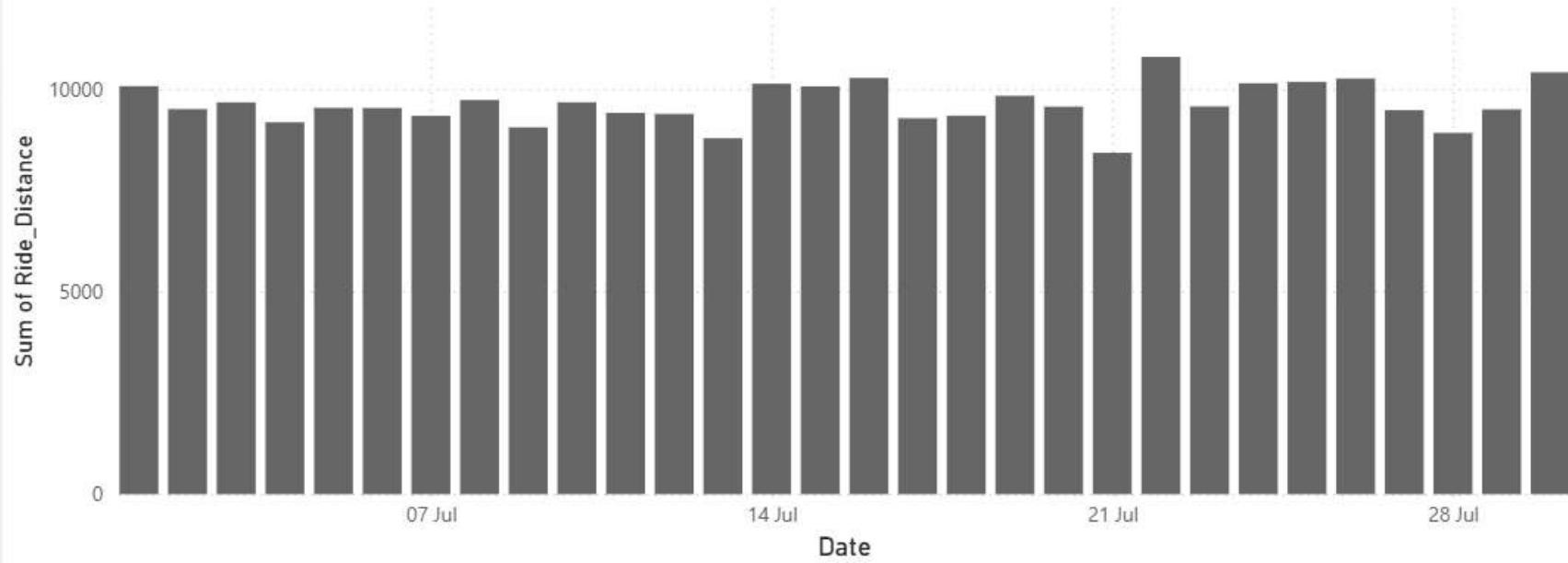
30-07-2024



Top 5 Customers

Customer_ID	Total Booking Value
CID307511	3242
CID353074	3269
CID185837	3313
CID749265	3429
CID836942	3757
Total	17010

Ride Distance by Date





Overall



Vehicle Type



Revenue



Cancellation



Ratings

Date

01-07-2024



30-07-2024



Total Booking

20407

Succeeded Bookings

12652

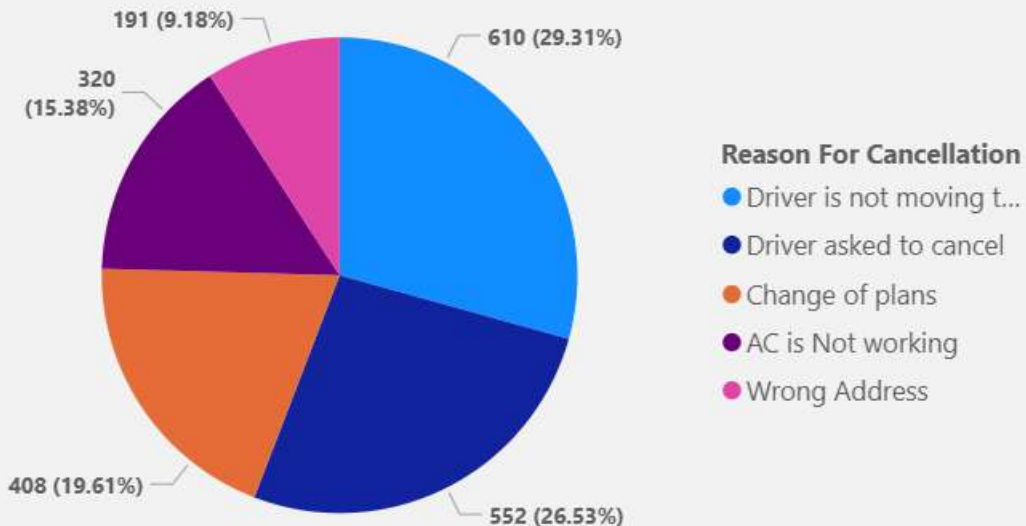
Cancelled Bookings

5735

Cancellation Rate

28.10

Cancelled Rides by Customers





Overall



Vehicle Type



Revenue



Cancellation

CTRL+click here to follow link



Ratings

Date

01-07-2024



30-07-2024



Driver's Rating

Prime Sedan	Prime SUV	Prime Plus	Mini	Auto	Bike	E-Bike
4.00	4.00	4.01	3.99	3.99	3.99	4.00

Customer's Rating

Prime Sedan	Prime SUV	Prime Plus	Mini	Auto	Bike	E-Bike
3.99	3.98	4.00	4.02	4.00	3.98	3.98