

# Ecommerce Sales Dashboard

Qtr 1

Qtr 2

Qtr 3

Qtr 4

438K

Sum of Amount

37K

Sum of Profit


5615

Sum of Quantity

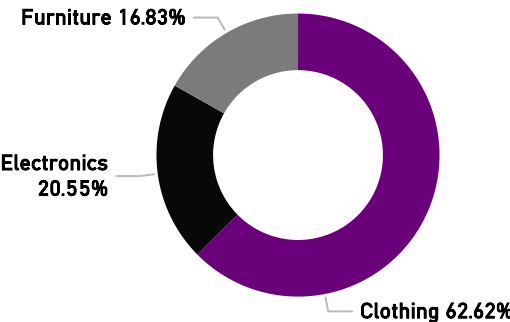
80.68

Average of AOV

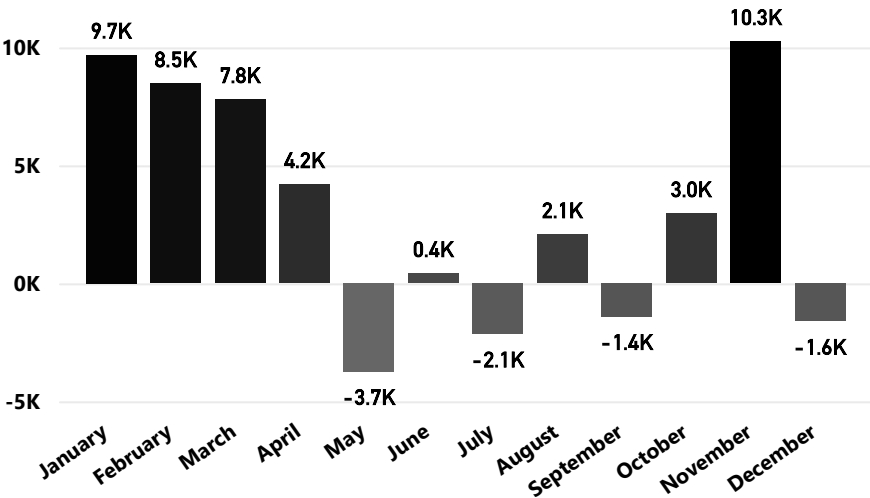
Sum of Amount by State




Sum of Quantity by Category



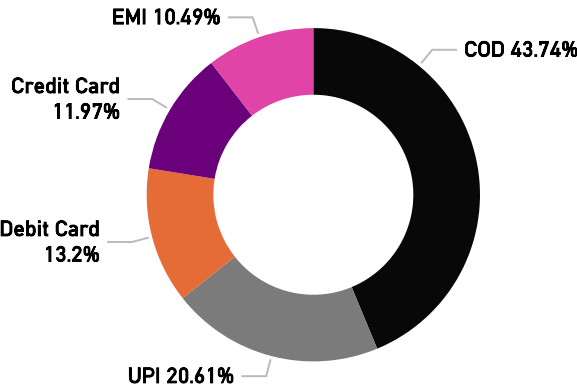
Sum of Profit by Month



Sum of Amount by CustomerName



Sum of Quantity by PaymentMode



Sum of Profit by Sub-Category

