

HR Analytics Dashboard

Human Resources

Research &
Development

Sales

Sum of
AttritionCount by
Gender

Male

145

Female

84

No. of Emp

1413

Attrition

229

Attrition Rate

16.2

Average Age

36.9

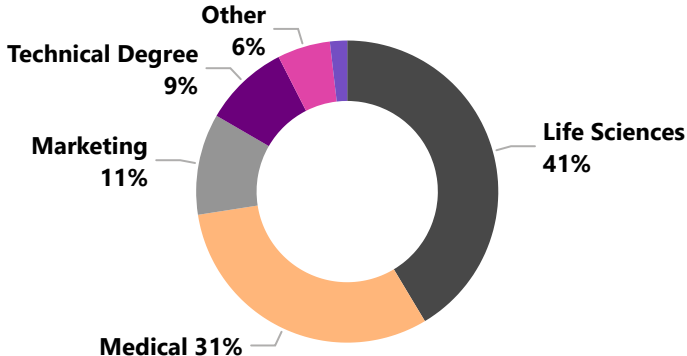
Avg Income

6.5K

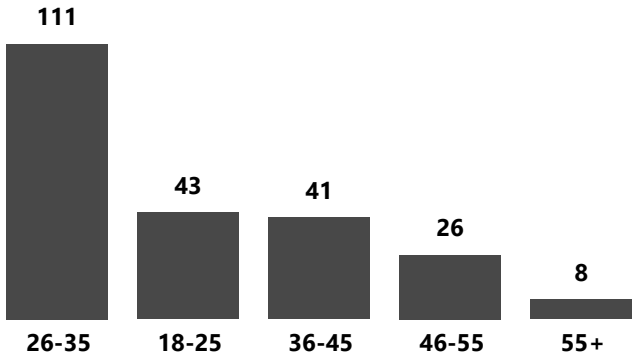
Avg of years
at company

7

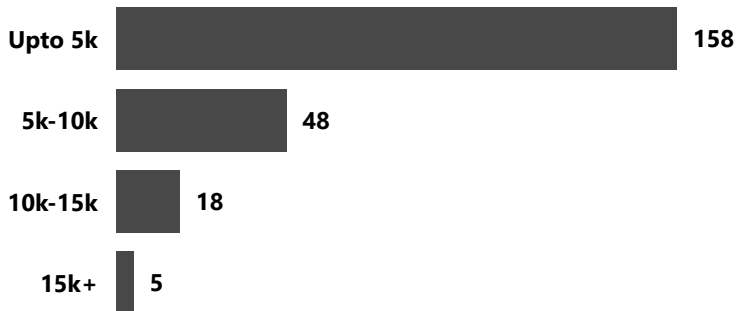
Count of Attrition by EducationField



Sum of AttritionCount by AgeGroup



Sum of AttritionCount by SalarySlab



Sum of AttritionCount by JobRole



JobRole

	1	2	3	4	Total
Sales Representative	7	10	9	7	33
Sales Executive	16	9	18	12	55
Research Scientist	11	10	14	9	44
Research Director	0	1	1	0	2
Manufacturing Director	2	2	3	2	9
Manager	1	2	1	1	5
Laboratory Technician	18	8	21	13	60
Human Resources	5	2	3	2	12
Healthcare Representative	2	2	1	4	9
Total	62	46	71	50	229

Sum of AttritionCount by YearsAtCompany

