

# Credit Card Transaction Report

F

M

Q4

Q3

Q2

Q1

Revenue

55M

Total interest

8M

Total transiction

45M

Transiction Count

656K

week\_start\_date

All

Silver

Blue

Gold

Platinum

card_category	Sum of Revenue	Sum of total_trans_amt	Sum of interest_earned
---------------	----------------	------------------------	------------------------

Blue	46139398	36957875	6495888
------	----------	----------	---------

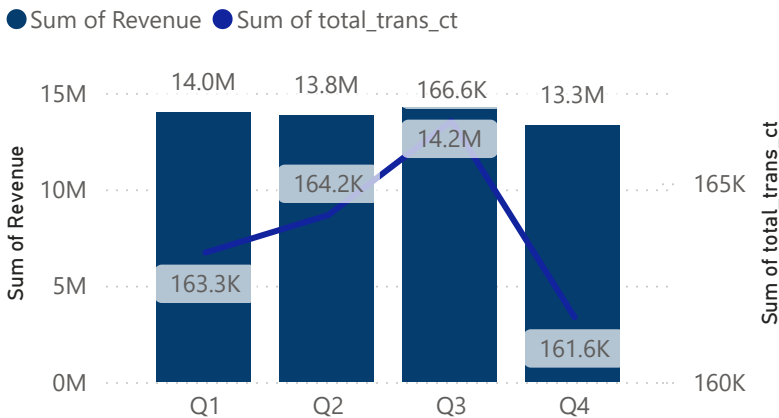
Silver	5586332	4586746	812081
--------	---------	---------	--------

Gold	2454072	2024078	373784
------	---------	---------	--------

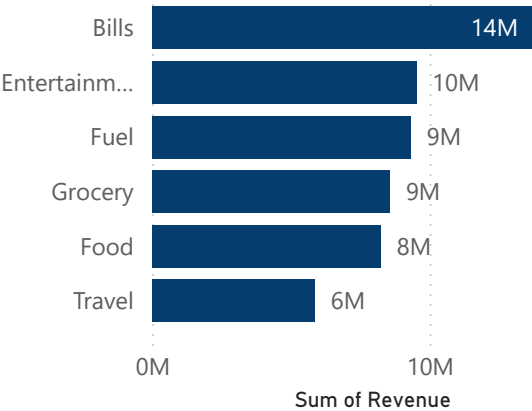
Platinum	1135608	953314	161629
----------	---------	--------	--------

<b>Total</b>	<b>55315410</b>	<b>44522013</b>	<b>7843382</b>
--------------	-----------------	-----------------	----------------

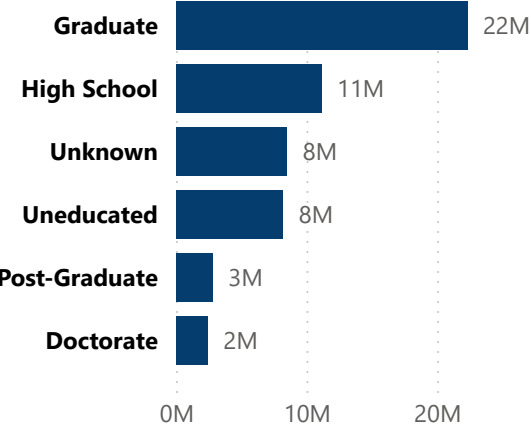
Sum of Revenue and Sum of total\_trans\_ct by qtr



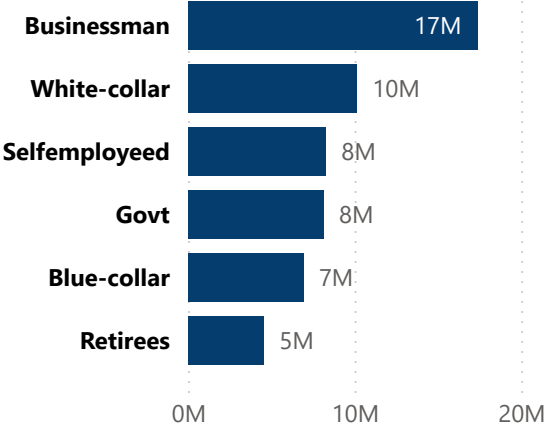
Revenue by exp\_type



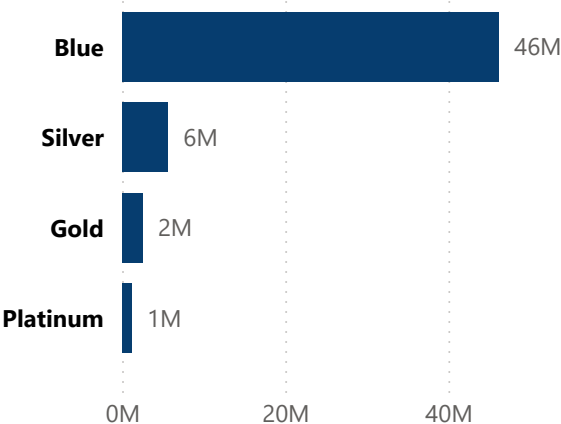
Revenue by Education.



Revenue by Customer job



Revenue by Card type



Revenue by Card Uses

