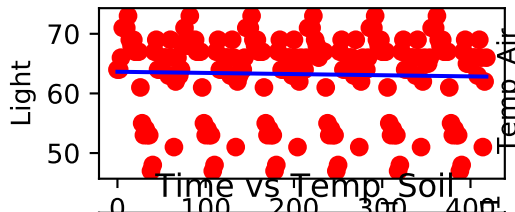
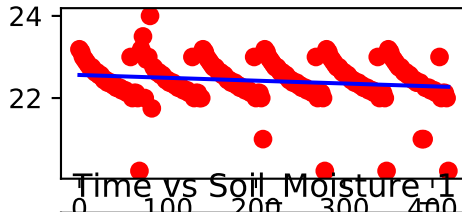


# Slope For Sensor Columns Showing Max. Variation

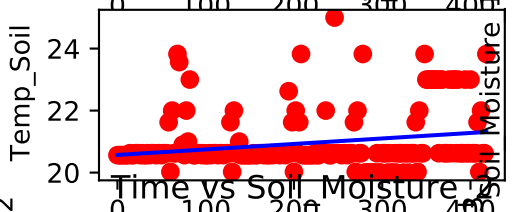
Time vs Light




Time vs Temp\_Air



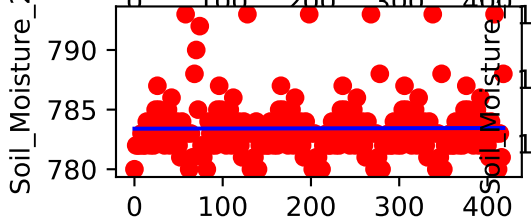
Time vs Temp\_Soil



Time vs Soil Moisture\_1



Time vs Soil Moisture\_2



Time vs Soil Moisture\_3

