

DHI-MEETING SCHEDULER

INTRODUCTION:

The DHI Meeting Scheduler is a web-based application designed to streamline the process of scheduling and managing meetings. It provides users with a platform to create, edit, and track meetings efficiently. The application also offers features such as user authentication, profile management, notifications, logout.

TECHNOLOGIES USED:

- HTML, CSS, JavaScript: Frontend development.
- FontAwesome: For icons used in the user interface.
- Chart.js: For displaying analytics charts in the dashboard.
- Boxicons: For additional icons used in the navigation bar.

FEATURES:

USER:

- User Authentication: Secure authentication system for user login and registration.
- Profile Management: Users can update their profile information and preferences.
- Meeting Scheduler: Create, edit, and manage meetings with ease.
- Dashboard Overview: Provides an overview of scheduled meetings, upcoming meetings, and completed meetings.
- Notifications: Keep users informed about meeting updates, reminders, and other important events.
- Logout: Logout from the website.

ADMIN:

- Admin Authentication: Secure authentication system for admin login and registration.
- Account Settings: This link directs users to a page where they can manage their account settings. They may have options to update their profile information, change their password, manage notification preferences, and other account-related configurations.
- Give Feedback: This link allows users to provide feedback about the application. It could lead to a form or a feedback submission page where users can share their thoughts, suggestions, or report any issues they encountered while using the application.
- About: Clicking on this link provides users with information about the application. It may include details about the purpose of the application, its features, the development team behind it, and any other relevant information that users may find useful.

- Support: This link is for accessing support resources related to the application. It could lead to a support page where users can find FAQs, contact information for customer support, help documentation, or a support ticketing system where users can submit their queries or issues for assistance.

USAGE:

1. Once the application is running, users can perform the following tasks:
 - Login/Register: Users can log in to their existing accounts or register for a new account.
 - Dashboard: View an overview of scheduled meetings, upcoming meetings, and completed meetings.
 - Profile: Update profile information, change account settings, and manage preferences.
 - Meeting Scheduler: Create new meetings, edit existing ones, and manage meeting details.
 - Notifications: Receive notifications about meeting updates, reminders, and other important events.
 - Logout: Logout from the website.
2. Once inside the Admin section, Admins can perform the following tasks:
 - User Management: Secure authentication system for admin login and registration.
 - Settings Configuration: Themes, About, Feedback, support.

To get started with the DHI Meeting Scheduler, follow these steps:

<https://raw.githubusercontent.com/DhivyaGunaseelan17/Dhi-Meeting-Scheduler/main/index.html>

FOR ADMIN LOGIN:

Admin name: admin

Password: 1234

FOR USER LOGIN:

Login:

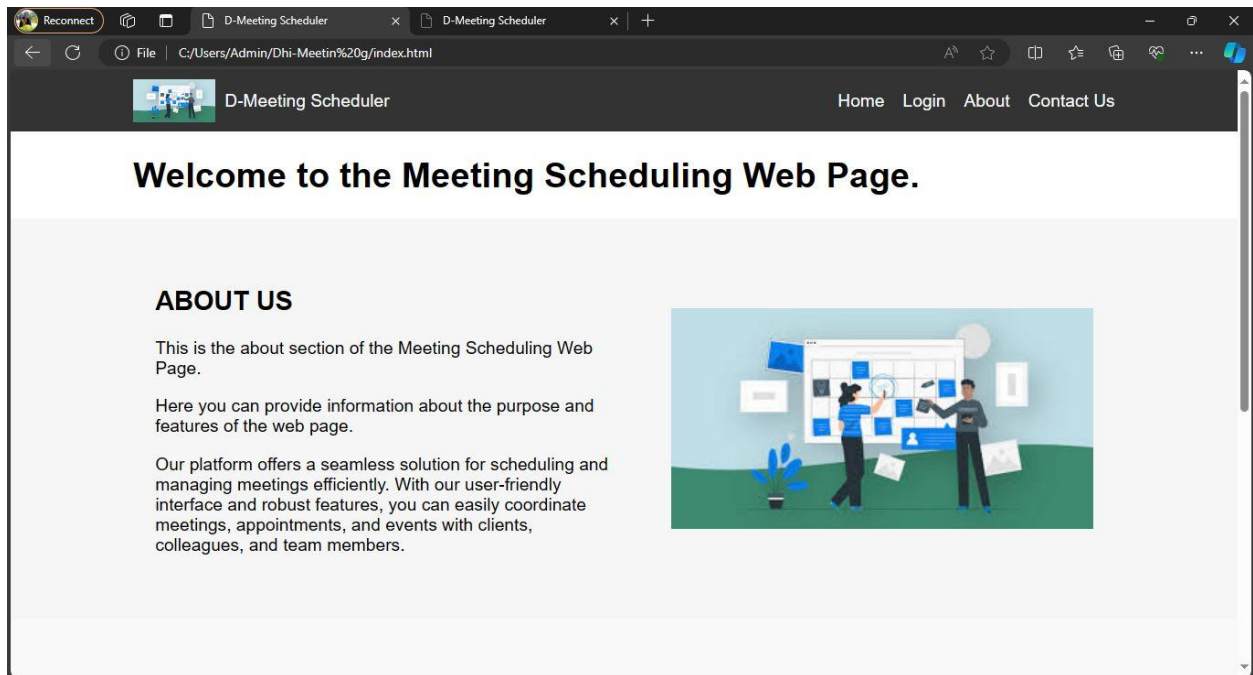
Email: dhivya@gmail.com

password: Dhivya@17

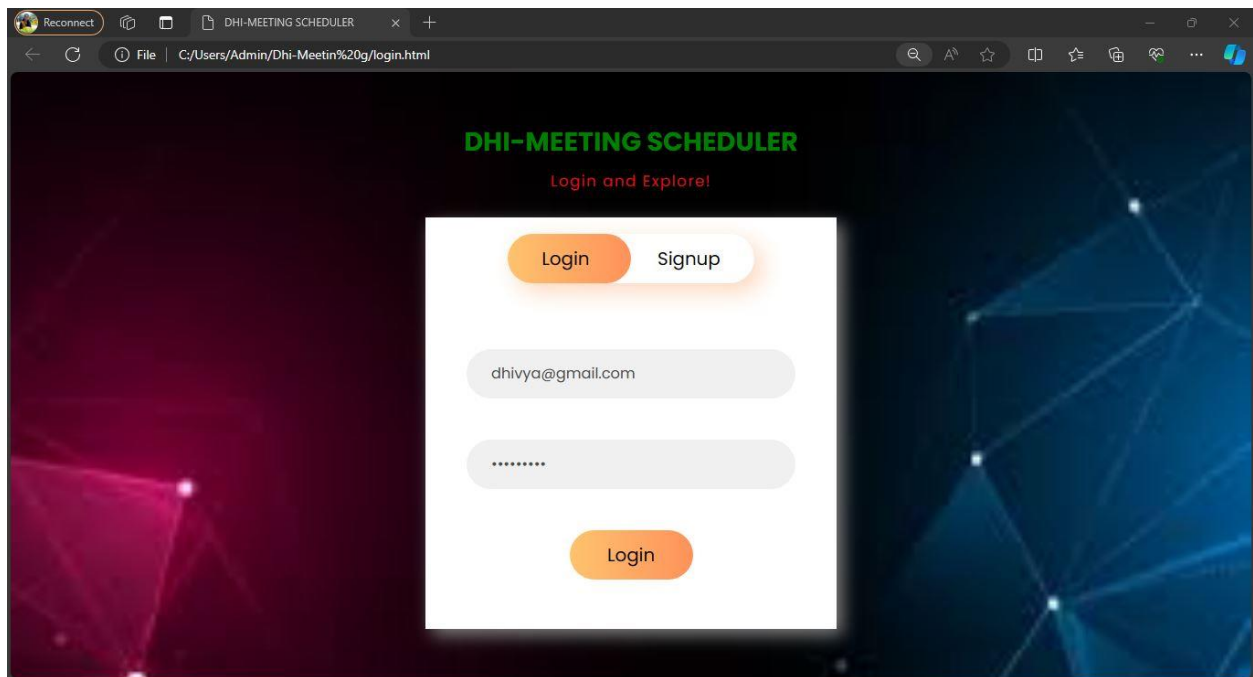
SCREENSHOTS:

USER:

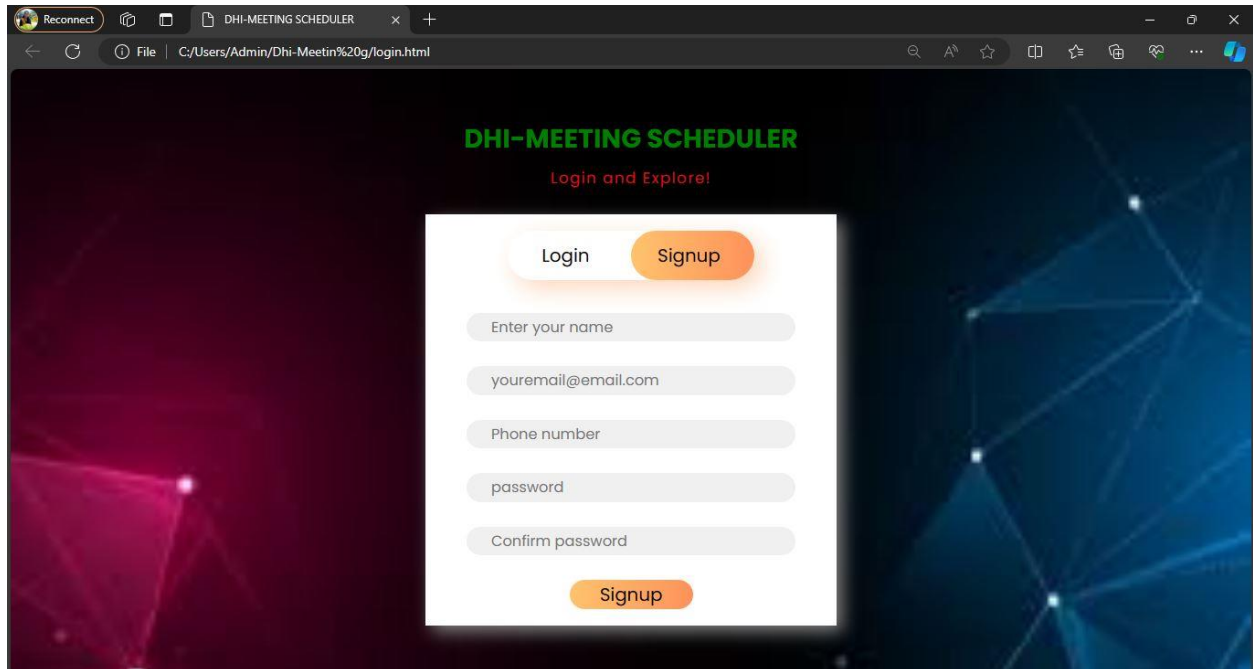
HOME PAGE:



LOGIN:

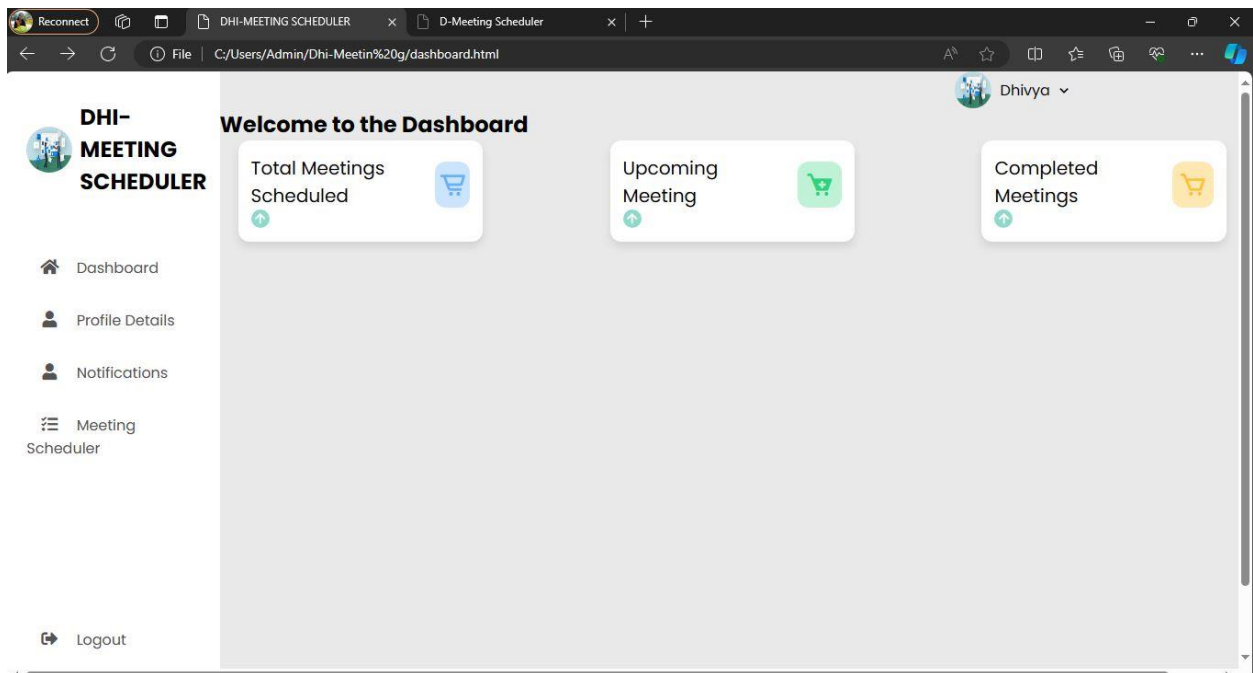


SIGNUP:



The screenshot shows a web browser window with the title "DHI-MEETING SCHEDULER". The address bar shows the file path "C:/Users/Admin/Dhi-Meetin%20g/login.html". The page has a dark background with a network diagram. In the center, there is a white box containing the "Login and Explore!" text. Below this, there are two buttons: "Login" and "Signup". Under the "Signup" button, there are four input fields: "Enter your name", "youremail@email.com", "Phone number", and "password". Below these fields is a "Confirm password" field and a "Signup" button.

DASHBOARD:



The screenshot shows a web browser window with the title "DHI-MEETING SCHEDULER". The address bar shows the file path "C:/Users/Admin/Dhi-Meetin%20g/dashboard.html". The page has a light gray background. On the left, there is a sidebar with the "DHI-MEETING SCHEDULER" logo and a list of menu items: "Dashboard", "Profile Details", "Notifications", "Meeting Scheduler", and "Logout". The main content area has a "Welcome to the Dashboard" heading. Below this, there are three cards: "Total Meetings Scheduled" with a blue shopping cart icon, "Upcoming Meeting" with a green shopping cart icon, and "Completed Meetings" with a yellow shopping cart icon. Each card has a small green arrow icon in the bottom left corner. The user's name "Dhivya" is displayed in the top right corner.

PROFILE DETAILS:

The screenshot shows the 'User Profile' page of the 'DHI-MEETING SCHEDULER' application. The browser address bar indicates the file path: `C:/Users/Admin/Dhi-Meetin%20g/profile.html`. The user is logged in as 'Dhivya'. The left sidebar contains navigation links: Dashboard, Profile Details (active), Notifications, Meeting Scheduler, and Logout. The main content area displays the user's profile information:

User Profile

Name: Dhivya
Email: dhivya@gmail.com
Phone: 8072757304

MEETING SCHEDULER:

The screenshot shows the 'Meeting Scheduler' page of the 'DHI-MEETING SCHEDULER' application. The browser address bar indicates the file path: `C:/Users/Admin/Dhi-Meetin%20g/Schedule_meeting.html`. The user is logged in as 'Dhivya'. The left sidebar contains navigation links: Dashboard, Profile Details, Notifications, Meeting Scheduler (active), and Logout. The main content area displays the meeting scheduling interface:

You Can Schedule Your Meeting Here

The interface includes a calendar for April 2024. The date 19 is highlighted, indicating the current selection. Below the calendar is a date input field with the placeholder 'mm/yyyy' and a 'Go' button. To the right of the calendar, the day 'Fri' and the date '19 April 2024' are displayed. A 'Schedule Meetings' modal is open, showing the following fields:

- Scheduler Name
- Meeting Title
- Meeting Schedule Time From
- Meeting Schedule Time To

A 'Schedule Meetings' button is located at the bottom of the modal.

NOTIFICATIONS:

The screenshot shows the 'DHI-MEETING SCHEDULER' application interface. The left sidebar contains navigation links: Dashboard, Profile Details, Notifications, Meeting Scheduler, and Logout. The main content area is titled 'Notification' and displays a table with two columns: 'Scheduler Name' and 'Event Date'. The table contains one entry for 'Dhivya' with the event date '11 April 2024'. Below the table is a 'Clear' button. The browser's address bar shows the file path 'C:/Users/Admin/Dhi-Meetin%20g/notification.html'.

Scheduler Name	Event Date
Dhivya	11 April 2024

LOGOUT:

The screenshot shows the 'DHI-MEETING SCHEDULER' application interface. The left sidebar contains navigation links: Dashboard, Profile Details, Notifications, Meeting Scheduler, and Logout. The main content area is titled 'You Can Schedule' and displays a calendar for April 2024. The calendar shows dates from 1 to 30, with the 19th highlighted. A 'Schedule Meetings' modal is open, showing fields for 'Scheduler Name', 'Meeting Title', 'Meeting Schedule Time From', and 'Meeting Schedule Time To'. A 'Schedule Meetings' button is at the bottom of the modal. A toast notification is visible in the center of the screen, stating 'This page says Thank you for using our service!'. The browser's address bar shows the file path 'C:/Users/Admin/Dhi-Meetin%20g/Schedule_meeting.html'.

This page says
Thank you for using our service!

OK

April 2024

Sun Mon Tue Wed Thu Fri Sat

31	1	2	3	4	5	6
7	8	9	10	11	12	13
14	15	16	17	18	19	20
21	22	23	24	25	26	27
28	29	30	1	2	3	4

mm/yyyy Go Today

Schedule Meetings

Scheduler Name

Meeting Title

Meeting Schedule Time From

Meeting Schedule Time To

Schedule Meetings

CONCLUSION:

- The DHI Meeting Scheduler is a comprehensive web application designed to streamline the process of scheduling and managing meetings efficiently. With its user-friendly interface and robust features, it offers a seamless solution for coordinating meetings, appointments, and events with clients, colleagues, and team members.
- By providing functionalities such as user authentication, profile management, meeting scheduling, notifications, and analytics, the DHI Meeting Scheduler empowers users to stay organized, productive, and informed.
- In conclusion, the DHI Meeting Scheduler is a valuable tool for anyone looking to simplify the complexities of scheduling and managing meetings, ultimately leading to more efficient and productive workflows.