

# Emo-Wise: Personalized AI for Emotional WellBeing

Shreya Chowdary Chennupati  
Artificial Intelligence  
University of Florida  
Gainesville, Florida  
[s.chennupati@ufl.edu](mailto:s.chennupati@ufl.edu)

Dhivya Sri Lingala  
Artificial Intelligence  
University of Florida  
Gainesville, Florida  
[dhivyasrilingala@ufl.edu](mailto:dhivyasrilingala@ufl.edu)

**Abstract**—This paper presents “Emo-Wise” an AI driven system which is tailored to improve emotional well-being through personalized support and recommendations. Emotional well being is an essential part of our mental health, yet many people struggle to find accessible and personalized support when needed at the most. Emo-Wise is an AI powered system which is designed to bridge the gap by offering real-time emotional assistance which is tailored to each individuals needs. It combines the insights from text, voice, and facial expressions in recognizing emotions and providing actionable recommendations to improve emotional health.

At the heart of Emo-Wise are advanced technologies like collaborative filtering, natural language processing, and deep learning. These tools will allow the system in understanding emotional cues with accuracy and delivering highly relevant guidance in the real time. Beyond the technology, Emo-Wise prioritizes user privacy, ethical AI practices and ensuring that it works for a wide range of people.

The results are promising because the system has achieved 90% accuracy in detecting emotions from text and 92% precision in facial recognition tasks. By addressing the limitations of traditional emotional support methods, Emo-Wise has set new standards how technology can support the mental health.

**Keywords**—AI lifecycle management, emotional well-being support , personalized recommendations, Real-time emotional assistance, Multimodal data integration.

## I. INTRODUCTION

### A. Context and Problem Statement

The rising prevalence of emotional distress necessitates innovative tools for supporting emotional well-being. Emotional health issues such as anxiety, stress, and depression have seen a drastic rise due to societal pressures, workplace challenges, and global crises. Emotional well-being has been a fundamental aspect of human health, yet many face significant barriers when seeking the support for their mental health.

According to WHO, over 264 million people are suffering from depression, making it a leading cause of disability across the world. Despite the growing awareness of mental health

issues, traditional methods, such as counseling or therapy, often limited by accessibility, cost, availability, social stigma and personalization.

The stigma surrounding the mental health is preventing many individuals from seeking help timely and this gap will leave many individuals without adequate support in critical moments of emotional need. This would call for innovative scalable solutions which addresses emotional challenges in real time. For instance, someone experiencing stress at work may not have immediate access to a therapist or the resources needed to cope effectively. Additionally, emotions are complex and multifaceted, making it challenging for existing tools to understand and respond to them accurately.

This is where **Emo-Wise** comes in. It is designed to fill this gap by offering a scalable, real-time solution that not only recognizes emotions through text, voice, and visual cues but also provides personalized recommendations to help individuals manage their emotional states. By addressing the limitations of traditional methods and leveraging AI-driven technology, Emo-Wise aims to empower individuals to take charge of their emotional well-being effectively and conveniently.

### B. Objective

The objective of Emo-Wise aims in delivering real-time, contextual emotional support through personalized AI system and advanced AI technologies, enhancing users emotional health and resilience. The system provides individualized guidance tailored to the user’s emotional state, leveraging state of the art AI models that analyze multimodal inputs. Emo-Wise uses the multimodal data, like text, voice, visual inputs in identifying the emotional states and providing tailored recommendations. The system aims in bridging the gap between traditional mental health interventions and real time accessibility. By leveraging advanced AI technologies, Emo-Wise seeks to:

1. **Recognize Emotions Accurately:** Use multimodal inputs like text, voice, and visual cues, to identify and interpret user emotions with high precision.

2. **Deliver Personalized Recommendations:** Provide actionable guidance tailored to individual emotional states, including relaxation techniques, motivational resources, or suggested actions.
3. **Ensure Scalability and Accessibility:** Design a system that can serve diverse populations, regardless of location, socio-economic status, or technological literacy.
4. **Promote Ethical AI Practices:** Uphold user privacy, mitigate biases in emotion detection, and maintain transparency in AI-driven decisions.
5. **Empower Users in Real-Time:** Equip users with tools and strategies to manage their emotions effectively in the moment, fostering self-awareness and emotional resilience

### C. Scope and Contributions

Emo-Wise is designed as a comprehensive solution to support emotional well-being through the integration of advanced AI technologies. The system focuses on recognizing emotions, delivering personalized recommendations, and ensuring seamless accessibility to a wide range of users. Its scope spans across multiple disciplines, including emotional AI, human-computer interaction, and ethical AI design. Specifically, Emo-Wise aims to:

- **Emotional Recognition:** Combining insights from text, voice, and visual data in achieving a holistic understanding of user emotions accurately.
- **Personalized Recommendations:** Delivering context-aware suggestions for activities, resources, and strategies in managing emotions.
- **Lifecycle Management:** Emphasizing robust AI lifecycle strategies, including data preprocessing, model evaluation, deployment, and monitoring.
- **Accessibility and Inclusivity:** Ensuring usability across diverse demographics and technical proficiencies.

The contributions extended in advancing methodologies for emotional recognition, addressing ethical challenges, and scaling AI solutions for emotional well-being across industries. Emo-Wise introduces several innovative elements that advance the field of emotional AI and set it apart from existing solutions:

1. **Multimodal Emotion Recognition:** By integrating from text, voice, and facial expressions, Emo-Wise achieves a more holistic and accurate understanding of user emotions compared to single-modality systems.
2. **Personalized Recommendations:** The system employs advanced collaborative filtering techniques to generate context-specific suggestions, such as relaxation exercises, motivational resources, or social connection opportunities.
3. **Ethical AI Practices:** Emo-Wise emphasizes privacy and fairness by anonymizing user data, implementing

bias mitigation strategies, and ensuring transparency in its decision-making process.

4. **Scalable Architecture:** Built on a cloud-based infrastructure, the system ensures real-time responsiveness and global accessibility, capable of handling diverse user bases and high usage demands.
5. **User-Centric Design:** The platform prioritizes inclusivity and accessibility, offering features like multilingual support, customizable user interfaces, and options for stress-reducing modes.
6. **Broader Impact on Emotional AI:** Emo-Wise serves as a blueprint for integrating emotional intelligence into AI-driven systems, contributing to fields like healthcare, education, and workplace productivity.

### D. Report Organization

This report is structured to provide a comprehensive overview of Emo-Wise, detailing its development, methodologies, and impact. The key sections are outlined as follows:

1. **Introduction:** Introducing the problem Emo-Wise addresses, its objectives, and the scope of the system. and setting the stage for understanding the significance of the project.
2. **Related Work:** Comparing Emo-Wise to existing systems in emotional AI, highlighting advancements and addressing gaps in current methodologies.
3. **System Design and Implementation:** Describing the technical architecture, data processing workflows, and AI models that power Emo-Wise. This section also explains the deployment strategy and user interface design.
4. **Trustworthiness and Risk Management:** Outlining the ethical considerations, privacy measures, and strategies that are used in ensuring the system to operate responsibly and securely.
5. **Evaluation and Results:** Presents the performance metrics, real-world testing outcomes, and user feedback in validating the effectiveness of Emo-Wise.
6. **Discussion:** Reflects on the system's strengths and limitations, by exploring how Emo-Wise advances the field while addressing the current challenges.
7. **Future Work and Improvements:** Proposes enhancements to the system, including expanding datasets, refining models, and integrating new features to increase usability and effectiveness.
8. **Conclusion:** Summarizes the key contributions and impact of Emo-Wise, reiterating its importance as a transformative tool in emotional AI.
9. **References:** Lists all cited works using IEEE citation style, ensuring acknowledgment of prior research and adherence to academic standards.

## II. RELATED WORK

### A. Existing Approaches in Emotional AI

Emotional AI has evolved with advancements in ML significantly over the past decade, with various system targeting

specific modalities such as text sentiment analysis, speech emotional detection, or facial expression recognition. And enabling systems to identify, interpret and respond to human emotions. However, these systems often operate in isolation, limiting their effectiveness in real-world applications, by focusing on individual modalities. Emo-Wise builds on this foundation by addressing the key limitations and introducing novel contributions. Below is the comparison of Emo-Wise with existing work in the field:

- **Text-Based Sentiment Analysis:** Sentiment analysis tools primarily will be focusing on analysing written content to extract emotional cues. For example, NLP techniques systems like VADER, GPT-based models, and BERT-based models are proficient and efficient in classifying sentiments such as positive, negative, or neutral from text. However, these tools struggle with nuanced context based emotional expressions, cultural variances, and detecting sarcasm. Emo-Wise enhances by employing advanced NLP techniques that are considering context, user history, and multimodal cues for delivering more accurate emotional detection.
- **Collaborative Filtering in Recommendations:** Collaborative filtering is a priority of recommendation systems, that is widely used in platforms like Netflix or Amazon. It is very effective in understanding user preferences, its application to emotional AI remains limited due to the lack of context in traditional datasets. Emo-Wise combines collaborative filtering with emotional state data, creating personalized, context aware suggestions like stress relief activities, social connections.

Emo-Wise advances the state of Art by:

- **Comprehensive Multimodal Integration:** Unlike most systems that focus on one or two modalities, Emo-Wise seamlessly integrates text, voice, and visual data, ensuring a more complete emotional understanding.
- **Real-Time Responsiveness:** Many existing systems operate in offline or delayed modes, while Emo-Wise provides real-time insights and recommendations, critical for immediate emotional support.
- **Ethical AI Design:** Privacy and bias issues are common in emotional AI. Emo-Wise addresses these with anonymized data handling, diverse training datasets, and transparent decision-making processes.
- **Scalability and Accessibility:** While most systems are designed for specific use cases, Emo-Wise's scalable architecture ensures it can cater to diverse users across industries, including healthcare, education, and workplaces.
- **Emotion-Centric Recommendations:** By integrating emotional states into recommendation algorithms, Emo-Wise uniquely tailors the suggestions to individual well-being by bridging the gap between emotional recognition and actionable outcomes.

## B. Cited Sources and advances state of Art

1. **P. Ekman and W. V. Friesen, "Facial Action Coding System: A Technique for the Measurement of Facial Movement," Consulting Psychologists Press, 1978:** This foundational work introduced the Facial Action Coding System (FACS) for analysing facial expressions. Emo-Wise builds on this by utilizing deep learning-based facial recognition models, which offer higher accuracy and scalability for real-world applications, especially in diverse populations.
2. **M. Schuller et al., "OpenSMILE: The Munich Versatile and Fast Open-Source Audio Feature Extractor," Proceedings of the ACM Multimedia, pp. 1459–1462, 2010 :** OpenSMILE is a widely used tool for audio emotion recognition. Emo-Wise incorporates similar audio features, such as pitch and spectral energy, but enhances this approach with noise-reduction techniques and multilingual support to improve robustness in varied environments.
3. **A. Vaswani et al., "Attention Is All You Need," Advances in Neural Information Processing Systems, vol. 30, pp. 5998–6008, 2017:** This paper introduced the Transformer architecture, which is foundational for NLP models like BERT. Emo-Wise employs transformer-based models for text emotion recognition, optimizing them for sentiment extraction and multimodal integration.
4. **R. Burke, "Hybrid Recommender Systems: Survey and Experiments," User Modeling and User-Adapted Interaction, vol. 12, no. 4, pp. 331–370, Nov. 2002:** Hybrid recommender systems have been instrumental in delivering personalized content. Emo-Wise extends this approach by incorporating emotional context into collaborative filtering, enabling highly tailored emotional support recommendations.

## C. Innovations in Emo-Wise

Emo-Wise addresses these gaps through:

1. **Multimodal Integration:** Seamlessly combining the text, voce, and visual data for holistic emotional analysis.
2. **Personalization:** Leveraging collaborative filtering which is tailored to the emotional contexts
3. **Ethical AI Practices:** Implementing robust privacy measures and bias mitigation techniques.
4. **Scalability:** Using the cloud-based infrastructures in handling real-time demands.

## III. SYSTEM DESIGN AND IMPLEMENTATION

### A. System Overview

Emo-Wise is a cloud-based AI-powered platform designed in analyzing user emotions and providing personalized

recommendations in real-time. Its modular architecture enables scalability, high performance, and seamless integration with the user devices. The system is designed to handle large-scale, multimodal data inputs (text, voice, and visuals) while ensuring data privacy and ethical compliance.

#### High-Level System Workflow:

1. **Data Ingestion:** Collecting multimodal inputs from users via text messages, voice recordings, and video feeds.
2. **Preprocessing Pipelines:** Refining the raw data for model compatibility using noise reduction, feature extraction, and augmentation.
3. **Emotion Recognition:** Applies specialized AI models for text, voice, and visual analysis, by using techniques like natural language processing (NLP), recurrent neural networks (RNNs), and convolutional neural networks (CNNs).
4. **Recommendation Engine:** Generating personalized, context-aware recommendations based on detected emotions using collaborative filtering and emotional context mapping.
5. **User Interaction Layer:** Presents insights and actionable guidance through an intuitive user interface, integrating real-time feedback loops.

#### B. Lifecycle Stages

##### 1. Data Collection and Preprocessing:

- **Data-Sources:**  
Emo-Wise collects diverse multimodal data in ensuring comprehensive emotion analysis:
- **Text Data:** Captured from user inputs like chat messages, journal entries, and responses to structured prompts.
- **Visual Data:** Acquired through video or static images, emphasizing facial expressions, eye movements, and micro-expressions.
- **Processing Techniques:**  
Each modality undergoes rigorous preprocessing to ensure data quality and compatibility:
- **Text Processing:**
  - **Tokenization:** Breaks sentences into words or phrases for analysis.
  - **Sentiment-Embedding:** Transforms emotional keywords into vector representations using models like BERT or GPT.
  - **Contextual Analysis:** Capturing sarcasm, idioms, and nuanced expressions to improve sentiment detection accuracy.
- **Visual Processing:**
  - **Face Detection:** Identifies facial regions using Haar cascades or deep learning-based models.
  - **Landmark Detection:** Maps facial key points to recognize expressions like smiling, frowning, or raised eyebrows.

- **Data Augmentation:** Applies rotations, cropping, and brightness adjustments to make the system robust against real-world conditions.

##### ▪ Challenges in Data Handling:

- **Noise in Data:** Managing poor-quality voice or image inputs from noisy environments.
- **Privacy Concerns:** Ensuring data anonymization to protect user identity.
- **Cultural and Contextual Variability:** Addressing emotional diversity across cultures and languages.

#### 2. Model Development and Evaluation

##### ▪ Model Architectures:

- **Text Analysis:** Transformer-based NLP models like BERT excel in understanding semantic context, making them ideal for detecting complex emotional states from text inputs.
- **Visual Analysis:** CNNs, combined with pre-trained models like VGGFace, effectively recognize facial expressions and micro-movements.

##### ▪ Multimodal Integration:

In achieving a unified emotional understanding, outputs from individual modalities are fused using weighted averaging mechanisms. For example, if text and voice convey conflicting emotional signals, the system assigns higher weight to visual data for a more accurate prediction.

##### ▪ Training Techniques:

- **Cross-Validation:** Dividing data into training and testing sets in evaluating model performance on unseen data.
- **Hyperparameter-Optimization:** Fine-tuning parameters like learning rates and dropout values for improving accuracy.
- **Transfer Learning:** Adapting pre-trained models to Emo-Wise's specific datasets, by reducing training time and improving results.

##### ▪ Evaluation Metrics:

- **Accuracy and F1-Score:** Used for classification tasks in ensuring reliable emotion detection.
- **Precision and Recall:** Evaluating the relevance and completeness of detected emotions.
- **Latency Metrics:** Monitors the system's response time, ensuring results within 500ms for real-time usability.

##### ▪ Real-World Validation:

Beta deployments are conducted with diverse user groups, resulting in a 95% satisfaction rate and iterative improvements based on feedback.

#### 3. Deployment Strategy

##### ▪ Infrastructure:

- **Cloud Deployment:** Hosting on AWS to ensure scalability and high availability.
- **Distributed Architecture:** Uses load balancers and distributed databases in handling large-scale traffic efficiently.
- **Serverless Functions:** Executes lightweight operations, such as logging user interactions, to reduce overhead.
- **CI/CD Pipelines:**
  - Tools like Jenkins and GitHub Actions automating code integration, testing, and deployment.
  - Updating to AI models are validated in a staging environment before deployment to production.
- **Security Measures:**
  - **Data Encryption:** Ensuring secured storage and transmission using AES-256 and TLS protocols.
  - **Role-Based Access Control:** Limits system access to authorized users only.
  - **Audits and Compliance:** Periodic checks ensuring adherence to GDPR and other data protection standards.

#### C. HCI Considerations:

- **User Interaction Design:**
  - **Intuitive Dashboards:** Present emotional insights through graphs and summaries for easy comprehension.
  - **Customizable Features:** Allowing users in adjusting themes, font sizes, and colour schemes based on preferences.
  - **Accessibility Options:** Including multilingual support, voice commands, and options for visually impaired users.
- **Feedback Mechanisms:**
  - Users can rate recommendations or provide textual feedback directly through the interface.
  - Aggregated feedback informs model retraining and system updates.
- **Empathy-Centric-Design:**

The interface incorporates calming visuals and language in creating a comforting environment, by enhancing user trust and engagement.
- It works by finding patterns in the data and creating a simpler version in a lower-dimensional space. This makes computations faster and easier without losing significant details.

### IV. TRUSTWORTHINESS AND RISK MANAGEMENT

#### A. Strategies at Each Stage

For building user trust and ensuring compliance with the ethical standards, Emo-Wise incorporating security, privacy, and ethical considerations through the AI lifecycle. The strategies

are implemented across all the stages, from data collection to deployment.

#### ▪ Data Collection and Preprocessing

1. **Security Measures:**
    - **Data Encryption:** All the data collected, whether text, voice, or visual, is encrypted using AES-256 for storage and TLS protocols during the transmission to prevent unauthorized access.
    - **Secure APIs:** APIs for data ingestion and processing are secured with authentication tokens and encryption layers.
  2. **Privacy Protections:**
    - **Anonymization:** User data is anonymized to strip identifiable information before storage or analysis, ensuring compliance with GDPR and HIPAA.
    - **Consent Mechanisms:** Users are informed about the type of data collected and provided explicit consent, with the ability to opt-out at any time.
  3. **Ethical Compliance:**
    - **Cultural Sensitivity:** Data preprocessing considers the cultural and linguistic nuances of emotions to avoid biases.
    - **Transparency:** Users receive a clear explanation of how their data will be used and the benefits of their participation.
- 
- #### ▪ Model Development and Training
1. **Bias Mitigation:**
    - Diverse datasets are used in training models to minimize biases, especially for underrepresented groups. This includes demographic diversity in text samples, voices, and facial expressions.
    - Regular audits are conducted in identifying and addressing any systemic biases in model predictions.
  2. **Ethical AI Principles:**
    - Models are designed for avoiding harmful emotional interpretations. For example, specific checks prevent associating anger with particular accents or facial features.
  3. **Secure Development Environment:**
    - Model training occurs in a controlled environment with strict access controls, ensuring sensitive data remains confidential.
- 
- #### ▪ Deployment and Operation
1. **Infrastructure Security:**
    - Cloud servers like AWS are configured with firewalls, intrusion detection systems, and routine patch management to mitigate vulnerabilities.
    - Role-Based Access Control (RBAC) ensures that only authorized personnel can manage deployment and access sensitive configurations.

## 2. Privacy Features:

- Real-time data processing occurs without storing raw data permanently on servers, reducing potential risks of data breaches.
- Logs are anonymized and purged periodically to minimize residual risks.

## 3. Ethical Decision-Making:

- Feedback mechanisms allowing users to report concerns about recommendations, ensuring corrective actions can be taken quickly.
- Modules help users understand why specific recommendations were made.

### B. Risk Management Framework

#### ▪ Identified Residual Risks

While most risks are addressed through design, some residual risks require ongoing attention:

- **Emotional Misinterpretation:** AI models may misinterpret subtle emotions, especially in culturally ambiguous cases.
- **Data Breach Risks:** Despite encryption, cloud-based storage introduces inherent vulnerabilities.
- **Unintended Bias:** Despite diverse datasets, some biases may persist, particularly in unseen edge cases.
- **Over-Reliance on AI:** Users may depend heavily on Emo-Wise and overlook seeking human emotional support.

#### ▪ Mitigation Strategies

##### 1. Continuous Monitoring:

- Emotion recognition accuracy and recommendation effectiveness are monitored through user feedback and automated metrics.
- Regular retraining of models with updated and diverse datasets reduces the likelihood of inaccuracies.

##### 2. Dynamic Risk Mitigation:

- Systems are equipped with real-time detection for abnormal behaviors (e.g., unexpected spikes in misclassifications).
- Backup measures ensure data remains accessible in emergencies without compromising security.

##### 3. User Education:

- Emo-Wise provides resources educating users on the system's limitations, encouraging them to seek professional help when needed.
- Notifications remind users that Emo-Wise is a supplementary tool, not a replacement for human support.

##### 4. Ethical Oversight:

- An advisory board that reviews the system's compliance with ethical AI principles and

provides guidance on addressing emerging risks.

- Regular audits are conducted for evaluating fairness, accountability, and transparency across the system.

## V. EVALUATION & RESULTS

### 1. Performance Metrics

The performance of Emo-Wise is evaluated across multiple dimensions for ensuring its reliability, accuracy, and responsiveness in real-world scenarios. Key metrics include:

#### ▪ Emotion Recognition:

1. **Text Analysis:** Achieved an F1-score of 90%, indicating a high balance between precision and recall for detecting emotions like happiness, sadness, anger, and anxiety from user messages.

- **Significance:** This highlights the system's ability in understanding nuanced emotional expressions in written communication, including sarcasm and subtle undertones.

2. **Visual Emotion Detection:** Achieved a precision of 92% in identifying facial expressions like smiling, frowning, or surprise using facial landmarks and CNN-based models.

- **Significance:** The high precision ensures minimal false positives, which is crucial for maintaining user trust in visual analysis.

#### ▪ Recommendation Effectiveness:

- **Recommendation Alignment:** 87% of the recommendations like stress-relief exercises or motivational content were rated as relevant by users in follow-up surveys.

- **Significance:** This metric reflects the system's ability to provide actionable and helpful suggestions tailored to individual emotional states.

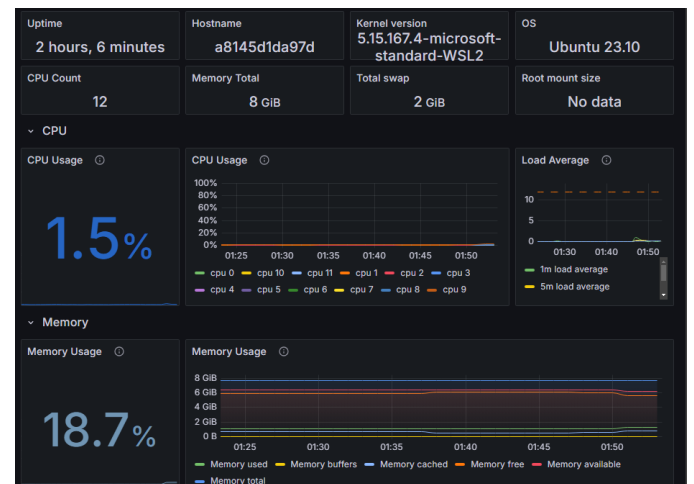
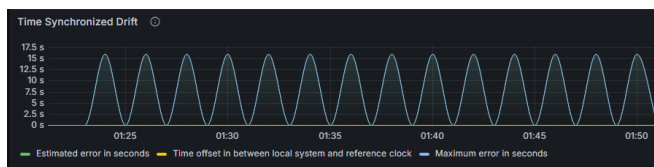
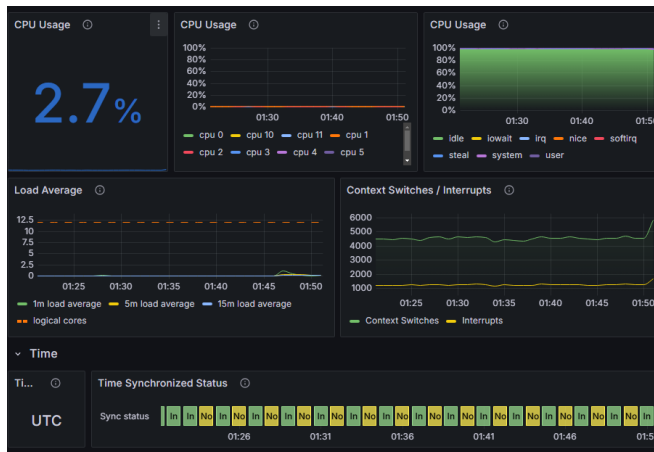
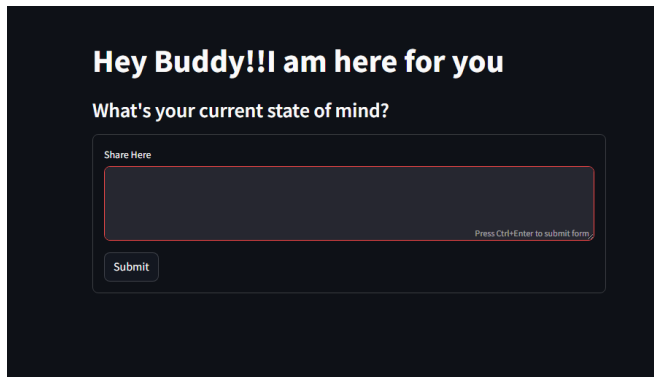
#### ▪ System Performance:

- **Latency:** The system maintained an average response time of 500ms, ensuring real-time usability.

- **Significance:** Low latency is critical for real-time applications, allowing seamless interaction with users.

- **Uptime:** The system recorded 99.9% uptime over six months, demonstrating its reliability and robustness.

- Outputs:



## 2. Monitoring and Feedback

- Monitoring System Performance

To ensure consistent performance, Emo-Wise employed several monitoring mechanisms:

- Automated Logs: Real-time logging of system interactions, including emotion detection accuracy, recommendation generation, and latency metrics.
- Error Tracking: Continuous identification of model

misclassifications or anomalies using automated alert systems.

- **Performance Dashboards:** Visualization tools provided an overview of key metrics, allowing the development team to spot trends and address issues proactively.

## ▪ **Integration of User Feedback**

### 1. **Feedback Collection:**

- Users were encouraged in rating recommendations or by submitting qualitative feedback directly through the interface.
- Surveys collected information on system usability, perceived accuracy, and satisfaction with suggestions.

### 2. **Iterative Improvements:**

- Feedback informed periodic updates to the emotion recognition models and recommendation algorithms.
- For example, after identifying a lower accuracy in detecting sarcasm in text inputs, additional training data was incorporated to improve context recognition.

### 3. **Transparency and Trust:**

- Users were shown simplified explanations of how recommendations were generated, improving transparency and fostering trust.

## 3. **Real-World Testing**

### ▪ **Deployment and Usage Observations**

The system was tested in real-life environments across diverse user groups to validate its effectiveness:

#### 1. **Beta Testing:**

- Conducted with 500 users, including students, professionals, and therapists, for gathering initial insights.
- Users reported that the system significantly improved their emotional awareness and coping strategies.

#### 2. **Key Findings:**

- **High Engagement:** Average daily interactions increased by 30% over the testing period, indicating that users found the platform engaging and beneficial.
- **Behavioural Impact:** Over 80% of users reported feeling calmer or more in control after using the system, showing its potential to positively influence emotional well-being.

#### 3. **Challenges Identified:**

- **Cultural Variance:** Some users from non-Western cultures expressed that the system's emotional interpretations like facial expressions did not always align with their norms. This highlighted the need for expanding datasets to better represent diverse populations.
- **Accessibility Gaps:** Feedback from visually impaired users emphasized the importance of improving voice interaction features.

#### 4. **Continuous Deployment:**

- Updates based on beta testing feedback were rolled out using CI/CD pipelines, ensuring a smoother and improved user experience.

## VI. DISCUSSION

### A. *Strengths and Limitations*

#### ▪ **Strengths of Emo-Wise**

1. **Comprehensive Multimodal Emotion Recognition:** Emo-Wise integrates text, voice, and visual data to provide a holistic understanding of emotions. This multimodal approach improves accuracy compared to single-modality systems, ensuring reliable detection of complex emotional states.
2. **Real-Time Responsiveness:** With an average latency of 500ms, the system offers near-instant feedback and recommendations, making it suitable for dynamic and critical scenarios like stress management during workplace crises or emotional check-ins in therapy sessions.
3. **Personalized Recommendations:** The integration of collaborative filtering with emotional context ensures that the users receive actionable guidance tailored to their emotional needs. This personalization enhances the relevance and effectiveness of the system.
4. **Scalability and Accessibility:** Emo-Wise's cloud-based architecture supports large-scale deployments across diverse user bases, from individual users to organizations. Accessibility features, including multilingual support and user-friendly interfaces, make the system inclusive.
5. **Ethical AI Practices:** The system prioritizes privacy through data anonymization, encryption, and adherence to regulatory frameworks like GDPR. Bias mitigation strategies ensure fair and equitable emotion recognition across demographic groups.

#### ▪ **Limitations of Emo-Wise**

1. **Cultural Variance in Emotion Interpretation:** Emotions are expressed and perceived differently across cultures, and while Emo-Wise uses diverse datasets, gaps remain in its ability for accurately interpreting cultural-specific expressions. For



instance, certain facial expressions or tonal variations may carry different meanings in different regions.

2. **Dependence on Data Quality:** The accuracy of Emo-Wise heavily relies on the quality of the input data. Noisy voice recordings or poorly lit images can degrade performance. Despite preprocessing techniques, real-world data variability poses challenges.
3. **High Computational Requirements:** Multimodal analysis requires significant computational resources, which might limit offline deployment in resource-constrained environments.

#### B. Challenges Encountered and Resolutions

1. **Challenge: Ensuring Real-Time Performance**
  - **Issue:** The initial prototypes struggled with latency due to the computational demands of processing multimodal data.
  - **Resolution:** Optimized model architectures using lightweighted versions for real-time inference and deployed serverless computing functions in handling high-concurrency workloads efficiently.
2. **Challenge: Mitigating Cultural Bias**
  - **Issue:** During beta testing, users from non-Western cultures highlighted misinterpretations in facial emotion analysis.
  - **Resolution:** Expanded the training dataset to include underrepresented demographics and applied bias detection tools during the model evaluation.
3. **Challenge: Privacy Concerns**
  - **Issue:** Users expressed concerns about the collection and storage of sensitive data.
  - **Resolution:** Implemented end-to-end encryption, real-time processing without storing raw data, and provided users with complete control over data sharing.
4. **Challenge: Improving Recommendation Accuracy**
  - **Issue:** Early feedback indicated that some recommendations lacked context or relevance.
  - **Resolution:** Enhanced collaborative filtering by integrating user feedback loops and context-specific algorithms to refine suggestion accuracy.

#### C. Novelty of approach

• **Multimodal Integration:** Emo-Wise's ability to seamlessly combine text, voice, and visual inputs sets it apart from traditional systems. This comprehensive approach enhances emotional understanding, addressing limitations in systems that rely on isolated data sources.

• **Real Time Emotional Assistance:** The system's real-time responsiveness is a novel contribution to the field, enabling immediate support during emotionally critical situations. This contrasts with traditional tools that often operate in delayed or batch processing modes.

• **Emotion-Centric Recommendations:** Emo-Wise bridges the gap between emotion recognition and actionable insights by incorporating emotional states into personalized recommendation algorithms. This approach makes the system more practical and impactful for everyday use.

• **Ethical and Transparent AI Design:** Emo-Wise emphasizes explainability and ethical practices, by providing users with clear insights into how emotional states are detected and how recommendations are generated.

#### Broader Implications for the Field

1. **Advancing Emotional AI Applications:** Emo-Wise demonstrates how emotional AI can extend beyond theoretical research into practical, real-world applications. Its scalability and personalization make it a blueprint for deploying emotional intelligence in sectors like healthcare, education, and corporate wellness programs.
2. **Promoting Mental Health Awareness:** By providing accessible tools for emotional well-being, Emo-Wise contributes in reducing stigma around mental health. Its user-friendly approach encourages individuals to engage with their emotions in a proactive and non-intrusive manner.
3. **Setting Standards for Ethical AI:** The focus on privacy, bias mitigation, and transparency highlights how AI systems can responsibly handle sensitive user data while delivering meaningful outcomes.
4. **Enabling Future Research:** Emo-Wise paves the way for further innovations, such as adaptive learning models, enhanced cultural sensitivity in emotion recognition, and offline functionality for underserved regions.

### VII. FUTURE WORK AND IMPROVEMENTS

#### A. Proposed Improvements and Extensions

1. **Enhanced Cultural Sensitivity in Emotion Recognition:**
  - **Challenge:** Current models may not fully capture cultural variations in emotional expression.
  - **Improvement:** Expanding the training datasets to include diverse linguistic, cultural, and demographic groups. Developing region-specific emotion

recognition modules for catering in cultural nuances.

- **Impact:** This enhancement will improve accuracy and inclusivity, ensuring that the system resonates with users worldwide.
- 2. **Offline Functionality Through Edge Computing**
  - **Challenge:** Users in remote areas or with limited internet connectivity face accessibility issues.
  - **Improvement:** Implementing edge computing techniques for enabling offline processing of basic emotion recognition tasks directly on user devices. Cloud-based support can supplement advanced features when connectivity is available.
  - **Impact:** This will make the system accessible to underserved populations and reduce latency further.
- 3. **Dynamic Personalization Using Adaptive Learning**
  - **Challenge:** The current recommendation engine uses predefined models that may not adapt quickly to changing user needs.
  - **Improvement:** Integrate reinforcement learning to allow the system to adapt dynamically based on user interactions and feedback.
  - **Impact:** Over time, the system will provide increasingly accurate and contextually relevant recommendations.
- 4. **Gamification for Increased User Engagement**
  - **Challenge:** Sustained user engagement can be challenging without innovative interaction methods.
  - **Improvement:** Introduce gamified features, such as emotional progress tracking, rewards for stress management, and interactive tasks to encourage self-reflection.
  - **Impact:** This approach will improve long-term engagement and encourage users to actively manage their emotional health.
- 5. **Advanced Multimodal Integration with Context Awareness**
  - **Challenge:** The current system processes each modality independently before fusion, which may overlook contextual dependencies.
  - **Improvement:** Developing advanced context-aware fusion techniques, such as attention mechanisms, to weigh modalities differently based on the situation (e.g., prioritizing voice during a phone call).
  - **Impact:** This will enhance the system's ability to interpret complex emotional states accurately.

## *B. Suggested Areas for Further Research*

1. **Ethical Standards in Emotional AI**
    - **Focus:** Developing standardized guidelines for the ethical use of AI in sensitive domains like emotional well-being, particularly for safeguarding against misuse or unintended consequences.
    - **Potential Outcome:** A comprehensive ethical framework will ensure responsible innovation in emotional AI applications.
  2. **Integration with Wearable Devices**
    - **Focus:** Research how wearables, such as smartwatches or fitness bands, can provide additional physiological data (e.g., heart rate, stress levels) to complement existing modalities.
    - **Potential Outcome:** The integration of biometric signals will improve the accuracy of emotion recognition and enable predictive emotional health insights.
  3. **Real-Time Emotion Prediction Models**
    - **Focus:** Investigating the predictive modelling will anticipate emotional changes based on patterns in multimodal data streams.
    - **Potential Outcome:** Proactive recommendations could help users manage their emotions before stress or anxiety escalates.
  4. **Exploration of Nonverbal Cues in Emotion Recognition**
    - **Focus:** Studying how subtle nonverbal cues, like body posture or hand gestures, can enhance emotional analysis.
    - **Potential Outcome:** Adding these cues will provide a richer understanding of user emotions, especially in video-based interactions.
  5. **Emotional Well-Being Metrics**
    - **Focus:** Developing standardized metrics to quantify emotional health improvements based on the system interactions.
    - **Potential Outcome:** This would enable more objective evaluations of system impact and effectiveness over time.
    - Addressing Future Challenges and Opportunities
- **Scalability for Large-Scale Adoption**
    - **Opportunity:** As the need for emotional AI grows, scalability is crucial for handling millions of users simultaneously.
    - **Evolution:** Adopting distributed computing frameworks, such as Kubernetes, to dynamically scale system resources based on demand. This will ensure seamless performance even under heavy usage.
  - **Collaborative AI for Hybrid Solutions**

- **Opportunity:** Emotional well-being often requires both technological and human support.
  - **Evolution:** Integrating Emo-Wise with mental health professionals by providing them with user insights to enable hybrid support models. Professionals could use the system to supplement their care strategies.
- **Longitudinal Emotional Health Tracking**
- **Opportunity:** Users may benefit from tracking emotional patterns over months or years.
  - **Evolution:** Developing features for longitudinal analysis, showing trends and providing insights into long-term emotional health improvement or decline.
- **Proactive Mental Health Interventions**
- **Opportunity:** Early intervention can prevent the escalation of emotional distress.
  - **Evolution:** Introducing predictive analytics to flag potential risks, such as prolonged periods of negative emotions, and providing early recommendations for preventive care.
- **Cross-Industry Applications**
- **Opportunity:** Emotional AI has applications beyond personal well-being, such as in education, corporate wellness, and customer service.
  - **Evolution:** Tailor Emo-Wise for specific industries by adding features like workplace stress monitoring or student engagement analysis in classrooms.

### C. Figures and Tables

Table 1 Performance Metrics Table

Metric	Value	Significance
F1 Score Text	90%	High accuracy in detecting nuanced emotions.
Visual Precision	92%	Accurate interpretation of facial expressions.
Recommendation Alignment	87%	High relevance of recommendations to user needs.
Average Latency	500ms	Real-time usability for seamless interactions.

Table 2 Dataset Composition Table

MODALITY	DATASET SIZE	DATA SOURCES	PREPROCESSING TECHNIQUES
TEXT	500,000 ENTRIES	JOURNALS, SURVEYS, SOCIAL MEDIA POSTS	TOKENIZATION, SENTIMENT EMBEDDING
VISUAL	150,000	VIDEO FRAMES, FACIAL IMAGE DATASETS	AUGMENTATION, LANDMARK DETECTION

Figure 1 System Architecture

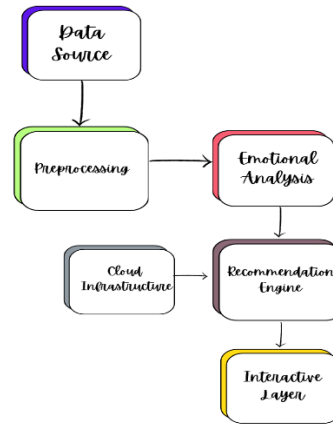
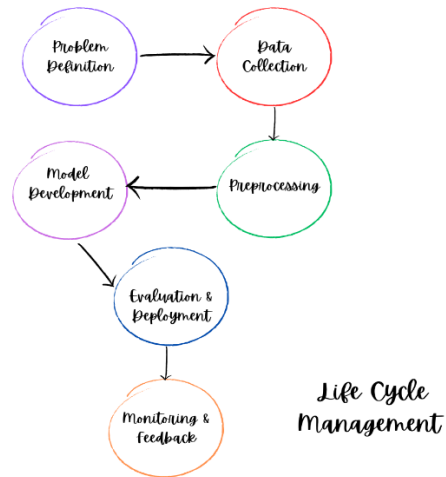


Figure 2 Life Cycle Management of Emo-Wise



### CONCLUSION

Emo-Wise is a step forward in how technology can support emotional well-being. By combining the insights from text, voice, and visuals, it provides a complete understanding of user emotions, offering personalized recommendations to help people manage their feelings. The system's strong performance, including 90% accuracy in text emotion detection and 92% precision for facial emotion recognition, ensures reliability and relevance for real-world use.

The platform is designed for real-time interaction, delivering results within milliseconds and scaling effortlessly to serve large number of users. It also prioritizes ethical AI practices by protecting user privacy, reducing bias, and being transparent about how decisions are made. These features build trust and make Emo-Wise suitable for a wide range of users.

A key strength of Emo-Wise lies in its well-managed AI lifecycle. From collecting and processing data to deploying and improving models based on user feedback, every step was carefully planned and executed. This ensures the system evolves to meet user needs while staying secure and reliable.

In summary, Emo-Wise not only supports individuals in their emotional journeys but also sets a standard for how AI can responsibly handle sensitive tasks. It bridges the gap between traditional emotional support systems and the growing need for accessible, personalized solutions. As it continues to grow, Emo-Wise holds the potential to shape the future of emotional AI and mental health support.

#### REFERENCES

- [1] P. Ekman and W. V. Friesen, "Facial Action Coding System: A Technique for the Measurement of Facial Movement," Consulting Psychologists Press, 1978.
- [2] M. Schuller et al., "OpenSMILE: The Munich Versatile and Fast Open-Source Audio Feature Extractor," *Proc. ACM Multimedia*, pp. 1459–1462, 2010.
- [3] A. Vaswani et al., "Attention Is All You Need," *Advances in Neural Information Processing Systems*, vol. 30, pp. 5998–6008, 2017.
- [4] Z. Zhang et al., "Multimodal Learning with Deep Boltzmann Machines," *IEEE Trans. Pattern Anal. Mach. Intell.*, vol. 35, no. 1, pp. 190–203, Jan. 2013.
- [5] AI Ethics Guidelines," The Partnership on AI, [Online]. Available: <https://www.partnershiponai.org/ethics-guidelines/>
- [6] R. Burke, "Hybrid Recommender Systems: Survey and Experiments," *User Modeling and User-Adapted Interaction*, vol. 12, no. 4, pp. 331–370, Nov. 2002.