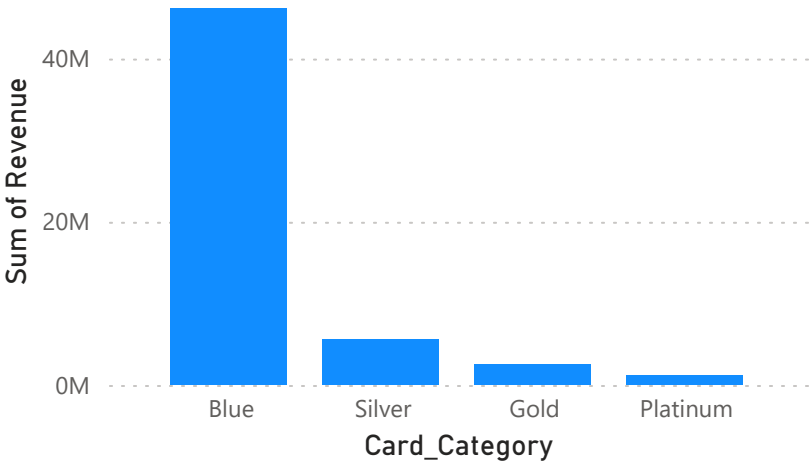
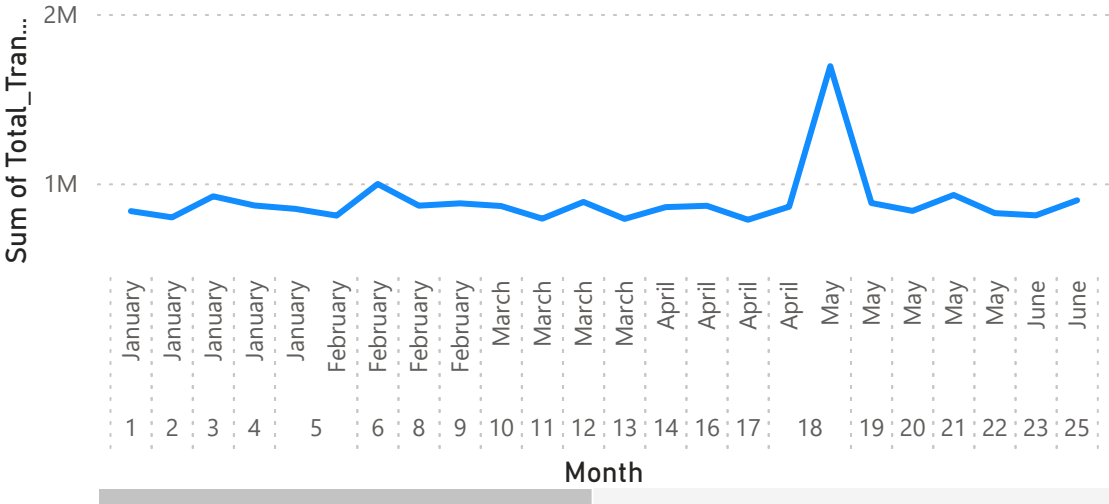


Sum of Revenue by Card_Category



week_num2	Previous_week_Reveneue	Current_week_Reveneue	WOW_reveue
18	978441	3173306	2.2
31	1040273	2235740	1.1
36	1116901	2209849	1.0
41		2123952	
48	1047120	2108686	1.0

Sum of Total_Trans_Amt by week_num2 and Month



Delinquent_Acc	Blue-collar	Businessman	Govt	Retirees	Selfemployed	White-collar	Total
0	14.76%	17.81%	13.97%	9.15%	23.82%	14.41%	93.93%
1	0.86%	1.00%	1.12%	0.60%	1.65%	0.84%	6.07%
Total	15.62%	18.81%	15.09%	9.75%	25.47%	15.26%	100.00%

Activation_30_Days	%GT Count of Activation_30_Days
0	42.53%
1	57.47%
Total	100.00%

Credit Card Transaction Report

Revenue Total Interest Amount Count

55M 7.84M 45M 656K

Card_Category	Sum of Revenue	Sum of Total_Trans_Amt	Sum of Interest_Earned
Blue	46139398	36957875	64,95,887.74
Silver	5586332	4586746	8,12,081.28
Gold	2454072	2024078	3,73,784.16
Platinum	1135608	953314	1,61,629.05
Total	55315410	44522013	78,43,382.23

Average of Client_Num by Qtr



Week_Start_Date

All

Average of Client_Num by Gender



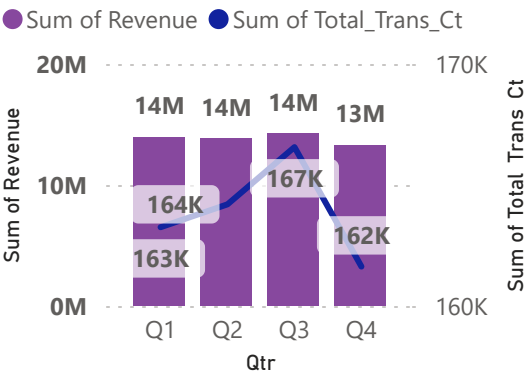
Average of Client_Num by Card_Category



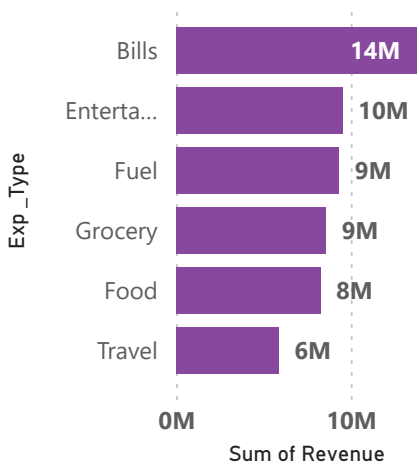
Average of Client_Num by IncomrGroup



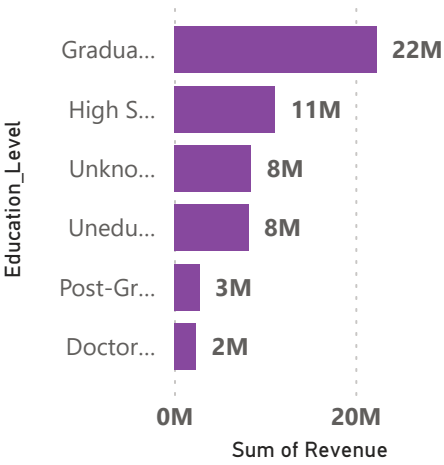
QTR Revenue and total trans count



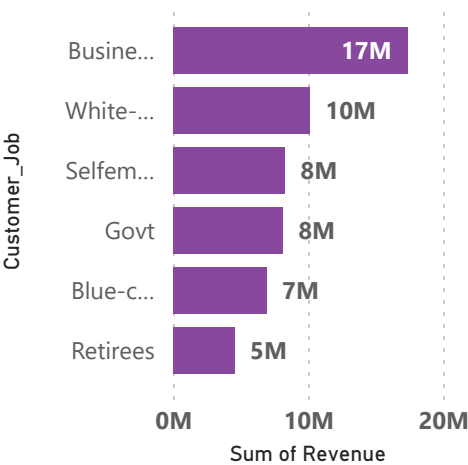
Revenue by Expenditure type



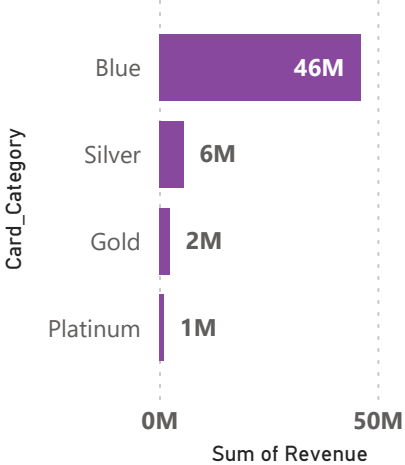
Revenue by Education Level



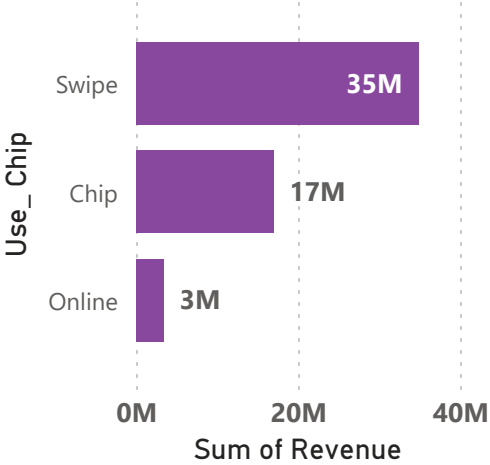
Revenue by Customer Job



Revenue by Card Category



Revenue by Use Chip



Credit Card Customer Report

Revenue

55M

Total Interest

7.84M

Income

576M

CSS

3.19

Customer_Job	Sum of Revenue	Sum of Interest_Earned	Sum of Income
Blue-collar	6904279	9,52,800.57	72262158
Businessman	17387832	25,39,390.31	186959919
Govt	8111701	11,60,016.37	88773989
Retirees	4535184	6,30,359.24	48675030
Selfemployeed	8261758	11,19,741.81	75313288
White-collar	10114656	14,41,073.93	103930055
Total	55315410	78,43,382.23	575914439

Average of Client_Num by Qtr



Week_Start_Date

All

Average of Client_Num by Gender



Average of Client_Num by Gender



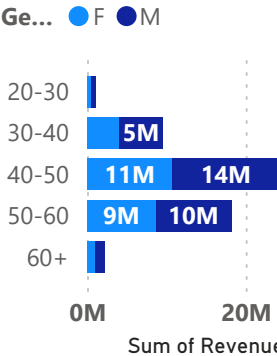
Average of Client_Num by Card_Category



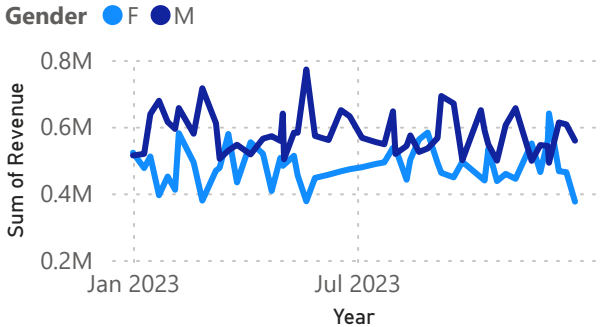
Average of Client_Num by IncomrGroup



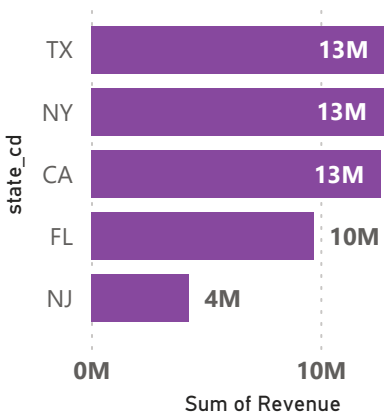
Revenue by AgeGroup



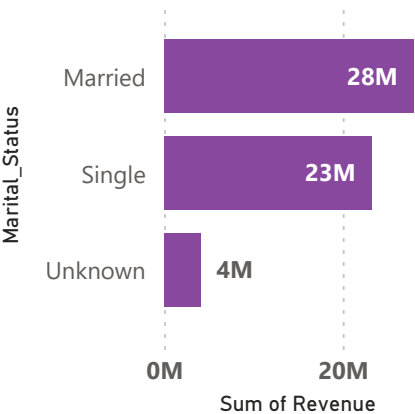
Revenue by week



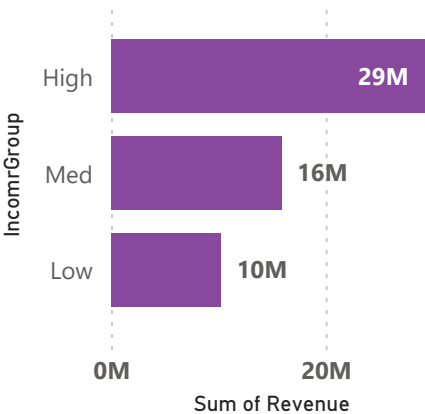
Revenue by State



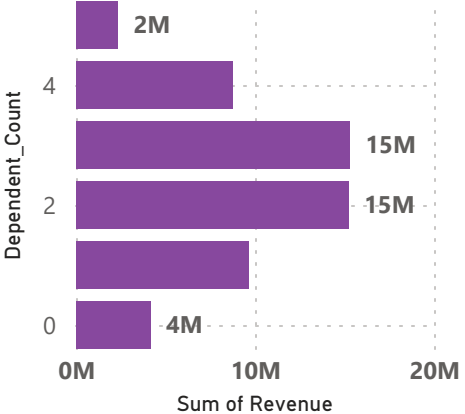
Revenue by Merital



Revenue by Income Group



Revenue by Dependent_count



Revenue by Education Level

